

2016 product data











THE Unilock® DIFFERENCE

WHEN HELD, TOUCHED AND VIEWED SIDE BY SIDE, UNILOCK PRODUCTS LOOK AND FEEL DIFFERENT, AND SET THE STANDARD FOR QUALITY.



For over 40 years we've been committed to investing in the future of landscape design. Today, we continue to lead the industry with the best selection of quality products and support. We've made this commitment because at Unilock, we believe that the outside of your home should be as beautiful, functional and welcoming as the inside of your home. So, it's no surprise more families are choosing to work with architects, designers and craftsmen who recommend our products.

If you're planning to landscape your home, we're confident that you'll be inspired by all that Unilock has to offer.



ENDURACOLOR

EnduraColor products deliver durability through a perfect union: long-lasting color united with permanent strength.

The top portion of each stone is engineered with concentrated color and special wear-resistant materials. This is permanently united with the stone's base - a sturdier, coarser foundation designed for remarkable strength.



EnduraColor™ Plus Architectural Finishes promise long-lasting beauty through a proprietary blend of exclusive and superior ingredients.

WHAT IS THE 'PLUS' IN ENDURACOLOR PLUS?

A complex blend of granite and quartz, some of nature's highest performing minerals, are combined to create ultra-realistic surface textures and unique style options that are exceptionally durable.

A NEW STANDARD FOR EVERLASTING BEAUTY.

This symbol indicates that the product facilitates the flow of water from the surface into the joints and into the ground below. Unilock's exclusive line of permeable pavement products are recognized and awarded with internationally accepted Leadership in Energy and Environmental Design (LEED) credits required by the Green Building Rating System™ to certify green building construction.

LOOK FOR THESE ADDITIONAL TECHNOLOGIES IN ENDURACOLOR PLUS ARCHITECTURAL FINISHES:

Reala™ Surface Technology

Ultra-realistic textures cast from natural stone, brick and historic cobblestones.

ColorFusion™ Technology

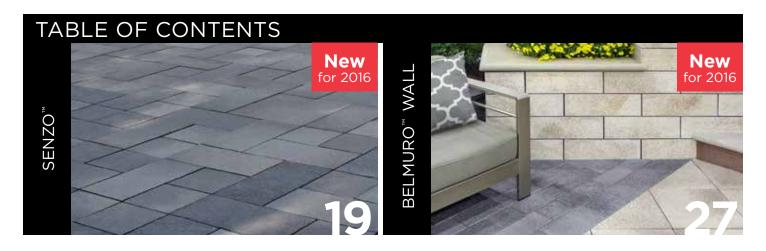
A proprietary technology that disperses color randomly for a natural, granite-like appearance.

EasyClean™ Stain Resistance

An integral surface protection that allows for easier cleanup of spills when they happen, and before a stain can develop.

Ultima™ Concrete Technology

For heavy traffic loads, this proprietary manufacturing process creates pavers and walls with up to four times the strength of poured concrete.



Ada Paver" 27 Belmuro" Wall NEW Anchorlock' 28 Brussels Dimensional Stone' Artline" 29 Brussels Fullnose" Avante Ashlar" 29 G" x 12" Fullnose NEW Beacon Hill Flagstone" 30 DuraHold' Bristol Valley" 31 Estate Wall' Brussels Block' 32 Ledgestone" Pillar Cap, Coping, Fullnose & Steps Brussels Premier" 33 Lineo" Dimensional Stone Copthorne' 34 Olde Quarry' Copthorne' 35 Pisa2' Courtstone' 36 Rivercrest' Wall Eco-Unie" 38 SienaStone' Beco-Unie" 39 Fire Pit Kits - Sunset and Rivercrest' Leo-Promenade" Leo-Promenade" Leo-Promenade" Leo-Promenade" Leo-Promenade 40 Laying Patterns Colde Greenwich Cobble' 43 Elements By Harmony' Coptiloc' 46 Cleaners, Sealers & Accessories Coptiloc' 46 Cleaners, Sealers & Accessories Richcliff' 52 Calculations Richcliff' 52 Calculations Richcliff' 52 Calculations Richcliff' 52 Sealer Best Practices Richcliff' 52 Sealer Best Practices Richcliff' 54 Freight Rates Rivenstone" 54 Terms & Conditions Rivenstone" 54 Terms & Conditions Series 3000' 55 Important Notes Color Blends Thornbury" 57 Product Directory Color Color Blends Thornbury" 57 Product Directory	PAGE	PAVERS	PAGE	VERTICAL ELEMENTS
Anchorlock' 28 Brussels Dimensional Stone' Artline" 29 Brussels Fullnose" Avante Ashlar" 29 6" x 12" Fullnose NEW Beacon Hill Flagstone" 30 DuraHold' Brussels Block' 31 Estate Wall' Brussels Block' 32 Ledgestone" Pillar Cap, Coping, Fullnose & Steps Brussels Premier" 33 Lineo" Dimensional Stone Camelot" 34 Olde Quarry' Copthorne' 35 Pisa2' Courtstone' 36 Rivercrest' Wall Eco-Line" 38 SienaStone' Eco-Line" 38 SienaStone' Eco-Priora" 39 Fire Pit Kits - Sunset and Rivercrest' Holland Premier" Holland Premier" Holland Premier" Holland Stone 40 Laying Patterns Dottioc' 46 Cleaners, Sealers & Accessories Forcelain 51 Accessory Quick Reference Guide Promenade Paver" 52 Calculations Richcliff' XL NEW 53 Easy-Pro" & Polysand Best Practices Rivenstone" NEW Stonehonge" 54 Terms & Conditions Preight Rates Important Notes Important	2	Ada Paver™	27	Belmuro™ Wall NEW
Artline" 29 Brussels Fullnose" Avante Ashlar" 29 6" x 12" Fullnose NEW Beacon Hill Flagstone" 30 DuraHold' Brussels Block' 32 Ledgestone" Pillar Cap, Coping, Fullnose & Steps Brussels Premier" 33 Lineo" Dimensional Stone Camelot" 34 Olde Quarry' Camelot" 35 Pisa2' Courtstone' 36 Rivercrest' Wall Eco-Line" 38 SienaStone Eco-Optiloc" 39 Fire Pit Kits - Sunset and Rivercrest' Ledgestone Rivercrest' Wall Eco-Priora" 39 Fire Pit Kits - Sunset and Rivercrest' Ledgestone Rivercrest' Wall Campo' ACCESSORIES & INSTALLATION Laying Patterns Clade Greenwich Cobble' 43 Elements By Harmony' Clade Greenwich Cobble' 46 Cleaners, Sealers & Accessories Clade Greenwich Cobble' 52 Sealer Best Practices Richcliff' XL NEW 53 Easy-Pro" & Polysand Best Practices Riverstone" 54 Freight Rates Color Blends Freight Rates Stonehenge' 56 Color Blends Thornbury" 57 Product Directory	2	Anchorlock*		
4 Avante Ashlar" 29 6" x 12" Fullnose NEW 4 Beacon Hill Flagstone" 30 DuraHold' 5 Bristol Valley" 31 Estate Wall' 6 Brussels Block' 32 Ledgestone" Pillar Cap, Coping, Fullnose & Steps 6 Brussels Premier" 33 Lineo" Dimensional Stone 7 Camelot" 34 Olde Quarry' 7 Copthorne' 35 Pisa2' 8 Courtstone' 36 Rivercrest' Wall 9 Eco-Line" 38 SienaStone' 9 Eco-Optiloc" 39 Fire Pit Kits - Sunset and Rivercrest' 10 Eco-Promenade" 11 Eco-Promenade" 12 Holland Premier" 12 Holland Stone 40 Laying Patterns 13 Il Campo' 40 Laying Patterns 15 Olde Greenwich Cobble' 43 Elements By Harmony' 15 Optiloc' 46 Cleaners, Sealers & Accessories 16 Porcelain 51 Accessory Quick Reference Guide 17 Promenade Paver" 52 Calculations 18 Richcliff' S2 Sealer Best Practices 18 Richcliff XL NEW 53 Easy-Pro" & Polysand Best Practices 19 Senzo" NEW 54 Freight Rates 20 Series 3000' 55 Important Notes 21 Stonehenge' 56 Color Blends 21 Thornbury" 57 Product Directory	3	Artline™		
4Beacon Hill Flagstone"30DuraHold"5Bristol Valley"31Estate Wall"6Brussels Block'32Ledgestone" Pillar Cap, Coping, Fullnose & Steps6Brussels Premier"33Lineo" Dimensional Stone7Camelot"34Olde Quarry'7Copthorne'35Pisa2'8Courtstone'36Rivercrest' Wall9Eco-Line"38SienaStone'9Eco-Optiloc"39Fire Pit Kits - Sunset and Rivercrest'10Eco-Promenade"Fire Pit Kits - Sunset and Rivercrest'12Holland Premier"PAGEACCESSORIES & INSTALLATION13Il Campo'PAGEACCESSORIES & INSTALLATION14Natural Stone40Laying Patterns15Olde Greenwich Cobble'43Elements By Harmony'15Optiloc'46Cleaners, Sealers & Accessories16Porcelain51Accessory Quick Reference Guide17Promenade Paver"52Calculations17Richcliff' XLNEW53Easy-Pro' & Polysand Best Practices18Rivenstone"54Terms & Conditions19Senzo" NEW54Freight Rates20Series 3000'55Important Notes21Stonehenge'56Color Blends21Thornbury"57Product Directory	4	Avante Ashlar™		
5Bristol Valley"31Estate Wall'6Brussels Block'32Ledgestone" Pillar Cap, Coping, Fullnose & Steps6Brussels Premier"33Lineo" Dimensional Stone7Camelot"34Olde Quarry'7Copthorne'35Pisa2'8Courtstone'36Rivercrest' Wall9Eco-Line"38SienaStone'9Eco-Optiloc"39Fire Pit Kits - Sunset and Rivercrest'10Eco-Promenade"Fire Pit Kits - Sunset and Rivercrest'12Holland Premier"ACCESSORIES & INSTALLATION13Il Campo'ACCESSORIES & INSTALLATION14Natural Stone40Laying Patterns15Olde Greenwich Cobble'43Elements By Harmony'15Optiloc'46Cleaners, Sealers & Accessories16Porcelain51Accessory Quick Reference Guide17Promenade Paver"52Calculations17Richcliff' XLNEW53Easy-Pro" & Polysand Best Practices18Rivenstone"54Terms & Conditions19Senzo"NEW54Freight Rates20Series 3000'55Important Notes21Stonehenge"56Color Blends21Thornbury"57Product Directory	4	Beacon Hill Flagstone™		
6Brussels Block'32Ledgestone" Pillar Cap, Coping, Fullnose & Steps6Brussels Premier"33Lineo" Dimensional Stone7Camelot"34Olde Quarry'7Copthorne'35Pisa2'8Courtstone'36Rivercrest' Wall9Eco-Line"38SienaStone'9Eco-Optiloc"39Fire Pit Kits - Sunset and Rivercrest'10Eco-Priora"Fire Pit Kits - Sunset and Rivercrest'11Eco-Promenade"ACCESSORIES & INSTALLATION12Holland Premier"PAGEACCESSORIES & INSTALLATION13Il Campo'40Laying Patterns14Natural Stone40Laying Patterns15Olde Greenwich Cobble'43Elements By Harmony'15Optiloc'46Cleaners, Sealers & Accessories16Porcelain51Accessory Quick Reference Guide17Promenade Paver"52Calculations17Richcliff'52Sealer Best Practices18Richcliff' XLNEW53Easy-Pro" & Polysand Best Practices18Rivenstone"54Terms & Conditions19Senzo" NEW54Freight Rates20Series 3000"55Important Notes21Stonehenge"56Color Blends21Thornbury"57Product Directory	5	Bristol Valley™		
6 Brussels Premier** Camelot** Camelot** Copthorne* 34 Olde Quarry* Copthorne* 35 Pisa2* 8 Courtstone* 36 Rivercrest* Wall 9 Eco-Line** 38 SienaStone* 9 Eco-Optiloc** 39 Fire Pit Kits - Sunset and Rivercrest* 10 Eco-Priora** 11 Eco-Promenade* 12 Holland Premier* 12 Holland Stone* 13 Il Campo* 14 Natural Stone 15 Olde Greenwich Cobble* 16 Porcelain 17 Promenade Paver** 18 Richcliff* 19 Richcliff* 10 Rispon* 11 Richcliff* 11 Eco-Promenade* 12 Hollandstone** 13 Il Campo* 14 Natural Stone 15 Optiloc* 16 Porcelain 17 Promenade Paver** 18 Richcliff* XL NEW 19 Saler & Sealer Best Practices 18 Richcliff XL NEW 19 Senzo** 19 Senzo** 10 NEW 10 New 11 New 11 New 12 New 13 Elements By Harmony* 14 Accessory Quick Reference Guide 15 Calculations 16 Porcelain 17 Promenade Paver** 18 Richcliff XL NEW 19 Saler Best Practices 19 Senzo** 10 NEW 10 Saler Rates 10 Series 3000* 11 Thornbury** 12 Stonehenge* 13 Stonehenge* 14 Freight Rates 15 Color Blends 17 Product Directory	6	Brussels Block*		
7 Copthorne' 35 Pisa2' 8 Courtstone' 36 Rivercrest' Wall 9 Eco-Line" 38 SienaStone' 9 Eco-Optiloc" 39 Fire Pit Kits - Sunset and Rivercrest' 10 Eco-Promenade" 11 Eco-Promenade" 12 Holland Premier" 12 Holland Stone PAGE ACCESSORIES & INSTALLATION 13 Il Campo' 14 Natural Stone 40 Laying Patterns 15 Olde Greenwich Cobble' 43 Elements By Harmony' 16 Porcelain 51 Accessory Quick Reference Guide 17 Promenade Paver" 52 Calculations 18 Richcliff' XL NEW 53 Easy-Pro" & Polysand Best Practices 18 Rivenstone" 54 Terms & Conditions 19 Senzo" NEW 54 Freight Rates 20 Series 3000' 55 Important Notes 21 Stonehenge" 56 Color Blends 21 Thornbury" 57 Product Directory	6	Brussels Premier™	33	
8 Courtstone* 36 Rivercrest* Wall 9 Eco-Line** 38 SienaStone* 9 Eco-Optiloc** 39 Fire Pit Kits - Sunset and Rivercrest* 10 Eco-Priora** 11 Eco-Promenade** 12 Holland Premier** 13 Il Campo* 14 Natural Stone 40 Laying Patterns 15 Olde Greenwich Cobble* 43 Elements By Harmony* 16 Porcelain 51 Accessory Quick Reference Guide 17 Promenade Paver** 18 Richcliff* XL NEW 53 Easy-Pro** & Polysand Best Practices 18 Rivenstone** 19 Senzo** NEW 54 Freight Rates 20 Series 3000* 21 Stonehenge* 21 Thornbury** 28 Fire Pit Kits - Sunset and Rivercrest* 38 Rivercrest* Wall 38 SienaStone* 39 Fire Pit Kits - Sunset and Rivercrest* 39 Accessories 40 Accessories 40 Laying Patterns 40 Laying Patterns 40 Laying Patterns 41 Accessory Quick Reference Guide 42 Cleaners, Sealers & Accessories 43 Elements By Harmony* 46 Cleaners, Sealers & Accessories 47 Accessory Quick Reference Guide 48 Accessory Quick Reference Guide 49 Sealer Best Practices 40 Terms & Conditions 41 Terms & Conditions 41 Terms & Conditions 41 Terms & Conditions 41 Terms & Conditions 42 Terms & Conditions 43 Elements By Harmony* 44 Cleaners, Sealers & Accessories 45 Terms & Conditions 46 Cleaners, Sealers & Accessories 47 Accessory Quick Reference Guide 48 Terms & Conditions 49 Terms & Conditions 40 Terms & Conditions 41 Terms & Conditions 41 Terms & Conditions 41 Terms & Conditions 41 Terms & Conditions 42 Terms & Conditions 43 Terms & Conditions 44 Terms & Conditions 45 Terms & Conditions 46 Cleaners, Sealers & Accessories 47 Terms & Conditions 48 Terms & Conditions 49 Terms & Conditions 40 Term	7	Camelot™	34	Olde Quarry
9 Eco-Line 38 SienaStone 9 Eco-Optiloc 38 SienaStone 39 Fire Pit Kits - Sunset and Rivercrest 10 Eco-Priora 39 Fire Pit Kits - Sunset and Rivercrest 11 Eco-Promenade 12 Holland Premier 12 Holland Stone 40 Laying Patterns 15 Olde Greenwich Cobble 43 Elements By Harmony 15 Optiloc 46 Cleaners, Sealers & Accessories 16 Porcelain 51 Accessory Quick Reference Guide 17 Promenade Paver 52 Calculations 17 Richcliff 52 Sealer Best Practices 18 Rivenstone 54 Terms & Conditions 19 Senzo NEW 54 Freight Rates 20 Series 3000 55 Important Notes 21 Stonehenge 56 Color Blends 21 Thornbury 57 Product Directory	7	Copthorne*	35	Pisa2*
Seco-Optiloc" Eco-Priora" Holland Premier" Hollandstone" Natural Stone Optiloc* Optiloc* Page Holland Poremier Lawron Selevation Selev	8	Courtstone*	36	Rivercrest* Wall
10 Eco-Priora" 11 Eco-Promenade" 12 Holland Premier" 12 Hollandstone" 13 Il Campo* 14 Natural Stone 15 Olde Greenwich Cobble* 16 Porcelain 17 Promenade Paver" 18 Richcliff* XL NEW 19 Senzo" NEW 20 Series 3000* 21 Stonehenge* 21 Thornbury" 20 Holland Premier" 21 Holland Premier" 22 Holland Premier" 24 ACCESSORIES & INSTALLATION 25 ACCESSORIES & INSTALLATION 26 ACCESSORIES & INSTALLATION 26 ACCESSORIES & INSTALLATION 27 ACCESSORIES & INSTALLATION 28 INSTALLATION 29 ACCESSORIES & INSTALLATION 29 ACCESSORIES & INSTALLATION 29 ACCESSORIES & INSTALLATION 20 Laying Patterns 20 Cleaners, Sealers & Accessories 20 Cleaners, Sealers & Accessories 20 Calculations 21 Stonehenge* 22 Series 3000* 23 Important Notes 24 Freight Rates 25 Color Blends 26 Color Blends 27 Product Directory	9	Eco-Line™	38	SienaStone*
Holland Premier" Hollandstone H	9	Eco-Optiloc™	39	Fire Pit Kits - Sunset and Rivercrest®
Holland Premier** Hollandstone** Hollandstone** Il Campo* Natural Stone Optiloc* Optiloc* Promenade Paver** Richcliff* Richcliff* Rivenstone** Rivenstone** Senzo** NeW Series 3000* Stonehenge* Thornbury** PAGE ACCESSORIES & INSTALLATION	10	Eco-Priora [™]		
12 Hollandstone™ 13 Il Campo* 14 Natural Stone 15 Olde Greenwich Cobble* 16 Porcelain 17 Promenade Paver™ 18 Richcliff* XL NEW 19 Richcliff* XL NEW 19 Senzo™ NEW 20 Series 3000° 21 Stonehenge* 21 Thornbury™ 20 Auguing Patterns 40 Laying Patterns 40 Laying Patterns 40 Laying Patterns 41 Laying Patterns 42 Laying Patterns 43 Elements By Harmony* 46 Cleaners, Sealers & Accessories 46 Cleaners, Sealers & Accessories 47 Calculations 48 Calculations 49 Laying Patterns 40 Laying Patterns 43 Elements By Harmony* 46 Cleaners, Sealers & Accessories 46 Cleaners, Sealers & Accessories 47 Accessory Quick Reference Guide 40 Cleaners, Sealers & Accessories 46 Cleaners, Sealers & Accessories 46 Cleaners, Sealers & Accessories 47 Accessory Quick Reference Guide 40 Laying Patterns 43 Elements By Harmony* 46 Cleaners, Sealers & Accessories 46 Cleaners, Sealers & Accessories 46 Cleaners, Sealers & Accessories 47 Accessory Quick Reference Guide 47 Freight Reference Guide 48 Freight Reference Guide 49 Cleaners, Sealers & Accessories 40 Cleaners, Sealers & Accessories 41 Accessory Quick Reference Guide 40 Cleaners, Sealers & Accessories 40 Cleaners, Sealers & Accessories 41 Accessory Quick Reference Guide 41 Terms & Color Blends 41 Freight Rates 41 Freight Rates 42 Freight Rates 42 Freight Rates 43 Elements By Harmony* 44 Freight Rates 45 Freight Rates 46 Cleaners, Sealers & Accessories 47 Freight Rates 47 Freight Rates 48 Freight Rates 49 Freight Rates 40 Freight Rate	11	Eco-Promenade™		
13 Il Campo* 14 Natural Stone 15 Olde Greenwich Cobble* 16 Porcelain 17 Promenade Paver** 18 Richcliff* 19 Rivenstone** 19 Senzo** NEW 20 Series 3000* 21 Stonehenge* 21 Thornbury** 20 Laying Patterns 40 Laying Patterns 40 Laying Patterns 41 Laying Patterns 42 Laying Patterns 43 Elements By Harmony* 46 Cleaners, Sealers & Accessories 46 Cleaners, Sealers & Accessories 46 Cleaners, Sealers & Accessories 47 Accessory Quick Reference Guide 48 Cleaners, Sealers & Accessories 49 Cleaners, Sealers & Accessories 40 Cleaners, Sealers & Accessories 40 Cleaners, Sealers & Accessories 40 Cleaners, Sealers & Accessories 41 Accessory Quick Reference Guide 52 Calculations 53 Easy-Pro** & Polysand Best Practices 48 Freight Rates 49 Freight Rates 40 Freight Rates 40 Cleaners, Sealers & Accessories 40 Cleaners, Sealers & Accessories 40 Cleaners, Sealers & Accessories 41 Accessory Quick Reference Guide 42 Calculations 52 Sealer Best Practices 43 Elements By Harmony* 52 Calculations 53 Easy-Pro** & Polysand Best Practices 54 Terms & Conditions 55 Important Notes 56 Color Blends 57 Product Directory	12	Holland Premier™		
13 Il Campo* 14 Natural Stone 40 Laying Patterns 15 Olde Greenwich Cobble* 43 Elements By Harmony* 15 Optiloc* 46 Cleaners, Sealers & Accessories 16 Porcelain 51 Accessory Quick Reference Guide 17 Promenade Paver** 52 Calculations 17 Richcliff* 52 Sealer Best Practices 18 Richcliff* XL NEW 53 Easy-Pro** & Polysand Best Practices 18 Rivenstone** 54 Terms & Conditions 19 Senzo** NEW 54 Freight Rates 20 Series 3000* 55 Important Notes 21 Stonehenge* 56 Color Blends 21 Thornbury** 57 Product Directory	12	Hollandstone™	PAGE	ACCESSORIES & INSTALL ATION
15 Olde Greenwich Cobble* 15 Optiloc* 16 Porcelain 17 Promenade Paver™ 18 Richcliff* XL NEW 19 Senzo™ NEW 20 Series 3000* 21 Thornbury™ 21 Elements By Harmony* 26 Cleaners, Sealers & Accessories 27 Accessory Quick Reference Guide 28 Calculations 29 Calculations 20 Sealer Best Practices 20 Series 3000* 21 Thornbury™ 25 Elements By Harmony* 26 Cleaners, Sealers & Accessories 27 Accessory Quick Reference Guide 28 Calculations 29 Calculations 20 Sealer Best Practices 20 Freight Rates 20 Series 3000* 21 Stonehenge* 22 Calculations 23 Easy-Pro™ & Polysand Best Practices 24 Terms & Conditions 25 Important Notes 26 Color Blends 27 Product Directory	13	Il Campo*	.,.02	, (00200011120 & 111011 (22) (11011
15 Optiloc* 46 Cleaners, Sealers & Accessories 16 Porcelain 51 Accessory Quick Reference Guide 17 Promenade Paver™ 52 Calculations 17 Richcliff* 52 Sealer Best Practices 18 Richcliff* XL NEW 53 Easy-Pro™ & Polysand Best Practices 18 Rivenstone™ 54 Terms & Conditions 19 Senzo™ NEW 54 Freight Rates 20 Series 3000* 55 Important Notes 21 Stonehenge* 56 Color Blends 21 Thornbury™ 57 Product Directory	14	Natural Stone	40	Laying Patterns
16 Porcelain 51 Accessory Quick Reference Guide 17 Promenade Paver™ 52 Calculations 17 Richcliff* 52 Sealer Best Practices 18 Richcliff* XL NEW 53 Easy-Pro™ & Polysand Best Practices 18 Rivenstone™ 54 Terms & Conditions 19 Senzo™ NEW 54 Freight Rates 19 Series 3000° 55 Important Notes 19 Stonehenge* 56 Color Blends 19 Thornbury™ 57 Product Directory	15	Olde Greenwich Cobble*	43	
17 Promenade Paver™ 52 Calculations 17 Richcliff* 52 Sealer Best Practices 18 Richcliff* XL NEW 53 Easy-Pro™ & Polysand Best Practices 18 Rivenstone™ 54 Terms & Conditions 19 Senzo™ NEW 54 Freight Rates 20 Series 3000* 55 Important Notes 21 Stonehenge* 56 Color Blends 21 Thornbury™ 57 Product Directory	15	Optiloc*	46	Cleaners, Sealers & Accessories
17 Richcliff* 52 Sealer Best Practices 18 Richcliff* XL NEW 53 Easy-Pro™ & Polysand Best Practices 18 Rivenstone™ 54 Terms & Conditions 19 Senzo™ NEW 54 Freight Rates 20 Series 3000* 55 Important Notes 21 Stonehenge* 56 Color Blends 21 Thornbury™ 57 Product Directory	16	Porcelain	51	Accessory Quick Reference Guide
18 Richcliff* XL NEW 18 Rivenstone™ 19 Senzo™ NEW 20 Series 3000° 21 Stonehenge* 21 Thornbury™ 25 Easy-Pro™ & Polysand Best Practices 25 Terms & Conditions 26 Freight Rates 27 Important Notes 28 Color Blends 29 Product Directory	17	Promenade Paver™	52	Calculations
18 Rivenstone™ 54 Terms & Conditions 19 Senzo™ NEW 54 Freight Rates 20 Series 3000* 55 Important Notes 21 Stonehenge* 56 Color Blends 21 Thornbury™ 57 Product Directory	17	Richcliff*	52	Sealer Best Practices
19 Senzo [™] NEW 54 Freight Rates 20 Series 3000° 55 Important Notes 21 Stonehenge° 56 Color Blends 21 Thornbury [™] 57 Product Directory	18	Richcliff* XL NEW	53	
20 Series 3000° 55 Important Notes 21 Stonehenge° 56 Color Blends 21 Thornbury™ 57 Product Directory	18	Rivenstone™	54	Terms & Conditions
21 Stonehenge* 56 Color Blends 21 Thornbury™ 57 Product Directory	19	Senzo [™] NEW	54	Freight Rates
21 Thornbury [™] 57 Product Directory	20	Series 3000°	55	Important Notes
	21	Stonehenge*	56	Color Blends
22 Torino™	21	Thornbury™	57	Product Directory
	22	Torino™		
22 Town Hall™	22	Town Hall™		
23 Trevia [™]	23	Trevia [™]		
23 Turfstone™	23	Turfstone™		

Umbriano*

Unigranite*

 $Yorkstone^{\scriptscriptstyle \mathsf{T}}$

Westport[™] **NEW**

24

25

25

26

ADA PAVER™

Special Order / Non-Stock





CHARCOAL

RED



STANDARD 12" \times 12" \times 2 $^3/_4$ " 30cm \times 30cm \times 7cm SPECIAL ORDER



	Unit		SqF	t Per		Per B	undle	Sol	dier LnFt	Per	Sa	ilor LnFt ¡	oer		Units Per			Lbs Per	
Stones & Bundling	Thickness	Bundle	Layer	Section	Stone	Layers	Sections	SqFt	Section	Bundle	SqFt	Section	Bundle	SqFt	Section	Bundle	Layer	Section	Bundle
Standard 12" x 12"	2¾" (7cm)	93.04	11.63	23.26	0.969	8	4	0.985	23.6	94.5	-	-	-	1.03	24	96	395	790	3,160

Notes: Sold in full bundles only. Special Order for standard colors - Lead time required. Minimum quantities apply. All measurements are nominal.

Internal Use Only. ADA CH

ANCHORLOCK®

Special Order / Non-Stock



STANDARD FINISH CUSTOM FINISH AVAILABLE



ANCHORLOCK* 8⁷/8" x 8⁷/8" x 3¹/8" 22.5cm x 22.5cm x 8cm **SPECIAL ORDER**



	Unit		SqF	t Per		Per B	undle	Sol	dier LnFt	Per	Sa	ilor LnFt	per		Units Per	•		Lbs Per	
Stones & Bundling	Thickness	Bundle	Layer	Section	Stone	Layers	Sections	SqFt	Section	Bundle	SqFt	Section	Bundle	SqFt	Section	Bundle	Layer	Section	Bundle
Standard	31/s" (8cm)	86.72	10.84	-	0.417	8	-	-	-	-	-	-	-	2.40	-	208	374	-	2,991
Anchorlock 1/3 Stone	31/s" (8cm)	-	-	-	ı	-	-	-	-	-	ı	-	1	-	-	16	ı	-	-

Notes: **Sold in full bundles only.** Special Order for standard colors - Lead time required. Minimum quantities apply. This product is optimized for mechanical installation. 1/3 stones incorporated within the standard bundle - 1/3 stone not shown. All measurements are nominal.

Internal Use Only. ANC CH

ENDURACOLOR

SMOOTH FINISH



BAVARIAN BLEND



STEEL MOUNTAIN



COPPER RIDGE

PRODUCT TECHNOLOGY

EasyClean™ Stain Resistance

An integral surface protection that allows for easier cleanup of spills when they happen, and before a stain can develop.



ANTIQUED FINISH



BAVARIAN BLEND



STEEL MOUNTAIN



COPPER RIDGE



6¾" x 4¾" x 2¾" 16.9cm x 12.5cm



8%" x 7½" x 2¾" 22.5cm x 18.75cm x 7cm



103/8" x 47/8" x 23/4" 26.25cm x 12.5cm x



13¾" x 7½" x 2¾" 33.75cm x 18.75cm x 7cm



133/8" x 47/8" x 23/4" 33.75cm x 12.5cm x 7cm



17¾" x 7½" x 2¾" 45cm x 18.75cm x 7cm



17¾" x 4¾" x 2¾" 45cm x 12.5cm x 7cm



Random Bundle
Individual units cannot be sold separately

	Unit		SqF	t Per		Per B	Bundle	Sol	dier LnFt	Per	Sa	ilor LnFt	per		Units Per	r		Lbs Per	
Stones & Bundling	Thickness	Bundle	Layer	Section	Stone	Layers	Sections	SqFt	Section	Bundle	SqFt	Section	Bundle	SqFt	Section	Bundle	Layer	Section	Bundle
Random Bundle		93.25	11.66	-	-	8	-	-	-	-	-	-	-	-	-	192	370	-	2,963
┌ Unit A	2¾" (7cm)	-	-	-	0.227	-	-	-	-	-	-	-	-	4.40	-	32	-	-	-
Unit B	2¾" (7cm)	-	-	-	0.353	-	-	-	-	-	-	-	-	2.83	-	32	-	-	-
Unit C	2¾" (7cm)	-	-	-	0.454	-	-	-	-	-	-	-	-	2.20	-	32	-	-	-
Unit D	2¾" (7cm)	-	-	-	0.605	-	-	-	-	-	-	-	-	1.65	-	32	-	-	-
Unit E	2¾" (7cm)	-	-	-	0.454	-	-	-	-	-	-	-	-	2.20	-	32	-	-	-
Unit F	2¾" (7cm)	-	-	-	0.681	-	-	-	-	-	-	-	-	1.47	-	16	-	-	-
Unit G	2¾" (7cm)	-	-	-	0.908	-	-	-	-	-	-	-	-	1.10	-	16	-	-	-

Notes: **Sold in full bundles only and is produced and sold on a required, refundable skid**. Antique, Smooth and Umbriano finish offer EasyClean™ Stain Resistance technology. **Important: A urethane rubber paver mat must be used to prevent scuffing.** All measurements are nominal. Contact Unilock for more information

TO CREATE A ONE-OF-A-KIND CUSTOM LOOK, ARTLINE IS ALSO AVAILABLE IN THESE FINISHES:

IL CAMPO® FINISH



BAVARIAN BLEND

IL CAMPO® FINISH



GRANITE
NEW FOR 2016

SERIES 3000° FINISH



MINERAL ICE GREY
NEW FOR 2016

UMBRIANO* FINISH



WINTER MARVEL
NEW FOR 2016

Internal Use Only. ART ON





ALMOND GROVE

SHADOW CREEK





x 7cm



UNIT B 11¹/₂" x 19" x 2³/₄" 29cm x 48.5cm x 7cm



UNIT C 11¹/₂" x 19" x 2³/₄" 29cm x 48.5cm x 7cm



UNIT D 11¹/₂" x 19" x 2³/₄" 29cm x 48.5cm x 7cm





	Unit		SqF	t Per		Per B	undle	Sol	dier LnFt	Per	Sa	ilor LnFt	per		Units Per			Lbs Per	
Stones & Bundling	Thickness	Bundle	Layer	Section	Stone	Layers	Sections	SqFt	Section	Bundle	SqFt	Section	Bundle	SqFt	Section	Bundle	Layer	Section	Bundle
Random Bundle		90.75	11.34	-	-	8	-	-	-	-	-	-	-	-	-	64	331	-	2,644
Unit A	2¾" (7cm)	-	-	-	1.418	-	-	-	-	-	-	-	-	0.71	-	16	-	-	-
Unit B	2¾" (7cm)	-	-	-	1.418	-	-	-	-	-	-	-	-	0.71	-	24	-	-	-
Unit C	2¾" (7cm)	-	-	-	1.418	-	-	-	-	-	-	-	-	0.71	-	8	-	-	-
Unit D	2¾" (7cm)	-	-	-	1.418	-	-	1	-	-	-	-	1	0.71	-	16	-	-	-

Notes: Sold in full bundles only and is produced and sold on a required, refundable skid. Important: A urethane rubber paver mat must be used to prevent scuffing. All measurements are nominal. Contact Unilock for more information.

Internal Use Only. AVT CH

BEACON HILL FLAGSTONE™











ALPINE GREY

BAVARIAN BLEND

SYCAMORE



LARGE RECTANGLE 21¹/₄" x 14¹/₈" x 2³/₈" 54cm x 36cm x 6cm



SQUARE 14¹/₈" x 14¹/₈" x 2³/₈" 36cm x 36cm x 6cm



SMALL RECTANGLE 7¹/₁₆" x 14¹/₈" x 2³/₈" 18cm x 36cm x 6cm

Random Bundle
Individual units cannot
be sold separately



	Unit		SqF	t Per		Per B	undle	Sol	dier LnFt	Per	Sa	ilor LnFt ¡	per		Units Per			Lbs Per	
Stones & Bundling	Thickness	Bundle	Layer	Section	Stone	Layers	Sections	SqFt	Section	Bundle	SqFt	Section	Bundle	SqFt	Section	Bundle	Layer	Section	Bundle
Random Bundle		104.00	10.40	-	-	10	-	-	-	-	-	-	-	-	-	80	272	-	2,720
Large Rectangle	2%" (6cm)	-	-	-	2.093	-	-	-	-	-	-	-	-	0.48	-	20	-	-	-
Square	2%" (6cm)	-	-	-	1.395	-	-	-	-	-	-	-	-	0.72	-	30	-	-	-
Small Rectangle	2¾" (6cm)	-	-	-	0.698	-	-	-	-	-	-	-	-	1.43	-	30	-	-	-

Notes: Sold in full bundles only and is produced and sold on a required, refundable skid. Product is not intended for vehicular applications.

Important: A urethane rubber paver mat must be used to prevent scuffing. All measurements are nominal. Contact Unilock for more information.

BRISTOL VALLEY™

Stocked at Aurora, Elkhorn & Marengo

ENDURACOLOR



BAVARIAN BLEND





STEEL MOUNTAIN



COPPER RIDGE

PRODUCT TECHNOLOGY

EasyClean™ Stain Resistance

An integral surface protection that allows for easier cleanup of spills when they happen, and before a stain can develop.









SQUARE 141/8" x 141/8" x 23/8" 36cm x 36cm x 6cm



SMALL RECTANGLE 71/16" x 141/8" x 23/8" 18cm x 36cm x 6cm

Random Bundle

	Unit		SqF	t Per		Per B	undle	Sol	dier LnFt	Per	Sa	ilor LnFt	per		Units Per	ſ		Lbs Per	
Stones & Bundling	Thickness	Bundle	Layer	Section	Stone	Layers	Sections	SqFt	Section	Bundle	SqFt	Section	Bundle	SqFt	Section	Bundle	Layer	Section	Bundle
Random Bundle		104.00	10.40	-	-	10	-	-	-	-	-	-	-	-	-	80	293	-	2,929
Large Rectangle	2%" (6cm)	-	-	-	2.093	-	-	-	-	-	-	-	-	0.48	-	20	-	-	-
Square	2¾" (6cm)	-	-	-	1.395	-	-	-	-	-	-	-	-	0.72	-	30	-	-	-
Small Rectangle	2%" (6cm)	-	-	•	0.698	-	-	-	-	-	-	-	-	1.43	-	30	-	-	-

Notes: Sold in full bundles only and is produced and sold on a required, refundable skid. Product is not intended for vehicular applications. Important: A urethane rubber paver mat must be used to prevent scuffing. All measurements are nominal. Contact Unilock for more information.

Internal Use Only. BRV ON

BRUSSELS BLOCK®

Stocked at Aurora & Elkhorn







COFFEE CREEK

LIMESTONE







SIERRA



SANDSTONE

XL STONE $8^{1}/_{4}$ " x $13^{3}/_{4}$ " x $2^{3}/_{4}$ " 20.8cm x 34.8cm x 7cm



STANDARD STONE $6^{7}/8'' \times 8^{1}/4'' \times 2^{3}/4''$ 17.5cm x 20.8cm x 7cm



HALF STONE $4^{1}/8'' \times 6^{7}/8'' \times 2^{3}/4''$ 10.4cm x 17.5cm x 7cm



	Unit		SqF	t Per		Per B	undle	Sol	dier LnFt	Per	Sa	ilor LnFt _l	per		Units Per			Lbs Per	
Stones & Bundling	Thickness	Bundle	Layer	Section	Stone	Layers	Sections	SqFt	Section	Bundle	SqFt	Section	Bundle	SqFt	Section	Bundle	Layer	Section	Bundle
XL	2¾" (7cm)	93.86	9.386	31.29	0.782	10	3	1.146	27.3	81.9	-	-	-	1.28	40	120	310	1,032	3,097
Standard	2¾" (7cm)	94.91	11.86	15.82	0.395	8	6	0.697	22.7	136.2	-	-	-	2.53	40	240	382	509	3,056
Half	2¾" (7cm)	88.70	11.09	12.67	0.198	8	7	0.580	21.8	152.9	-	-	-	5.05	64	448	355	406	2,840

Notes: XL Unit can also be used as a coping or step tread. Please see page 29 for Brussels Fullnose™ and 6"x12" Fullnose packaging information. All measurements are nominal. Contact Unilock for more information. Internal Use Only. BBK CH

BRUSSELS PREMIER™

Unit

Thickness

23/4" (7cm)

2¾" (7cm)

23/4" (7cm)

Stocked at Aurora & Elkhorn

ENDURACOLOR







ALPINE GREY

BAVARIAN BLEND

SYCAMORE



XL STONE 8¹/₄" x 13³/₄" x 2³/₄" 20.8cm x 34.8cm x 7cm

Stones & Bundling



STANDARD STONE $6^7/8'' \times 8^1/4'' \times 2^3/4''$ 17.5cm x 20.8cm x 7cm

Bundle

93.86

94.91

88.70

SqFt Per

Laver

9.39

11.86

11.09

Section Stone

0.782

0.395

0.198

31.29

15.82

12.67



HALF STONE 41/8" x 67/8" x 23/4" 10.4cm x 17.5cm x 7cm

Per Bundle

Layers | Sections

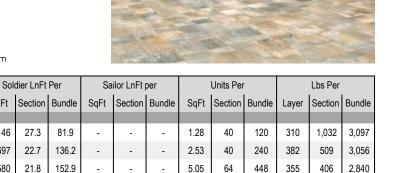
3

6

10

8

8



0.580 Notes: Important: A urethane rubber paver mat must be used to prevent scuffing. All measurements are nominal. Contact Unilock for more information.

SqFt

1.146

0.697

27.3

22.7

21.8

XL

Half

Standard

CAMELOT™

Stocked at Aurora & Elkhorn







AUTUMN RED

SIERRA

FIELDSTONE

CHARCOAL Available in Large Rectangle shape only







SQUARE $6^1/4'' \times 6^1/4'' \times 3^1/8''$ 16cm x 16cm x 8cm

A MANAGEMENT OF THE	A PERIOD

	Unit		SqF	t Per		Per B	undle	Sol	dier LnFt	Per	Sa	ilor LnFt	per		Units Per			Lbs Per	
Stones & Bundling	Thickness	Bundle	Layer	Section	Stone	Layers	Sections	SqFt	Section	Bundle	SqFt	Section	Bundle	SqFt	Section	Bundle	Layer	Section	Bundle
Large Rectangle	31/8" (8cm)	74.40	12.4	14.88	0.413	6	5	0.787	18.9	94.5	-	-	-	2.42	36	180	453	543	2,717
Square	31/8" (8cm)	81.20	11.6	11.60	0.276	7	7	0.526	22.0	154.3	-	-	-	3.62	42	294	422	422	2,954

Notes: Important: A urethane rubber paver mat must be used to prevent scuffing. All measurements are nominal. Contact Unilock for more information.

Internal Use Only. CAM CH

ENDURACOLOR


COPTHORNE®

Stocked at Aurora & Elkhorn



BURGUNDY RED





BURNT CLAY

OLD OAK

BASALT

PRODUCT TECHNOLOGY



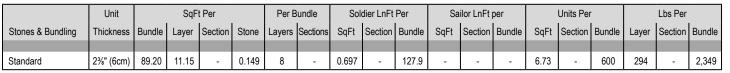
Ultra-realistic textures cast from natural stone, brick and historic cobblestones.

Ultima™ Concrete Technology

This proprietary manufacturing process creates pavers and walls with up to four times the strength of poured concrete.



6.5cm x 20cm x 6cm



Notes: Sold in full bundles only and is produced and sold on a required, refundable skid. Important: A urethane rubber paver mat must be used to prevent scuffing. Refer to the Polymeric Sand Best Practices on pages 53 and 56 for Important Notice. All measurements are nominal. Contact Unilock for more information. Internal Use Only. COP ON



COURTSTONE®

Stocked at Aurora & Elkhorn







BASALT

BELGIAN BLUE

DAWN MIST

PEBBLE TAUPE



BASALT/ **BELGIAN BLUE** Sold Separately/ Blended on Site



DAWN MIST/ PEBBLE TAUPE Sold Separately/

Blended on Site

PRODUCT TECHNOLOGY

Reala™ Surface Technology

Ultra-realistic textures cast from natural stone, brick and historic cobblestones.

Ultima™ Concrete Technology

This proprietary manufacturing process creates pavers and walls with up to four times the strength of poured concrete.





13cm x 21.5cm x

6cm



51/8" x 71/4" x 23/8"

13cm x 18.5cm x

6cm





51/8" x 61/2" x 23/8"

13cm x 16.5cm x

6cm



SMALL

6cm





SQUARE RECTANGLE 51/8" x 53/4" x 23/8" 51/8" x 51/8" x 23/8" 13cm x 14.5cm x 13cm x 13cm x 6cm




	Unit		SqF	t Per		Per B	undle	Sol	dier LnFt	Per	Sa	ilor LnFt ¡	per		Units Per			Lbs Per	
Stones & Bundling	Thickness	Bundle	Layer	Section	Stone	Layers	Sections	SqFt	Section	Bundle	SqFt	Section	Bundle	SqFt	Section	Bundle	Layer	Section	Bundle
Random Bundle		98.30	12.29	-	-	8	-	-	-	-	-	-	221.5	-	-	384	291	-	2,326
	2%" (6cm)	-	-	-	0.301	-	-	-	-	-	0.427	-	90.3	3.32	-	128	-	-	-
Large Rectangle	2%" (6cm)	-	-	-	0.259	-	-	-	-	-	0.427	-	38.8	3.86	-	64	-	-	-
Rectangle	2%" (6cm)	-	-	-	0.231	-	-	-	-	-	0.427	-	34.6	4.33	-	64	-	-	-
Small Rectangle	2%" (6cm)	-	-	-	0.203	-	-	-	-	-	0.427	-	30.4	4.93	-	64	-	-	-
Square	2%" (6cm)	-	-	-	0.182	-	-	-	-	-	0.427	-	27.3	5.50	-	64	-	-	-

Notes: Sold in full bundles only and is produced and sold on a required, refundable skid. Important: A urethane rubber paver mat must be used to prevent scuffing. Refer to the Polymeric Sand Best Practices on pages 53 and 56 for Important Notice. All measurements are nominal. Contact Unilock for more information.

Internal Use Only. CRT ON









STANDARD FINISH

IL CAMPO* FINISH

SERIES 3000° FINISH UMBRIANO° FINISH

SPECIAL ORDER

14" x 4½" x 4"

x 10cm

35.7cm x 11.4cm





12½ x 4½" x 4"

31.7cm x 11.4cm

x 10cm

12½"x 35/16" x 4" 31.7cm x 8.4cm x 10cm



UNIT G

x 10cm

11" x 4½" x 4"

27.7cm x 11.4cm

11" x 35/16" x 4" 27.7cm x 8.4cm x 10cm



UNIT D 93/8" x 35/16" x 4" 23.7cm x 8.4cm x 10cm



UNIT H 93/8" x 41/2" x 4' 23.7cm x 11.4cm x 10cm

Individual units cannot be sold separately Random Bundle



	Unit		SqF	t Per		Per B	undle	Sol	dier LnFt	Per	Sa	ilor LnFt	per		Units Pe	r		Lbs Per	
Stones & Bundling	Thickness	Bundle	Layer	Section	Stone	Layers	Sections	SqFt	Section	Bundle	SqFt	Section	Bundle	SqFt	Section	Bundle	Layer	Section	Bundle
Random Bundle		55.17	11.03	-	-	5	-	-	-	-	-	-	-	-	-	160	512.8	-	2,564
┌ Unit A	4" (10cm)	-	-	-	0.323	-	-	-	-	-	-	-	-	3.10	-	20	-	-	-
Unit B	4" (10cm)	-	-	-	0.287	-	-	-	-	-	-	-	-	3.49	-	20	-	-	-
Unit C	4" (10cm)	-	-	-	0.250	-	-	-	-	-	-	-	-	3.99	-	20	-	-	-
Unit D	4" (10cm)	-	-	-	0.214	-	-	-	-	-	-	-	-	4.67	-	20	-	-	-
Unit E	4" (10cm)	-	-	-	0.438	-	-	-	-	-	-	-	-	2.28	-	20	-	-	-
Unit F	4" (10cm)	-	-	-	0.389	-	-	-	-	-	-	-	-	2.57	-	20	-	-	-
Unit G	4" (10cm)	-	-	-	0.340	-	-	-	-	-	-	-	-	2.94	-	20	-	-	-
Unit H	4" (10cm)	-	-	-	0.291	-	-	-	-	-	-	-	-	3.44	-	20	-	-	-

Notes: Sold in full bundles only and is produced and sold on a required, refundable skid. Custom finish and color options are available. Special order lead time is required, minimum quantities apply. Important: A urethane rubber paver mat must be used to prevent scuffing. For permeable installations, Unilock recommends using Easy-Pro™ or granite chips for joint filler. All measurements are nominal. Contact Unilock for more information.

Internal Use Only. EOL ON

ECO-OPTILOC™



Special Order / Non-Stock








STANDARD FINISH



PREMIER FINISH



IL CAMPO* FINISH

SERIES 3000° FINISH





STANDARD $10^{1}/4'' \times 10^{1}/4'' \times 3^{1}/8''$ 26cm x 26cm x 8cm SPECIAL ORDER

	Unit		SqF	t Per		Per B	undle	Sol	dier LnFt	Per	Sa	ilor LnFt	per		Units Per			Lbs Per	
Stones & Bundling	Thickness	Bundle	Layer	Section	Stone	Layers	Sections	SqFt	Section	Bundle	SqFt	Section	Bundle	SqFt	Section	Bundle	Layer	Section	Bundle
																			1
Standard	31/8" (8cm)	84.40	10.55	-	0.502	8	-	-	-	-	-	-	-	1.99	-	168	363	-	2,908

Notes: Sold in full bundles only and is produced and sold on a required, refundable skid. Custom finish and color options are available. Special order - lead time is required, minimum quantities apply. Important: A urethane rubber paver mat must be used to prevent scuffing. This product is optimized for mechanical installation. For permeable installations, Unilock recommends using granite chips for joint filler. All measurements are nominal. Contact Unilock for more information. Internal Use Only. EOP CH



HERITAGE BROWN Available in 5 x 10" only



LARGE SQUARE 10" x 10" x 3¹/₈" 24cm x 24cm x 8cm **SPECIAL ORDER**



RECTANGLE 5" x 10" x 3¹/₈" 12cm x 24cm x 8cm



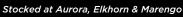
	Unit		SqF	t Per		Per B	undle	Sol	dier LnFt	Per	Sa	ilor LnFt	per		Units Per	r		Lbs Per	
Stones & Bundling	Thickness	Bundle	Layer	Section	Stone	Layers	Sections	SqFt	Section	Bundle	SqFt	Section	Bundle	SqFt	Section	Bundle	Layer	Section	Bundle
10" x 10" *	31/8" (8cm)	86.60	12.37	-	0.619	7	-	0.786	-	110.2	-	-	-	1.62	-	140	443	-	3,099
5" x 10"	31/8" (8cm)	74.59	10.66	-	0.304	7	-	0.773	-	96.5	-	-	-	3.29	-	245	381	-	2,669
Herringbone Bndl*	31/s" (8cm)	74.59	10.66	-	0.300	7	-	0.761	-	98.0	-	-	-	3.34	-	249	381	-	2,669

Notes: *Special Order - Lead time is required, minimum quantities apply. **Sold in full bundles only. Herringbone bundle is produced and sold on a required, refundable skid. Important: A urethane rubber paver mat must be used to prevent scuffing.** For permeable installations, Unilock recommends using Easy-Pro" or granite chips for joint filler. All measurements are nominal. Contact Unilock for more information.

Internal Use Only. EPA CH

ECO-PRIORA™ Standard & Antiqued Finish







RIVER STANDARD FINISH



SIERRA STANDARD FINISH



SIERRA ANTIQUED FINISH NEW FOR 2016 Available in 5"x10" only



RIVER ANTIQUED FINISH NEW FOR 2016 Available in 5"x10" only



LARGE SQUARE 10" x 10" x 3¹/₈" 24cm x 24cm x 8cm Standard Finish only




RECTANGLE 5" x 10" x 3¹/₈" 12cm x 24cm x 8cm




	Unit		SqF	t Per		Per E	undle	Sol	dier LnFt	Per	Sa	ilor LnFt	per		Units Per	ſ		Lbs Per	
Stones & Bundling	Thickness	Bundle	Layer	Section	Stone	Layers	Sections	SqFt	Section	Bundle	SqFt	Section	Bundle	SqFt	Section	Bundle	Layer	Section	Bundle
10" x 10"	31/s" (8cm)	86.60	12.37	-	0.619	7	-	0.786	-	110.2	-	-	-	1.62	-	140	443	-	3,099
5" x 10"	31/s" (8cm)	74.59	10.66	-	0.304	7	-	0.773	-	96.5	-	-	-	3.29	-	245	381	-	2,669
Herringbone Bndl*	31/8" (8cm)	74.59	10.66	-	0.300	7	-	0.761	-	98.0	-	-	-	3.34	-	249	381	-	2,669

Notes: *Special Order - Lead time is required, minimum quantities apply. **Sold in full bundles only. Herringbone bundle is produced and sold on a required, refundable skid. Important: A urethane rubber paver mat must be used to prevent scuffing.** For permeable installations, Unilock recommends using EasyPro" or Granite Chips for joint filler. All measurements are nominal. Contact Unilock for more information.









PREMIER FINISH

IL CAMPO® FINISH

SERIES 3000° FINISH UMBRIANO° FINISH





3" x 12" x 4" 7.5cm x 30cm x 10cm SPECIAL ORDER

	Unit		SqF	t Per		Per B	undle	Sol	dier LnFt	Per	Sa	ilor LnFt _l	per		Units Per			Lbs Per	
Stones & Bundling	Thickness	Bundle	Layer	Section	Stone	Layers	Sections	SqFt	Section	Bundle	SqFt	Section	Bundle	SqFt	Section	Bundle	Layer	Section	Bundle
3" x 12" Permeable	4" (10cm)	63.94	10.66	-	.242	6	-	-	-	-	-	-	-	4.13	-	-	465	-	2788

Notes: **Sold in full bundles only and is produced and sold on a required, refundable skid**. Custom finish and color options are available. Special order - lead time is required, minimum quantities apply. **Important: A urethane rubber paver mat must be used to prevent scuffing.** For permeable installations, Unilock recommends using Easy-Pro[®] or granite chips for joint filler. All measurements are nominal. Contact Unilock for more information.

Internal Use Only. ECP CH

HOLLAND PREMIER™ 6CM

Stocked at Aurora & Elkhorn

RIVER

ENDURACOLOR







CHARLESTON

GRANITE

HERITAGE BROWN






SIERRA

BROWN



STANDARD 4" x 8" x 2³/₈" 10cm x 20cm x 6cm



	Unit		SqF	t Per		Per B	undle	Sol	dier LnFt	Per	Sa	ilor LnFt ¡	per		Units Per			Lbs Per	
Stones & Bundling	Thickness	Bundle	Layer	Section	Stone	Layers	Sections	SqFt	Section	Bundle	SqFt	Section	Bundle	SqFt	Section	Bundle	Layer	Section	Bundle
Standard	2¾" (6cm)	117.90	11.79	-	0.218	10	-	0.665	-	177.2	-	-		4.58	-	540	306.5		3,065

Notes: Sold in full bundles only and is produced and sold on a required, refundable skid. Important: A urethane rubber paver mat must be used to prevent scuffing. All measurements are nominal. Contact Unilock for more information. Internal Use Only. HPR CH

HOLLANDSTONE™

Stocked at Aurora & Elkhorn









AUTUMN RED

CHARCOAL

RIVER

RUSTIC RED

SIERRA

PRAIRIE



HOLLANDSTONE 4" x 8" x 2³/₈" 10cm x 20cm x 6cm



	Unit		SqF	t Per		Per B	undle	Sol	dier LnFt	Per	Sa	ilor LnFt	per		Units Per	r		Lbs Per	
Stones & Bundling	Thickness	Bundle	Layer	Section	Stone	Layers	Sections	SqFt	Section	Bundle	SqFt	Section	Bundle	SqFt	Section	Bundle	Layer	Section	Bundle
Standard	2%" (6cm)	117.90	11.79	19.65	0.218	10	6	0.665	29.5	177.2	-	-	-	4.58	90	540	306.5	511	3,065
Heavy Duty*	31/8" (8cm)	82.50	11.79	13.75	0.218	7	6	0.665	20.7	124.0	-	-	-	4.58	63	378	423	493	2,960

Notes: *Special Order - Lead time is required, minimum quantities apply, sold in full bundles only. All measurements are nominal. Contact Unilock for more information.

IL CAMPO®

Stocked at Aurora & Elkhorn

ENDURACOLOR









BAVARIAN BLEND

COFFEE CREEK

HERITAGE BROWN

OAKWOOD Available in 4"x8"

ARTLINE SIZES AVAILABLE, SEE PAGE 3





BAVARIAN BLEND **NEW FOR 2016**

GRANITE **NEW FOR 2016**









24" x 24" x 2³/₄" 60cm x 60cm x 7cm SPECIAL ORDER

 $12'' \times 24'' \times 2^3/_4''$ 30cm x 60cm x 7cm **SPECIAL ORDER**

6" x 24" x 2³/₄" 15cm x 60cm x 7cm SPECIAL ORDER







 $12'' \times 12'' \times 2^3/_4''$ 30cm x 30cm x 7cm

 $6" \times 12" \times 2^{3}/_{4}"$ 15cm x 30cm x 7cm

4" x 8" x 2³/₄" 10cm x 20cm x 7cm







6" x 8" x 2³/₄" 15cm x 20cm x 7cm

6" x 6" x 2³/₄" 15cm x 15cm x 7cm

4" x 6" x 2³/₄" 10cm x 15cm x 7cm





	Unit		SqF	t Per		Per B	undle	Sol	dier LnFt	Per	Sa	ilor LnFt	per		Units Pe	ſ		Lbs Per	
Stones & Bundling	Thickness	Bundle	Layer	Section	Stone	Layers	Sections	SqFt	Section	Bundle	SqFt	Section	Bundle	SqFt	Section	Bundle	Layer	Section	Bundle
24"x24" *	2¾" (7cm)	62.00	7.75	-	3.875	8	-	1.969	-	31.5	-	-	-	0.26	-	16	248	-	1,985
12"x24" *	2¾" (7cm)	93.00	11.63	-	1.938	8	-	1.969	-	47.2	-	-	-	0.52	-	48	372	-	2,978
6"x24" *	2¾" (7cm)	93.00	11.63	-	0.969	8	-	1.969	-	47.2	-	-	-	1.03	-	96	372	-	2,978
12"x12"	2¾" (7cm)	93.04	11.63	23.26	0.969	8	4	0.985	23.6	94.5	-	-	-	1.03	24	96	373	745	2,980
6"x12"	2¾" (7cm)	93.04	11.63	23.26	0.485	8	4	0.985	23.6	94.5	-	-	-	2.06	48	192	382	764	3,056
4"x8"	2¾" (7cm)	106.11	11.79	17.69	0.218	9	6	0.655	27.0	162.0	-	-	-	4.58	81	486	362	543	3,261
Random Bundle	-	89.12	11.14	-	-	8	-	-	-	154.9	-	-	-	-	-	336	376	-	3,008
┌ 6" x 8"	2¾" (7cm)	-	-	-	0.323	-	-	0.656	-	78.7	-	-	-	3.10	-	160	-	-	-
6" x 6"	2¾" (7cm)	-	-	-	0.242	-	-	0.492	-	55.1	-	-	-	4.13	-	112	-	-	-
4" x 6"	2¾" (7cm)	_	-	-	0.161	-	-	0.492	-	21.0	-	_	-	6.19	-	64	-	-	-

Notes: *Special Order - Lead time is required, minimum quantities apply. Random bundle is sold in full bundles only. Important: A urethane rubber paver mat must be used to prevent scuffing. Please refer to Sealer Best Practices on page 52 and 56 for Important Notice. All measurements are nominal. Contact Unilock for more information.

NATURAL STONE

Stocked at Marengo

SANDSTONE







AUTUMN HARVEST

STONE CLIFF GREY

INDIAN COAST

LIMESTONE






BLACK RIVER

WINTER MIST

SLABS









24" x 36" x 1/8" 60cm x 90cm x 2.2cm

24" x 24" x ⁷/₈" 60cm x 60cm x 2.2cm

18" x 24" x 7/8" 45cm x 60cm x 2.2cm

x 2.2cm

12" × 24" × 7/8" 30cm x 60cm



	Unit	SqF	t Per	Units	Per	Lbs	Per
Stones & Bundling	Thickness	Crate	Stone	SqFt	Crate	Unit	Crate
Slabs							
24" x 36"	.87" (2.2cm)	180	6	0.1720	30	71.64	2,149
24" x 24"	.87" (2.2cm)	160	4	0.2581	40	47.76	1,910
18" x 24"	.87" (2.2cm)	186	3	0.3441	62	35.82	2,221
12" x 24"	.87" (2.2cm)	180	2	0.5161	90	23.88	2,149

NATURAL EDGE COPING

AVAILABLE IN: Autumn Harvest* Black River Indian Coast* Stone Cliff Grey*

12" x 48" x 2" 30cm x 120cm x 5cm

4' FULLNOSE COPING

AVAILABLE IN: Autumn Harvest* Indian Coast* Stone Cliff Grey*

12" x 48" x 2" 30cm x 120cm x 5cm

6' FULLNOSE COPING

AVAILABLE IN: Indian Coast*

> 12" x 72" x 2" 30cm x 182cm x 5cm

NATURAL EDGE STEP

AVAILABLE IN: Black River Indian Coast*



16" x 48" x 6" 15cm x 120cm x 15cm

24" PILLAR CAP

AVAILABLE IN: Black River*



24" x 24 x 2.5" 60 cm x 60cm x 6.4cm

28" PILLAR CAP

AVAILABLE IN: Black River*



28" x 28" x 2.5" 71cm x 71cm x 6.4cm

* NEW FOR 2016

	Unit	LnF	t Per	Units Per	Lbs	Per
Stones & Bundling	Thickness	Crate	Stone	Crate	Unit	Crate
Copings, Step & Pillar Caps						
Natural Edge Coping	2" (5cm)	80	4	20	105.82	2,116
4' Fullnose Coping	2" (5cm)	80	4	20	105.82	2,116
6' Fullnose Coping	2" (5cm)	72	6	12	158.73	1,905
Natural Edge Step	6" (15cm)	24	4	6	421.08	2,526
24" Pillar Cap	2.5" (6.4cm)	-	-	14	136.7	1,914
28" Pillar Cap	2.5" (6.4cm)	-	-	10	200.2	2,002

Notes: Sold in full crates only. Natural Stone is available for purchase by Unilock Authorized Dealers only. All measurements are nominal. Contact Unilock for more information.

OLDE GREENWICH COBBLE®

Stocked at Aurora & Elkhorn







AUTUMN RED

RIVER BLEND

SIERRA



LARGE RECTANGLE 7" x 9¹/₂" x 2³/₈" 18cm x 24cm x 6cm



MEDIUM RECTANGLE 43/4" x 7" x 23/8" 12cm x 18cm x 6cm



SMALL RECTANGLE $2^{3}/8'' \times 4^{3}/4'' \times 2^{3}/8''$ 6cm x 12cm x 6cm



 $4^{3}/_{4}$ " x $4^{3}/_{4}$ " x $2^{3}/_{8}$ " 12cm x 12cm x 6cm





	Unit		SqF	t Per		Per B	undle	Sol	dier LnFt	Per	Sa	ilor LnFt	per		Units Pe	•		Lbs Per	
Stones & Bundling	Thickness	Bundle	Layer	Section	Stone	Layers	Sections	SqFt	Section	Bundle	SqFt	Section	Bundle	SqFt	Section	Bundle	Layer	Section	Bundle
Large Rectangle	2%" (6cm)	113.70	11.37	22.74	0.455	10	5	0.770	29.5	147.6	-	-	-	2.20	50	250	304	608	3,040
Medium Rectangle	2%" (6cm)	97.60	9.76	16.27	0.232	10	6	0.590	27.6	165.4	-	-	-	4.30	70	420	258	430	2,581
Square Bundle		97.40	9.74	-	-	10	-	-	-	-	-	-	-	-	-	720	253	-	2,532
	2%" (6cm)	-	-	-	0.078	-	-	-	-	-	-	-	-	12.90	-	180	-	-	-
Square	2%" (6cm)	-	-	-	0.155	-	-	-	-	-	-	-	-	6.45	-	540	-	-	-

Notes: Square bundles are sold in full bundles only. Important: A urethane rubber paver mat must be used to prevent scuffing. All measurements are nominal. Contact Unilock for more information.

Internal Use Only. OGC CH

OPTILOC®

Special Order / Non-Stock

CUSTOM COLORS & FINISHES AVAILABLE









STANDARD FINISH

PREMIER FINISH

IL CAMPO® FINISH



STANDARD $10^{1}/_{4}$ " x $10^{1}/_{4}$ " x $3^{1}/_{8}$ " 26cm x 26cm x 8cm SPECIAL ORDER



	Unit		SqF	t Per		Per B	undle	Sol	dier LnFt	Per	Sa	ilor LnFt ¡	per		Units Per			Lbs Per	
Stones & Bundling	Thickness	Bundle	Layer	Section	Stone	Layers	Sections	SqFt	Section	Bundle	SqFt	Section	Bundle	SqFt	Section	Bundle	Layer	Section	Bundle
Optiloc	31/8" (8cm)	77.33	9.67	-	0.537	8	-	-	-	-	-	-	-	1.86	-	144	350	-	2,801

Notes: Special Order - Lead time is required, minimum quantities apply. Sold in full bundles only. This product is optimized for mechanical installation. All measurements are nominal. Contact Unilock for more information.

Internal Use Only. OPL CH

PORCELAIN

Stocked at Marengo

NEW FOR 2016











BEIGE

TRAVSTONE NOCE

GOTHAM BEIGE GOTHAM GREY GOTHAM NERO

NEW FOR 2016











SCURO

EPOKAL BEIGE EPOKAL GREY EPOKAL BEIGE DAVINCI BIRCH

DAVINCI DRIFTWOOD







BEOLA BIANCA GOLDEN STONE GRAUSTEIN







24" x 24" x ³/₄" 60cm x 60cm x 2cm

 $16'' \times 32'' \times \frac{3}{4}''$ 40cm x 80cm x 2cm Epokal tiles only

	Unit		SqFt Per		Boxes	Units	s Per		Lbs Per	
Stones & Bundling	Thickness	Unit	Box	Crate	/Crate	Box	Crate	SqFt	Box	Crate
Travstone Beige (60 x 60cm) 24" x 24"	.75" (2cm)	3.875	-	255.75	-	-	66	9.23	-	2,360
Travstone Noce (60 x 60cm) 24" x 24"	.75" (2cm)	3.875	-	255.75	-	-	66	9.23	-	2,360
Gotham Beige (60 x 60cm) 24" x 24"	.75" (2cm)	3.875	-	255.75	-	-	66	9.23	-	2,360
Gotham Grey (60 x 60cm) 24" x 24"	.75" (2cm)	3.875	-	255.75	-	-	66	9.23	-	2,360
Gotham Nero (60 x 60cm) 24" x 24"	.75" (2cm)	3.875	-	255.75	-	-	66	9.23	-	2,360
Epokal Beige Scuro (40 x 80cm) 16" x 32"	.75" (2cm)	3.445	6.89	165.36	24	2	48	9.04	62.3	1,541
Epokal Grey (40 x 80cm) 16" x 32	.75" (2cm)	3.445	6.89	165.36	24	2	48	9.04	62.3	1,541
Epokal Beige (40 x 80cm) 16" x 32	.75" (2cm)	3.445	6.89	165.36	24	2	48	9.04	62.3	1,541
DaVinci Birch (60 x 60cm) 24" x 24"	.75" (2cm)	3.875	7.75	248	32	2	64	9.04	70.1	2,293
DaVinci Driftwood (60 x 60cm) 24" x 24	.75" (2cm)	3.875	7.75	248	32	2	64	9.04	70.1	2,293
Beola Bianca (60 x 60cm) 24" x 24"	.75" (2cm)	3.875	7.75	232.5	30	2	60	9	72.6	2,178
Golden Stone (60 x 60cm) 24" x 24"	.75" (2cm)	3.875	7.75	232.5	30	2	60	9	72.6	2,178
Graustein (60 x 60cm) 24" x 24"	.75" (2cm)	3.875	7.75	232.5	30	2	60	9	72.6	2,178

Notes: Sold in full bundles only. All porcelain tile is available for purchase by Unilock Authorized Dealers only. For pedestal applications, please contact your Unilock Territory Manager. All measurements are nominal. Contact Unilock for more information.





PREMIER FINISH

IL CAMPO* FINISH

SERIES 3000' FINISH UMBRIANO' FINISH



8" x 24" x 4" 20cm x 60cm x 10cm SPECIAL ORDER




6" x 24" x 23/4" 15cm x 60cm x7cm or 15cm SPECIAL ORDER



4" x 16" x 4" 4" x 12" x 4' 10cm x 40cm x 10cm SPECIAL ORDER



10cm x 30cm x 10cm SPECIAL ORDER



3" x 12" x 4" 7.5cm x 30cm x 10cm SPECIAL ORDER

	Unit		SqF	t Per		Per E	Bundle	Sol	dier LnFt	Per	Sa	ilor LnFt	per		Units Pe	r		Lbs Per	
Stones & Bundling	Thickness	Bundle	Layer	Section	Stone	Layers	Sections	SqFt	Section	Bundle	SqFt	Section	Bundle	SqFt	Section	Bundle	Layer	Section	Bundle
8" x 24"	4" (10cm)	51.67	10.33	-	1.292	5	-	-	-	-	-	-	-	0.77	-	40	479	-	2,395
6" x 24"	2¾" (7cm)	93.00	11.63	-	0.969	8	-	-	-	-	-	-	-	1.03	-	96	372	-	2,978
6" x 24"	6" (15cm)	46.50	11.63	-	0.969	4	-	-	-	-	-	-	-	1.03	-	48	819	-	3,278
4" x 16"	4" (10cm)	51.67	10.33	-	0.431	5	-	-	-	-	-	-	-	2.32	-	120	469	-	2,345
4" x 12"	4" (10cm)	58.13	11.63	-	0.363	5	-	-	-	-	-	-	-	2.75	-	160	532	-	2,659
3" x 12"	4" (10cm)	63.94	10.66	-	0.242	6	-	1	-	-	-	-	-	4.13	-	264	484	-	2,901

Notes: Sold in full bundles only and is produced and sold on a required, refundable skid. Custom finish and color options are available. Special order - lead time is required, minimum quantities apply. Important: A urethane rubber paver mat must be used to prevent scuffing. All measurements are nominal. Contact Unilock for more information.

Internal Use Only. PMD ON

ENDURACOLOR

RICHCLIFF®

Stocked at Aurora & Elkhorn







PEBBLE TAUPE

PRODUCT TECHNOLOGY

Reala™ Surface Technology

Ultra-realistic textures cast from natural stone, brick and historic cobblestones.

Ultima™ Concrete Technology

This proprietary manufacturing process creates pavers and walls with up to four times the strength of poured concrete.



DAWN MIST





SQUARE 9" x 9" x 2³/₈"



SMALL RECTANGLE 6" x 9" x 23/8" 22.6cm x 22.6cm <u>x 6cm</u> 15cm x 22.6cm x 6cm



	Unit		SqF	t Per		Per B	undle	Sol	dier LnFt	Per	Sa	ilor LnFt	per		Units Per			Lbs Per	
Stones & Bundling	Thickness	Bundle	Layer	Section	Stone	Layers	Sections	SqFt	Section	Bundle	SqFt	Section	Bundle	SqFt	Section	Bundle	Layer	Section	Bundle
Random Bundle		90.30	11.29	-	-	8	-	-	-	-	-	-	134.2	-	-	160	309	-	2,472
_ Large Rectangle	2%" (6cm)	48.10	-	-	0.750	-	-	-	-	-	0.762	-	63.0	1.33	-	64	-	-	-
Square	2¾" (6cm)	18.10	-	-	0.575	-	-	-	-	-	0.775	-	23.7	1.74	-	32	-	-	-
Small Rectangle	2¾" (6cm)	24.10	-	-	0.375	-	-	-	-	-	0.506	-	47.5	2.67	-	64	-	-	-

Notes: Sold in full bundles only and is produced and sold on a required, refundable skid. Important: A urethane rubber paver mat must be used to prevent scuffing. Refer to the Polymeric Sand Best Practices on pages 53 and 56 for Important Notice. All measurements are nominal. Contact Unilock for more information. Internal Use Only. RIC ON

RICHCLIFF® XL

Special Order / Non-Stock





PEBBLE TAUPE

SAVANNAH

SMOKE SHALE



DAWN MIST



30cm x 90cm x 7cm

12" x 36" x 2³/₄"

SPECIAL ORDER



45cm x 90cm x 7cm

18" x 36" x 2³/₄"

SPECIAL ORDER




18" x 36" x 4" 45cm x 90cm x 10cm

SPECIAL ORDER

PRODUCT TECHNOLOGY

Reala™ Surface Technology

Ultra-realistic textures cast from natural stone. brick and historic cobblestones.



	Unit		SqF	t Per		Per B	undle	Sol	dier LnFt	Per	Sa	ilor LnFt	per		Units Per	r		Lbs Per	
Stones & Bundling	Thickness	Bundle	Layer	Section	Stone	Layers	Sections	SqFt	Section	Bundle	SqFt	Section	Bundle	SqFt	Section	Bundle	Layer	Section	Bundle
Ayr Manufacturing																			
12" x 36"	2¾" (7cm)	69.75	8.72	-	2.906	8	-	-	-	-	-	-	-	0.34	-	24	290	-	2,319
18" x 36"	2¾" (7cm)	69.75	8.72	-	4.359	8	-	-	-	-	-	-	-	0.23	-	16	290	-	2,319
18" x 36"	4" (10cm)	43.59	8.72	-	4.359	5	-	-	-	-	-	-	-	0.23	-	10	414	-	2,071

Notes: Special Order - Lead time is required, minimum quantities apply. Sold in full bundles only and is produced and sold on a required, refundable skid. Important: A urethane rubber paver mat must be used to prevent scuffing. Refer to the Polymeric Sand Best Practices on pages 53 and 56 for Important Notice. All measurements are nominal. Contact Unilock for more information.

Internal Use Only. RXL ON

RIVENSTONE™

Stocked at Aurora & Elkhorn



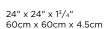
CANYON



Ultra-realistic textures cast from natural stone, brick and historic cobblestones.

BLUESTONE







18" x 24" x 1³/₄" 45cm x 60cm x 4.5cm




 $18" \times 18" \times 1^{3}/_{4}"$ 45cm x 45cm x 4.5cm



12" x 24" x 1³/₄" 30cm x 60cm x 4.5cm



12" x 12" x 1³/₄" 30cm x 30cm x 4.5cm



	Unit		SqF	t Per		Per B	undle	Sol	dier LnFt	Per	Sa	ilor LnFt	per		Units Per			Lbs Per	
Stones & Bundling	Thickness	Bundle	Layer	Section	Stone	Layers	Sections	SqFt	Section	Bundle	SqFt	Section	Bundle	SqFt	Section	Bundle	Layer	Section	Bundle
24" x 24"	1¾" (4.5cm)	72.00	-	-	4.000	-	-	-	-	-	-	-	-	0.25	-	18	-	-	1,353
18" x 24"	13/4" (4.5cm)	54.00	-	-	3.000	-	-	-	-	-	-	-	-	0.33	-	18	-	-	1,038
18" x 18"	13/4" (4.5cm)	81.00	-	-	2.250	-	-	-	-	-	-	-	-	0.44	-	36	-	-	1,526
12" x 24"	13/4" (4.5cm)	36.00	-	-	2.000	-	-	-	-	-	-	-	-	0.50	-	18	-	-	700
12" x 12"	13/4" (4.5cm)	36.00	-	-	1.000	-	-	-	-	-	-	-	-	1.00	-	36	-	-	700

Notes: Sold in full bundles only and is produced and sold on a required, refundable skid. Important: Do not use a vibratory plate compactor for the final compaction. Product is not intended for vehicular applications. All measurements are nominal. Contact Unilock for more information.

SENZO™

Stocked at Aurora & Elkhorn







NUVOLA

PRODUCT TECHNOLOGY

EasyClean™ Stain Resistance

An integral surface protection that allows for easier cleanup of spills when they happen, and before a stain can develop.





CASTANO



CREMO



LARGE SQUARE 16" x 16" x 23/4" 41.6cm x 41.6cm x 7cm 20.8cm x 41.6cm x 7cm 20.8cm x 20.8cm x 7cm

RECTANGLE 8" x 16" x 23/4"

SQUARE 8" x 8" x 23/4"

	Unit		SqF	t Per		Per B	undle	Sol	dier LnFt	Per	Sa	ilor LnFt	per		Units Per	•		Lbs Per	
Stones & Bundling	Thickness	Bundle	Layer	Section	Stone	Layers	Sections	SqFt	Section	Bundle	SqFt	Section	Bundle	SqFt	Section	Bundle	Layer	Section	Bundle
16"x16"	2¾" (7cm)	82.67	10.33	-	1.722	8	-	-	-	-	-	-	-	0.58	-	48	339	-	2,710
8"x16"	2¾" (7cm)	82.67	10.33	-	0.861	8	-	-	-	-	-	-	-	1.16	-	96	339	-	2,710
8"x8"	2¾" (7cm)	82.67	10.33	-	0.431	8	-	-	-	-	-	-	-	2.32	-	192	339	-	2,710

Notes: Sold in full bundles only and is produced and sold on a required, refundable skid. Important: A urethane rubber paver mat must be used to prevent scuffing. Refer to the Polymeric Sand Best Practices on pages 53 and 56 for Important Notice. All measurements are nominal. Contact Unilock for more information.

Internal Use Only. SZO ON

SERIES 3000®

Stocked at Aurora & Elkhorn









MINERAL ICE GREY MOCHA BROWN

ONYX BLACK

GOLDEN TAN





MINERAL ICE GREY **NEW FOR 2016**



24" x 24" x 2³/₄" 60cm x 60cm x 7cm SPECIAL ORDER



24" x 24" x 2" 60cm x 60cm x 5cm SPECIAL ORDER



12" x 24" x 2³/₄" 30cm x 60cm x 7cm SPECIAL ORDER



6" x 24" x 2³/₄" 15cm x 60cm x 7cm SPECIAL ORDER



12" x 12" x 2³/₄" 30cm x 30cm x 7cm SPECIAL ORDER



6" x 12" x 23/4" 15cm x 30cm x 7cm SPECIAL ORDER



6" x 6" x 2³/₄" 15cm x 15cm x 7cm



4" x 8" x 2³/₄" 10cm x 20cm x 7cm



ENDURACOLOR

	Unit		SqF	t Per		Per B	undle	Sol	dier LnFt	Per	Sa	ilor LnFt _l	per		Units Per	•		Lbs Per	
Stones & Bundling	Thickness	Bundle	Layer	Section	Stone	Layers	Sections	SqFt	Section	Bundle	SqFt	Section	Bundle	SqFt	Section	Bundle	Layer	Section	Bundle
24"x24" *	2" (5cm)	77.50	7.75	-	3.875	10	-	1.969	-	39.4	1.969	-	39.4	0.26	-	20	189	-	1,889
24"x24" *	2¾" (7cm)	62.00	7.75	-	3.875	8	-	1.969	-	31.5	1.969	-	31.5	0.26	-	16	258	-	2,062
12"x24" *	2¾" (7cm)	93.04	11.63	-	1.938	8	-	1.969	-	47.2	0.985	-	94.5	0.52	-	48	372	-	2,980
12"x12" *	2¾" (7cm)	93.04	11.63	-	0.969	8	-	0.985	-	94.5	0.985	-	94.5	1.03	-	96	372	-	2,980
6"x24" *	2¾" (7cm)	93.00	11.63	-	0.969	8	-	1.969	-	47.2	0.492	-	189.0	1.03	-	96	372	-	2,978
6"x12" *	2¾" (7cm)	93.04	11.63	-	0.485	8	-	0.985	-	94.5	0.492	-	189.0	2.06	-	192	393	-	3,140
6"x6"	2¾" (7cm)	81.36	10.17	11.62	0.242	8	7	0.492	23.6	165.4	0.492	-	165.4	4.13	48	336	343	392	2,746
4"x8"	2¾" (7cm)	106.11	11.79	17.69	0.218	9	6	0.665	26.6	159.5	-	-	-	4.58	81	486	398	597	3,581

Notes: *Special Order - Lead time is required, minimum quantities apply. Important: A urethane rubber paver mat must be used to prevent scuffing. Refer to the Sealer Best Practices on pages 52 and 56 for Important Notice. All measurements are nominal. Contact Unilock for more information.

Internal Use Only. S3K CH

STONEHENGE®

Stocked at Aurora & Elkhorn







COFFEE CREEK

RIVER

SIERRA







LARGE SQUARE 12 30

RECTANGLE

SMALL SQUARE

12" x 12" x 2 ³ / ₄ " 30cm x 30cm x 7cn		2" x 2 ³ / ₄ x 30cm			6" x 2°/ n x 15cn							1				/		1	J
	Unit		SqF	t Per		Per B	Bundle	Sol	dier LnFt	Per	Sa	ilor LnFt	per		Units Pe	r		Lbs Per	
Stones & Bundling	Thickness	Bundle	Layer	Section	Stone	Layers	Sections	SqFt	Section	Bundle	SqFt	Section	Bundle	SqFt	Section	Bundle	Layer	Section	Bundle
Large Square	2 ³ / ₄ " (7cm)	93.04	11.63	23.26	0.969	8	4	0.985	23.6	94.5	-	-	-	1.03	24	96	373	745	2.980
Rectangle	23/4" (7cm)	93.04	11.63	23.26	0.485	8	4	0.985	23.6	94.5	-	-	-	2.06	48	192	373	745	2,980
Small Square	2¾" (7cm)	93.04	11.63	11.63	0.242	8	8	0.492	23.6	189.0	-	-	-	4.13	48	384	373	373	2,980

Notes: Important: A urethane rubber paver mat must be used to prevent scuffing. All measurements are nominal. Contact Unilock for more information.

Internal Use Only. STH CH

ENDURACOLOR

THORNBURY™



Stocked at Aurora, Elkhorn & Marengo





ALPINE GREY

BAVARIAN BLEND

SYCAMORE



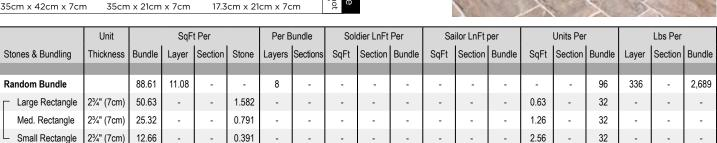




LARGE RECTANGLE 13¾" x 16½" x 2¾"

MEDIUM RECTANGLE 13¾" x 8¼" x 2¾" 35cm x 21cm x 7cm

SMALL RECTANGLE 6%" x 81/4" x 23/4'



Notes: Sold in full bundles only and is produced and sold on a required, refundable skid. Important: A urethane rubber paver mat must be used to prevent scuffing. For permeable installations, Unilock recommends using Easy-Pro™ or granite chips for joint filler. All measurements are nominal. Contact Unilock for more information.







PRODUCT TECHNOLOGY

Reala™ Surface Technology

Ultra-realistic textures cast from natural stone, brick and historic cobblestones.



SAHARA







24" x 24" x 13/4" 60cm x 60cm x 4.5cm 45cm x 60cm x 4.5cm 30cm x 60cm x 4.5cm

18" x 24" x 1³/₄"

12" x 24" x 1³/₄"

																	_		
	Unit		SqF	t Per		Per B	undle	Sol	dier LnFt	Per	Sa	ilor LnFt	per		Units Pe	r		Lbs Per	
Stones & Bundling	Thickness	Bundle	Layer	Section	Stone	Layers	Sections	SqFt	Section	Bundle	SqFt	Section	Bundle	SqFt	Section	Bundle	Unit	Section	Bundle
24"x24"	1¾" (4.5cm)	72.00	-	-	4.00	-	-	-	-	-	-	-	-	0.25	-	18	75	-	1,353
18"x24"	1¾" (4.5cm)	54.00	-	-	3.00	-	-	-	-	-	-	-	-	0.33	-	18	58	-	1,038
12"x24"	13/4" (4.5cm)	36.00	-	-	2.00	-	-	-	-	-	-	-	-	0.50	-	18	39	-	700

Notes: Sold in full bundles only and is produced and sold on a required, refundable skid. Important: Do not use a vibratory plate compactor for the final compaction. Product is not intended for vehicular applications. All measurements are nominal. Contact Unilock for more information.

Internal Use Only. TOR CH

ENDURACOLOR

TOWN HALL™



Stocked at Aurora & Elkhorn









BURGUNDY RED

BURNT CLAY

OLD OAK

3 COLOR BLEND Blended on Site









BASALT

HERITAGE RED

HERITAGE CLAY

HERITAGE 2 COLOR BLEND

Blended on Site



STANDARD 4" x 93/4" x 23/4" 10cm x 25cm x 7cm

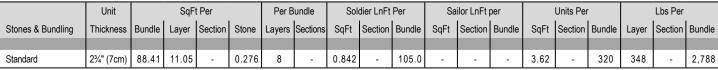
PRODUCT TECHNOLOGY

Reala™ Surface Technology

Ultra-realistic textures cast from natural stone, brick and historic cobblestones.

Ultima™ Concrete Technology

This proprietary manufacturing process creates pavers and walls with up to four times the strength of poured concrete.




Notes: Sold in full bundles only and is produced and sold on a required, refundable skid. Important: A urethane rubber paver mat must be used to prevent scuffing. For permeable installations, Unilock recommends using Easy-Pro" or granite chips for joint filler. For traditional applications, refer to the Polymeric Sand Best Practices on pages 53 and 56 for Important Notice. All measurements are nominal. Contact Unilock for more information.



Product has been discontinued. Limited stock remaining - call for availability.

Special Order / Non-Stock





	Unit		SqF	t Per		Per B	undle	Sol	dier LnFt	Per	Sa	ilor LnFt	per		Units Per	•		Lbs Per	
Stones & Bundling	Thickness	Bundle	Layer	Section	Stone	Layers	Sections	SqFt	Section	Bundle	SqFt	Section	Bundle	SqFt	Section	Bundle	Layer	Section	Bundle
Random Bundle		82.52	10.31	-	-	8	-	-	-	-	-	-	-	-	-	64	-	-	2,474
	2¾" (7cm)	-	-	-	1.49	-	-	-	-	-	-	-	-	0.72	-	32	-	-	-
└ B Units	2¾" (7cm)	-	-	-	1.08	-	-	-	-	-	-	-	-	1.00	-	32	-	-	-

Notes: Special Order - Lead time is required, minimum quantities apply. Sold in full bundles only and is produced and sold on a required, refundable skid. Important: A urethane rubber paver mat must be used to prevent scuffing. All measurements are nominal. Contact Unilock for more information.

Internal Use Only. TRV CH

TURFSTONE™ (



Stocked at Aurora, Elkhorn & Marengo



NATURAL



STANDARD 16" x 24" x 3¹/₈" 40cm x 60cm x 8cm



	Unit		SqF	t Per		Per B	undle	Sol	dier LnFt	Per	Sa	ilor LnFt ¡	per		Units Per			Lbs Per	
Stones & Bundling	Thickness	Bundle	Layer	Section	Stone	Layers	Sections	SqFt	Section	Bundle	SqFt	Section	Bundle	SqFt	Section	Bundle	Layer	Section	Bundle
Standard	31/8" (8cm)	80.00	10.00	-	2.50	8	-	1.905	-	42.0	-	-	-	0.40	-	32	249	-	1,995

Notes: Sold in full bundles only and is produced and sold on a required, refundable skid. All measurements are nominal. Contact Unilock for more information.

Internal Use Only. TFS CH

UMBRIANO®

Stocked at Aurora & Elkhorn







AUTUMN SUNSET

MIDNIGHT SKY

SUMMER WHEAT

WINTER MARVEL

ARTLINE SIZES AVAILABLE, SEE PAGE 3



PRODUCT TECHNOLOGY

EasyClean™ Stain Resistance

An integral surface protection that allows for easier cleanup of spills when they happen, and before a stain can develop.

A proprietary technology that disperses color randomly for a natural, granite-like appearance.







12" x 24" x 2¾" 30cm x 60cm x 7cm



16" x 16" x 23/4" 40cm x 40cm x 7cm



8" x 16" x 23/4" 20cm x 40cm x 7cm



8" x 8" x 2¾" 20cm x 20cm x 7cm

NEW FOR 2016



LARGE RECTANGLE 21" x 14" x 23%" 52.5cm x 35cm x 6cm



SQUARE 14" x 14" x 23%" 35cm x 35cm x 6cm



SMALL RECTANGLE $7" \times 14" \times 2\%"$ 17.5cm x 35cm x 6cm

ndividual units cann be sold separately

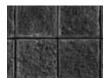


	Unit		SqF	t Per		Per B	undle	Sol	dier LnFt	Per	Sa	ilor LnFt _l	per		Units Per	ſ		Lbs Per	
Stones & Bundling	Thickness	Bundle	Layer	Section	Stone	Layers	Sections	SqFt	Section	Bundle	SqFt	Section	Bundle	SqFt	Section	Bundle	Layer	Section	Bundle
24" x 24"	2¾" (7cm)	62.00	7.75	-	3.875	8	-	1.969	-	31.5	1.969	-	31.5	0.26	-	16	258	-	2,062
12" x 24"	2¾" (7cm)	93.00	11.63	-	1.938	8	-	1.969	-	47.2	0.984	-	94.5	0.52	-	48	393	-	3,142
16 x 16"	2¾" (7cm)	82.67	10.33	-	1.722	8	-	1.312	-	63.0	1.312	-	63.0	0.58	-	48	331	-	2,647
8" x 16"	2¾" (7cm)	82.67	10.33	-	0.861	8	-	1.312	-	63.0	0.656	-	126.0	1.16	-	96	331	-	2,647
8" x 8"	2¾" (7cm)	82.67	10.33	-	0.431	8	-	0.656	-	126.0	0.656	-	126.0	2.32	-	192	331	-	2,647
6cm Random Bndl		94.20	10.47	-	-	9	-	-	-	69.1	-	-	-	-	-	-	287	-	2,584
Large Rectangle	2%" (6cm)	-	-	-	2.089	-	-	1.768	-	21.3	-	-	-	0.48	-	18	-	-	-
Square	2%" (6cm)	-	-	-	1.391	-	-	1.179	-	31.8	-	-	-	0.72	-	27	-	-	-
Small Rectangle	2%" (6cm)	-	-	-	0.698	-	-	1.181	-	15.9	-	-	-	1.43	-	27	-	-	-

Notes: Umbriano 24" and 6cm Random Bundle pavers are not suitable for vehicular applications. Sold in full bundles only and is produced and sold on a required, refundable skid. Important: A urethane rubber paver mat must be used to prevent scuffing. Refer to the Polymeric Sand Best Practices on pages 53 and 56 for Important Notice. All measurements are nominal. Contact Unilock for more information.

UNIGRANITE®


Stocked at Aurora & Elkhorn



DARK CHARCOAL



SMALL SQUARE 4" x 4" x 2³/₄" 10cm x 10cm x 7cm



	Unit		SqF	t Per		Per B	undle	Sol	dier LnFt	Per	Sa	ilor LnFt _l	per		Units Per			Lbs Per	
Stones & Bundling	Thickness	Bundle	Layer	Section	Stone	Layers	Sections	SqFt	Section	Bundle	SqFt	Section	Bundle	SqFt	Section	Bundle	Layer	Section	Bundle
Small Square	2¾" (7cm)	110.70*	-	13.84*	0.110*		8	0.335	41.3	330.7		-	-	9.11*	126	1,008*	-	443	3,545

Notes: *After splitting. Dimensions may vary up to 1/4" due to the unique manufacturing method. Instead of a split finish, Unigranite* can be cut and sealed to provide a Terrazzo-like finish. Refer to the Sealer Best Practices on pages 52 and 56 for Important Notice. All measurements are nominal. Contact Unilock for more information.

YORKSTONE™

Stocked at Aurora & Elkhorn



HONEY GOLD

IRON RIVER

PRODUCT TECHNOLOGY

Reala™ Surface Technology

Ultra-realistic textures cast from natural stone, brick and historic cobblestones.



24" x 24" x 1³/₄" 60cm x 60cm x 4.5cm



18" x 24" x 1³/₄" 45cm x 60cm x 4.5cm



12" x 24" x 1³/₄" 30cm x 60cm x 4.5cm



	Unit		SqF	t Per		Per B	undle	Sol	dier LnFt	Per	Sa	ilor LnFt	per		Units Per	•		Lbs Per	
Stones & Bundling	Thickness	Bundle	Layer	Section	Stone	Layers	Sections	SqFt	Section	Bundle	SqFt	Section	Bundle	SqFt	Section	Bundle	Layer	Section	Bundle
24" x 24"	1¾" (4.5cm)	72.00	-	-	4.00	-	-	-	-	-	-	-	-	0.25	-	18	-	-	1,353
18" x 24"	13/4" (4.5cm)	54.00	-	-	3.00	-	-	-	-	-	-	-	-	0.33	-	18	-	-	1,038
12" x 24"	1¾" (4.5cm)	36.00	-	-	2.00	-	-	-	-	-	-	-	-	0.50	-	18	-	-	700

Notes: Sold in full bundles only and is produced and sold on a required, refundable skid. Important: Do not use a vibratory plate compactor for the final compaction. Product is not intended for vehicular applications. All measurements are nominal. Contact Unilock for more information.

Internal Use Only. YST CH





GRANITE
NEW FOR 2016

SIERRA
NEW FOR 2016







SQUARE 10" x 10" x 2¾" 25.4cm x 25.4cm x 7cm



RECTANGLE 5" x 10" x 2³/₄" 12.7cm x 25.4cm x 7cm

Random Bundle
Individual units cannot
be sold separately





RECTANGLE 5" x 10" x 2³/₄" 12.7cm x 25.4cm x 7cm

	Unit		SqF	t Per		Per B	undle	Sol	dier LnFt	Per	Sa	ilor LnFt	per		Units Per	r		Lbs Per	
Stones & Bundling	Thickness	Bundle	Layer	Section	Stone	Layers	Sections	SqFt	Section	Bundle	SqFt	Section	Bundle	SqFt	Section	Bundle	Layer	Section	Bundle
Random Bundle	-	94.19	11.77	-	-	8	-	-	-	-	-	-	-	-	-	160	367	-	2,937
_ Large Rectangle	2¾" (7cm)	-	-	-	1.009	-	-	-	-	-	-	-	-	0.99	-	32	-	-	-
Square	2¾" (7cm)	-	-	-	0.673	-	-	-	-	-	-	-	-	1.49	-	56	-	-	-
Rectangle	2¾" (7cm)	-	-	-	0.336	-	-	-	-	-	-	-	-	2.97	-	72	-	-	-
Rectangle	2¾" (7cm)	94.19	11.77	-	0.336	8	-	-	-	-	-	-	-	2.97	-	280	360	-	2,884

Notes: Sold in full bundles only and is produced and sold on a required, refundable skid. Important: A urethane rubber paver mat must be used to prevent scuffing. Third color of Westport will be determined. All measurements are nominal. Contact Unilock for more information.

Internal Use Only. WPT CH

BELMURO™ WALL

Stocked at Aurora & Elkhorn









AUTUMN SUNSET

MIDNIGHT SKY

SUMMER WHEAT

WINTER MARVEL

PRODUCT TECHNOLOGY

EasyClean™ Stain Resistance

An integral surface protection that allows for easier cleanup of spills when they happen, and before a stain can develop.

ColorFusion™

A proprietary technology that disperses color randomly for a natural, granite-like appearance.







HALF UNIT 10" x 10" x 6½" 25.2cm x 25.2cm x 16.5cm



CORNER UNIT 20" x 10" x 6½" 50.5cm x 25.2cm x 16.5cm



HALF CORNER UNIT 10" x 10" x 6½" 25.2cm x 25.2cm x 16.5cm



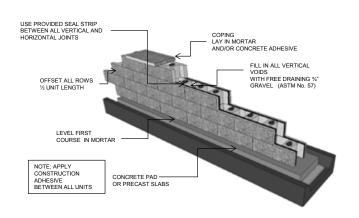
	Face F	eet Per	Linear F	eet Per	Units	Per	Per B	undle	Lbs	Per
Stones & Bundling	Bundle	Unit	Bundle	Unit	Bundle	Face Feet	Layers	Sections	Unit	Bundle
Full Unit	21.31	0.888	-	-	24	1.13	-	-	63	1,503
Half Unit	10.65	0.444	-	-	24	2.25	-	-	31	747
Corner Unit	31.41	1.309	-	-	24	0.76	-	-	73	1,741
Half Corner Unit	21.07	0.878	-	-	24	1.14	-	-	41	985

Notes: **Sold in full bundles only and is produced and sold on a required, refundable skid**. Colors shown should be used only as a guide. Colors should always be chosen from actual samples. For coping options we recommend Ledgestone (page 32) or Natural Stone (page 14). All measurements are nominal.

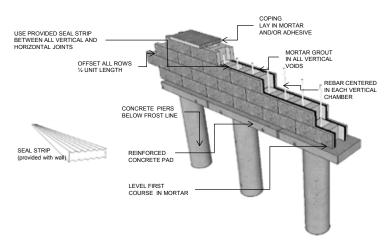
The Belmuro blocks are factory-produced concrete elements featuring two chambers arranged in a row. Any wall over 39" in height may be subject to permit requirements and engineering analysis. Always consult with your local authorities before beginning your project. As a rule of thumb, walls 2' high or less require a shallow excavation; otherwise you will require a deep excavation or the implementation of concrete piers (Sono tubes). This system should only be installed by trained, professional contractors to ensure a safe, consistent, reliable system that will be long-lasting. Contact Unilock for more information.

Internal Use Only. BLM ON

FOR WALLS UNDER 28 INCHES IN HEIGHT



FOR WALLS 28 TO 39 INCHES IN HEIGHT



BRUSSELS DIMENSIONAL STONE®

Stocked at Aurora & Elkhorn









COFFEE CREEK

LIMESTONE

PRAIRIE

SANDSTONE



SIERRA





10cm x 20cm x 30cm

SMALL TAPERED UNIT 9" x 4" x 8" 22.9 x 10cm x 20cm

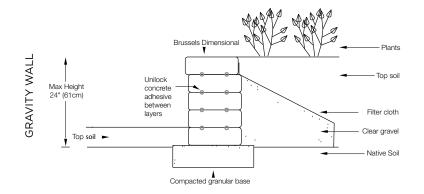
Small Tapered Units are only sold in Coffee Creek, Sandstone and Sierra colors.



	Face F	eet Per	Linear F	eet Per	Units	s Per	Per B	undle	Lbs	Per
Stones & Bundling	Bundle	Unit	Bundle	Unit	Bundle	Face Feet	Layers	Sections	Unit	Bundle
Standard	32.00	0.333	63.36	0.660	96	3.00	6	4	28	2,688
Small Tapered	36.00	0.250	108.00	0.750	144	4.00	6	-	19	2,730

Notes: Maximum height is 24" (under optimum conditions). *Based on 12" deep wall coverage = 21.4 sqft per bundle. Based on an 8" deep wall coverage = 32 sqft per bundle. Ledgestone, Brussels XL, 6" x 12" Fullnose, or Stonehenge 12" x 12" complement as a possible coping unit. Small tapered units are sold in full bundles only. All measurements are nominal. Contact Unilock for more information.

Internal Use Only. BDS CH



SUNSET FIREPIT KITS

Available with or without grill in the following colors:



Sandstone

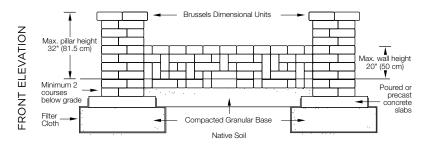
Sierra



ROUND

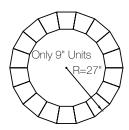


SQUARE



All joints must be adhered with Unilock Concrete Adhesive. Base preparation may vary according to soil and climate conditions.

Cross sections are examples and must not be used for construction.



To enlarge the radius for planters and walls, simply 'gap' the back to make the desire radius. (You will not see the gaps because they are against the backfill.) Be sure to use filter fabric between the wall and the backfill. (See Tech Guide for complete instructions.)

BRUSSELS FULLNOSE™

Stocked at Aurora & Elkhorn







COFFEE CREEK

LIMESTONE

PRAIRIE








SANDSTONE

SIERRA

STANDARD 6" x 12" x 2³/₄" 15cm x 30.5cm x 7cm



	Unit		SqF	t Per		Per B	undle	Sol	dier LnFt	Per	Sa	ilor LnFt	per		Units Per			Lbs Per	
Stones & Bundling	Thickness	Bundle	Layer	Section	Stone	Layers	Sections	SqFt	Section	Bundle	SqFt	Section	Bundle	SqFt	Section	Bundle	Layer	Section	Bundle
Standard	2¾" (7cm)	96.00	12	24.00	0.50	8	4	1.016	24	94.5	-	-	-	2.00	48	192	364	728	2,913

Notes: Can be used for wall coping, step treads, mantels for outdoor fireplaces and other detailed edge applications, or adhered to pool edge using Unilock Concrete Adhesive, or with mortar. Always observe proper construction techniques when adhering pavers to a surface. Consult your local pool contractors for installation specifics. All measurements are nominal. Contact Unilock for more information.

Internal Use Only. BFN CH

6" X 12" FULLNOSE

Stocked at Aurora & Elkhorn







COFFEE CREEK

LIMESTONE

PRAIRIE







SANDSTONE

SIERRA

6" x 12" FULLNOSE 6" x 12" x 2³/₄" 15cm x 30.5cm x 7cm

	Unit		SqF	t Per		Per B	undle	Sol	dier LnFt	Per	Sa	ilor LnFt p	per		Units Per			Lbs Per	
Stones & Bundling	Thickness	Bundle	Layer	Section	Stone	Layers	Sections	SqFt	Section	Bundle	SqFt	Section	Bundle	SqFt	Section	Bundle	Layer	Section	Bundle
6" x 12" Fullnose	2¾" (7cm)	96.00	12	-	0.50	8	-	1.016	-	94.5	•	-	-	2.00	-	192	364	-	2982

Notes: **Sold in full bundles only.** Can be used for wall coping, step treads, mantels for outdoor fireplaces and other detailed edge applications, or adhered to pool edge using Unilock Concrete Adhesive, or with mortar. Always observe proper construction techniques when adhering pavers to a surface. Consult your local pool contractors for installation specifics. All measurements are nominal. Contact Unilock for more information.

Internal Use Only. BFN CH



NATURAL



STANDARD 72" x 12" x 24" 183cm x 30cm x 60cm SPECIAL ORDER



CORNER 90° 60" x 12" x 24" 152cm x 30cm x 60cm SPECIAL ORDER (Right Corner Shown)



COPING 72" x 12" x 24" 183cm x 30cm x 60cm SPECIAL ORDER



CLOSED-END COPING 72" x 12" x 24" 183cm x 30cm x 60cm SPECIAL ORDER



TIE-BACK 72" x 12" x 24" 183cm x 30cm x 60cm SPECIAL ORDER



1/2 COPING 36" x 12" x 24" 91.5cm x 30cm x 60cm SPECIAL ORDER



CORNER 45°
60" x 12" x 24"
152cm x 30cm x 60cm
SPECIAL ORDER
(Right Corner Shown)



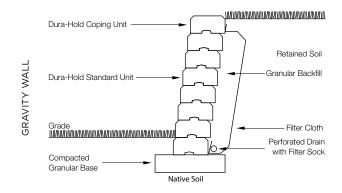
1/2 STANDARD 36" x 12" x 24" 91.5cm x 30cm x 60cm SPECIAL ORDER

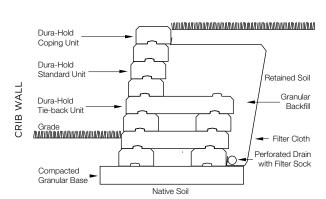


	Face F	eet Per	Linear F	eet Per	Unit	s Per	Per B	undle	Lbs	Per
Stones & Bundling	Bundle	Unit	Bundle	Unit	Bundle	Face Feet	Layers	Sections	Unit	Bundle
Coping Closed End 72"	-	6.024	-	6.024	-	0.17	-	-	1,560	-
Half Coping	-	3.003	-	3.003	-	0.33	-	-	780	-
Corner 45° Right	-	7.042	-	7.042	-	0.14	-	-	1,480	-
Corner 90° Right	-	7.042	-	7.042	-	0.14	-	-	1,320	-
Coping 72"	-	6.024	-	6.024	-	0.17	-	-	1,560	-
Wall Half	-	3.003	-	3.003	-	0.33	-	-	800	-
Wall Standard	-	6.024	-	6.024	-	0.17	-	-	1,680	-
Wall Tieback	-	2.000	-	2.000	-	0.50	-	-	1,660	-

Notes: Special Order - Lead time is required, minimum quantities apply. **Sold in full bundles only.** *Closed-end coping units are available and are closed on both ends so that they may be used as lefts or rights. Tie-back units are reinforced with steel. 1/2 Standard units are slightly tapered and can be used to create a 45 foot radius. Refer to terms and conditions for placement rates. Unilock, through Risi Stone Systems International, can provide preliminary site engineering for most commercial projects. Soils information, site drawings, and loading requirements are some of the information details required in order to provide this preliminary site engineering. All measurements are nominal. Contact Unilock for more information.

Internal Use Only. DH1 ON





Cross sections are examples and must not be used for construction.

ESTATE WALL®

Stocked at Aurora & Elkhorn



PRAIRIE

COPING

RIVER



SANDSTONE



COFFEE CREEK

FIELDSTONE



 $12^{1}/_{2}$ " (9 $^{1}/_{2}$ ") x 3" x 12"

32(24)cm x 7.5cm x 30cm

6" CORNER 12¹/₂" x 6" x 9" 32cm x 15cm x 23cm



3" CORNER 12¹/₂" x 3" x 9" 32cm x 7.5cm x 23cm



6" LARGE UNIT 15" (12¹/₂") x 6" x 9" 38(32)cm x 15cm x 23cm



6" MEDIUM UNIT 12¹/₂" (10") x 6" x 9" 32(25)cm x 15cm x 23cm



6" SMALL UNIT 10" (7¹/₂") x 6" x 9" 25(19)cm x 15cm x 23cm



3" LARGE UNIT 15" (12¹/₂") x 3" x 9" 38(32)cm x 7.5cm x 23cm



3" MEDIUM UNIT 12¹/₂" (10") x 3" x 9" 32(25)cm x 7.5cm x 23cm



3" SMALL UNIT 10" (7¹/₂") x 3" x 9" 25(19)cm x 7.5cm x 23cm

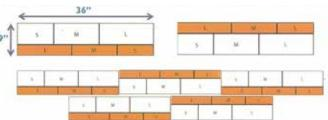
3" Random Bundle

	Face F	eet Per	Linear F	eet Per	Units	s Per	Per B	undle	Lbs	Per
Stones & Bundling	Bundle	Unit	Bundle	Unit	Bundle	Face Feet	Layers	Sections	Unit	Bundle
Coping	18.75	0.260	66.00	0.917	72	3.84	8	3	33	2,392
6" Corner	20.83	0.521	41.60	1.040	40	1.92	5	4	54	2,179
3" Corner	18.75	0.260	62.64	0.870	64	3.84	8	4	33	2,410
6" Random Bundle	31.26	-	62.30	-	60	-	5	4	-	2,926
─ 6" Large Unit	12.50	0.625	24.92	1.246	20	1.60	-	-	59	-
6" Medium Unit	10.42	0.521	20.98	1.049	20	1.92	-	-	49	-
└ 6" Small Unit	8.34	0.417	16.40	0.820	20	2.40	-	-	39	-
3" Random Bundle	25	-	99.68	-	96	-	8	4	-	2,209
┌ 3" Large Unit	10.02	0.313	39.87	1.246	32	3.19	-	-	29.5	-
3" Medium Unit	8.32	0.260	33.57	1.049	32	3.85	-	-	20	-
3" Small Unit	6.66	0.208	26.24	0.820	32	4.80	-	-	19.5	-

Notes: 3" and 6" random wall bundles have convertible large units that can be used for corners or ending seat walls. End caps not sold separately. Ledgestone", Olde Quarry Coping, Brussels Block XL, Brussels Fullnose", 6" x 12" Fullnose or Stonehenge 12" x 12" complement as a possible coping. All measurements are nominal. Contact Unilock for more information.

Internal Use Only. EWL CH

RETAINING WALL PATTERNS

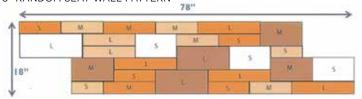


For more information please consult the Estate Wall installation booklet.

Minimum Outside Radius = 48" Maximum height for vertical installation - 21" (Under optimum conditions)

This pattern is a 66% mix of 6" and 33% of 3".

6" & 3" RANDOM SEAT WALL PATTERN



LEDGESTONE™ PILLAR CAPS, STEPS & COPING

Stocked at Aurora, Elkhorn & Marengo







BLUE

BUFF

GREY



PILLAR CAP 24" x 24" x 4" 61cm x 61cm x 10cm



FULLNOSE UNIT 12" x 24" x 1³/₄" 30.5cm x 61cm x 4.5cm



CLOSED-END COPING 12" \times 24" \times 2 3 /4" 30.5cm \times 61cm \times 7.5cm



COPING UNIT 12" x 24" x 2³/₄" 30.5cm x 61cm x 7.5cm



36" LEDGESTONE STEP 36" x 18" x 6" 91.4cm x 45.7cm x 15.2cm Buff & Grey Only



48" LEDGESTONE STEP 48" x 24" x 6" 122cm x 61cm x 15.2cm Buff & Grey Only



72" LEDGESTONE STEP 72" x 24" x 6" 183cm x 61cm x 15.2cm Buff & Grey Only





	Face F	eet Per	Linear F	eet Per	Units	s Per	Per B	undle	Lbs	Per
Stones & Bundling	Bundle	Unit	Bundle	Unit	Bundle	Face Feet	Layers	Sections	Unit	Bundle
Pillar Cap 24" x 24"	-	-	-	-	5	-	-	-	159	795
Fullnose Coping Unit	-	-	32.00	2.00	16	-	-	-	42	667
Closed End Coping Unit	-	-	24.00	2.00	12	-	-	-	66	796
Coping Unit	-	-	24.00	2.00	12	-	-	-	64	772
Ledgestone Step 36"	-	-	9.00	3.00	3	-	-	-	327	982
Ledgestone Step 48"	-	-	12.00	4.00	3	-	-	-	574	1,721
Ledgestone Step 72"	-	-	18.00	6.00	3	-	-	-	860	2,581

Notes: Sold in full bundles only and is produced and sold on a required, refundable skid. Coping is rock faced on the front and the back; Closed-end coping and steps are rock faced on three sides. See page 46 for caulk information. 28¹/₂" Pillar Caps are also available and are referred to as Lineo Pillar Cap, see page 33 for packaging information. 28¹/₂" Pillar Caps and Ledgestone Steps are only available in Buff & Grey. All measurements are nominal. Contact Unilock for more information.

Internal Use Only. LDG CH

LINEO™ DIMENSIONAL STONE

Stocked at Aurora & Elkhorn







SANDALWOOD NEW FOR 2016



SIERRA



PILLAR UNIT 16" X 4" X 8" 40cm X 10cm X 20cm



LINEO PILLAR CAP 28½" x 28½" x 4" 72cm x 72cm x 10cm Buff & Grey Only NEW FOR 2016

For Lineo Pillars, Unilock recommends using $28^1\!/_2$ " Pillar Cap for a refined look. See page 32 for Buff and Grey color swatches.



XL RECTANGLE 24" x 4" x 8" 60cm x 10cm x 20cm



LARGE RECTANGLE 20" x 4" x 8" 50cm x 10cm x 20cm



RECTANGLE 16" x 4" x 8" 40cm x 10cm x 20cm



SMALL RECTANGLE 12" x 4" x 8" 30cm x 10cm x 20cm





	Face F	eet Per	Linear F	eet Per	Unit	Per	Per B	undle	Lbs	Per
Stones & Bundling	Bundle	Unit	Bundle	Unit	Bundle	Face Feet	Layers	Sections	Unit	Bundle
Pillar Unit	47.81	0.664	95.10	1.321	72	1.51	3	-	39	2,837
Lineo Pillar Cap 281/2" x 281/2"	-	-	-	-	5	-	-	-	302	1,510
Random Bundle	31.91	-	95.00	-	63	-	3	-	-	2,845
	11.95	0.664	35.60	1.98	18	1.51	-	-	-	-
Large Rectangle	8.31	0.554	24.70	1.65	15	1.81	-	-	-	-
Rectangle	6.66	0.444	19.80	1.32	15	2.25	-	-	-	-
Small Rectangle	4.99	0.333	14.90	0.99	15	3.00	-	-	-	-

Notes: Sold in full bundles only and is produced and sold on a required, refundable skid. 281/2" Pillar Caps are sold by the full bundle only. Spacing strips are shipped with random wall bundles to create even spacing between units. Ledgestone", Unilock Natural Stone or 6"x12" Fullnose complement as possible coping options. All measurements are nominal. Contact Unilock for more information.

Internal Use Only. LDS CH

OLDE QUARRY®

Stocked at Aurora & Elkhorn



COFFEE CREEK

PRAIRIE



RIVER



SANDSTONE

SIERRA

FIELDSTONE NEW FOR 2016

CORNER 41/2" x 9" x 12" 11cm x 23cm x 30cm 30.5cm (23cm) x 7.5cm x 30.5cm

COPING UNIT 12" (9") x 3" x 12"

15" UNIT 15" (12") x $4^1/_2$ " x 9" 38cm (30.5cm) x 11.5cm x 23cm



12" UNIT 12" (9") x $4^{1}/_{2}$ " x 9" 30.5cm (15cm) x 11.5cm x 23cm



9" UNIT 9" (6") x $4^{1}/_{2}$ " x 9" 23cm (15cm) x 11.5cm x 23cm

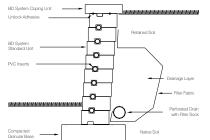
Bundle



	Face F	eet Per	Linear F	eet Per	Units	s Per	Per B	undle	Lbs	Per
Stones & Bundling	Bundle	Unit	Bundle	Unit	Bundle	Face Feet	Layers	Sections	Unit	Bundle
Coping Unit	24.00	0.250	96.00	1.000	96	4.00	-	4	32	3,039
Corner Unit	30.89	0.386	82.40	1.030	80	2.59	-	4	39	3,150
Wall Bundle	33.75	-	90	-	90	-	-	5	-	2,867
┌ 15" Unit	14.07	0.469	37.38	1.246	30	2.13	-	-	44	-
12" Unit	11.25	0.375	30.00	1.000	30	2.67	-	-	34	-
└ 9" Unit	8.43	0.281	22.62	0.754	30	3.56	-	-	24	-

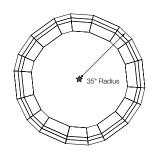
Notes: Structural retaining walls greater than 2' high require professional engineering. Connector units provided with every bundle upon request. Use plastic connectors on set-back walls. Ledgestone $^{\circ}$, Olde Quarry Coping, Brussels Block XL, Brussels Fullnose $^{\circ}$, $6'' \times 12''$ Fullnose or Stonehenge $^{\circ}$ 12" \times 12" complement as a possible coping. All measurements are nominal. Contact Unilock for more information.

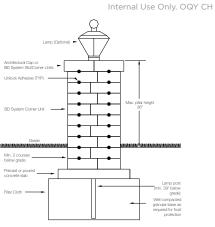
VERTICAL WALL SET BACK &



Maximum height for vertical Installation: 27-31.5"

(Under optimum conditions)





Cross sections are examples and must not be used for construction.

OLDE QUARRY RADIUS CHART

Radius achieved	using only the tapered	units from a "rand	om bundle"									
Radius (inches)	35"	27"	35"	47"	32"	37"	42"					
Unit sequence	9", 12", 15" only 9" units only 12" units only 15" units 9", 12" etc. 9", 15" etc.											
	uses all units in bundle	Note: These sequ	uences will have le	eft over units. Plar	n to use the left ov	er units in other p	arts of the project.					

GRAVITY WALL

PISA2®

Stocked at Aurora & Elkhorn





NEVADA

TAPERED

8" x 6" x 12"

SIERRA





20cm x 15cm x 30cm



CORNER 12" x 6" x 8" 30cm x 15cm x 20cm



12" COPING 12" x 3" x 12" 30cm x 7.5cm x 30cm



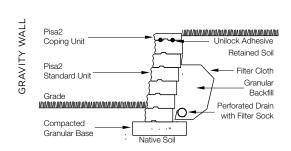
XL WALL 16 x 6 x 12" 40cm x 15cm x 30cm **NEW FOR 2016**

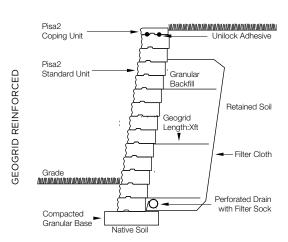


	Face F	eet Per	Linear F	eet Per	Dbl Ur	its Per	Per B	undle	Lbs	Per
Stones & Bundling	Bundle	Dbl Unit	Bundle	Dbl Unit	Bundle	Face Feet	Layers	Sections	Dbl Unit	Bundle
Corner Unit	30.00	1.667	-	-	18	0.60	3	6	112	2,008
Tapered	20.00	0.667	40.00	1.333	30	1.50	3	2	80	2,393
XL Wall - Single Unit	21.33	0.667*	42.67	1.333*	32*	1.50*	4	-	77*	2,501
12" Coping	21.00	0.500	84.00	2.000	42	2.00	7	2	68	2,875

Notes: "XL Wall units are single units and are sold in full bundles only and is produced and sold on a required, refundable skid. When purchased by the full bundle, Corner Units are produced and sold on a requied, refunabled skid. 12" Coping bundle has 16 units of closed-end coping (8 left and 8 right). Closed-end 12" coping not sold separately. Maximum height - 36" (under optimum conditions). Higher walls can be achieved using geogrid reinforcement. The set back on Pisa2 wall is ¾" every course or 1 ½" every 2 courses. Tapered units will allow for a minimum 5' radius. Soils information, site drawings, and loading requirements are some of the information details required in order to provide this preliminary site engineering. Walls greater than 4' in height require professional engineering. Tapered Units allow for a minimum 5' Radius. All measurements are nominal. Contact Unilock for more information.

Internal Use Only. PS2 CH





Cross sections are examples and must not be used for construction.

RIVERCREST® WALL

Stocked at Aurora & Elkhorn





COASTAL SLATE



BUFF

PRODUCT TECHNOLOGY

Reala™ Surface Technology

Ultra-realistic textures cast from natural stone, brick and historic cobblestones.



COPING 22" x 11" x 21/4" 56cm x 28cm x 6cm



JUMPER CORNER UNIT 12" X 9-10" X 41/2" 31cm x 23-25cm x 11.4cm



LONG CORNER UNIT 12" x 9-10" x 21/4" 31cm x 23-25cm x 6cm



SHORT CORNER UNIT 10" x 9-10" x 21/4" 25cm x 23-25cm x 6cm





STANDARD UNIT 1 8" x 9-10" x 21/4" 20cm x 23-25cm x 6cm



STANDARD UNIT 2 12" x 9-10" x 21/4" 31cm x 23-25cm x 6cm



STANDARD UNIT 3 12" x 9-10" x 21/4" 31cm x 23-25cm x 6cm



STANDARD UNIT 4 17" x 9-10" x 21/4" 42.5cm x 23-25cm x 6cm



PILLAR UNIT 20" x 20" x 41/2" 50cm x 50cm x 11.4cm



JUMPER UNIT 1 8" x 9-10" x 4¹/₂" 20cm x 23-25cm x 11.4cm



JUMPER UNIT 2 12" x 9-10" x 4¹/₂" 31cm x 23-25cm x 11.4cm



JUMPER UNIT 3 12" x 9-10" x 4¹/₂" 31cm x 23-25cm x 11.4cm



JUMPER UNIT 4 17" x 9-10" x 41/2" 42.5cm x 23-25cm x 11.4cm

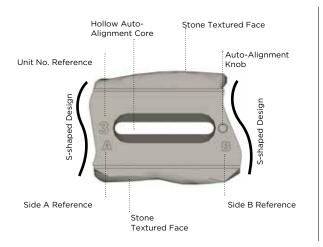


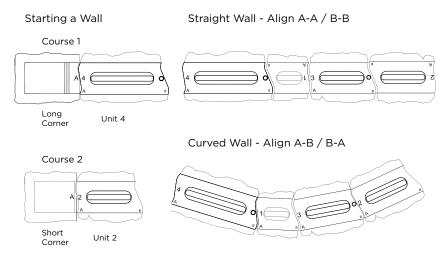


	Face F	eet Per	Linear F	eet Per	Units	s Per	Per B	undle	Lbs Per	
Stones & Bundling	Bundle	Unit	Bundle	Unit	Bundle	Face Feet	Layers	Sections	Unit	Bundle
Coping Unit	16.70	0.348	89.10	1.86	48	2.87	8	-	43	2,090
Corner Bundle	20.92	-	-	-	64	-	4	-	-	1,232
	16.10	0.335	85.92	1.79	48	2.99	-	-	20.4	-
L Short Corner Unit	4.80	0.300	25.44	1.59	16	3.33	-	-	16.7	-
Corner Jumper Unit	12.20	0.38	32.54	1.01	32	2.63	4	-	40	1,280
Pillar Bundle 20" x 20"	-	-	-	-	8	-	-	-	125	1,000
Wall Jumper Bundle	24.30	-	-	-	64	-	4	-	-	2,720
┌ Unit 1	3.9	0.24	10.49	0.658	16	4.17	-	-	30	-
Unit 2	6.1	0.38	16.27	1.01	16	2.63	-	-	40	-
Unit 3	6.1	0.38	16.27	1.01	16	2.63	-	-	40	-
L Unit 4	8.2	0.5	22.00	1.375	16	2.00	-	-	60	-
Standard Bundle	24.30	-	130.2	-	128	-	8	-	-	1,990
┌ Unit 1	3.9	0.12	20.99	0.656	32	8.33	-	-	9.4	-
Unit 2	6.1	0.19	32.54	1.017	32	5.26	-	-	14.7	-
Unit 3	6.1	0.19	32.54	1.017	32	5.26	-	-	14.7	-
L Unit 4	8.2	0.25	44.61	1.394	32	4.00	-	=	14.7	-

Notes: Sold in full bundles only and is produced and sold on a required, refundable skid. Rivercrest is recommended for walls under 2ft. Ideal for straight or curved walls, seat walls, pillars, tree rings, planters, firepits and grill islands. Integrated connectors require no pins or clips. Minimum radius using equal amounts of each unit is 1.25m / 4.1ft. Using only unit 1 & 3 a 1.055m / 3.5ft radius can be achieved. For more information, please consult the Rivercrest installation booklet. Unilock, through Risi Stone Systems International, can provide preliminary site engineering for most commercial projects. Soils information, site drawings, and loading requirements are some of the information details required in order to provide this preliminary site engineering. All measurements are nominal. Contact Unilock for more information.

RIVERCREST® WALL cont'd





Design Style

To accurately determine the number of standard and jumper units you will require, start by selecting an aesthetic option.

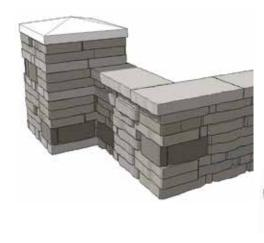






Jumper Units

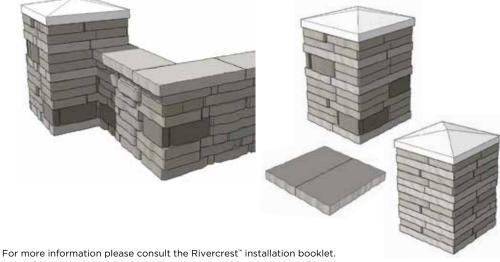
In addition to being used to enhance sections of wall, jumper units can also be used in a variety of different ways within the Rivercrest Wall system. The Jumper Unit #2 has faces on three sides making it perfect for incorporating into pillars and corners. The unit can also be used when starting and ending seat walls.



Coping Alternative Uses in a Pillar

When constructing a pillar, coping units should be used through-out to break-up repeating bond patterns. A coping layer should be placed every 2-3 layers.


* All components should be secured with approved concrete adhesive.



Coping Alternative Uses as a Corner

Coping units may also be integrated into the corner to enhance the appearance and add stability. When constructing a seat wall, center align the coping unit with the unit below, it will protrude slightly but add to the rustic appearance of the wall. In retaining wall the coping unit may be set back into the reinforcement zone so that the front & side are flush with the rest of the corner. Simply remove the alignment knob with a chisel if there is a conflict.

* All components should be secured with approved concrete adhesive



SIENASTONE®

Stocked at Aurora & Elkhorn





NEVADA Coping Only

SIERRA Coping Only





STANDARD 925 $39" \times 7^1/_4" \times 36^1/_2"$ 100cm x 18.5cm x 92.5cm **SPECIAL ORDER**

STANDARD 500 39" x 71/4" x 20" 100cm x 18.5cm x 50cm **SPECIAL ORDER**







COPING 39" x 7¹/₄" x 20" 100cm x 18.5cm x 50cm

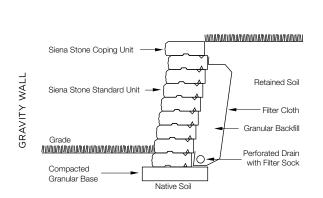
CLOSED-END COPING 39" x 7¹/₄" x 20" 100cm x 18.5cm x 50cm SPECIAL ORDER

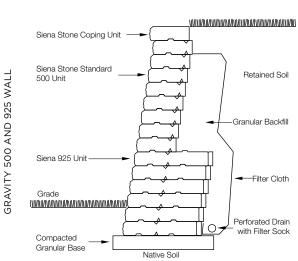
CORNER 90° (left & right) $36^{1}/_{2}$ " x $7^{1}/_{4}$ " x 20" 93cm x 18.5cm x 50cm SPECIAL ORDER

	Face F	eet Per	Linear F	eet Per	Unit	s Per	Per B	undle	Lbs	Per
Stones & Bundling	Bundle	Unit	Bundle	Unit	Bundle	Face Feet	Layers	Sections	Unit	Bundle
Closed End Coping	12.00	2.000	19.50	3.250	6	0.50	-	-	459	2,756
Coping	12.00	2.000	19.50	3.250	6	0.50	-	-	459	2,756
Corner 90°	17.19	2.865	-	-	6	0.35	-	-	477	2,862
Standard 500	12.00	2.000	19.50	3.250	6	0.50	-	-	463	2,778
Standard 925	6.00	2.000	9.75	3.250	3	0.50	-	-	872	2,617

Notes: Special Order - Lead time is required, minimum quantities apply. Sold in full bundles only. Coping units can be used to construct steps. Soils information, site drawings and loading requirements are some of the information details required in order to provide you with preliminary site engineering. All measurements are nominal. Contact Unilock for more information.

Internal Use Only. SST CH





Cross sections are examples, and must not be used for construction.

Add instant charm and appeal to your backyard with a welcoming fire pit from Unilock. Each fire pit is pre-assembed in order to provide you with the easiest installation, with a variety of stone options to match your existing patio. Whether you are building a new patio, or adding to an existing one, your fire pit will become the ultimate gathering spot.

SUNSET FIRE PIT KIT



This fire pit kit uses Brussels Dimensional Stone* (small tapered units).



COFFEE CREEK SANDSTONE



SIERRA



FIRE PIT GRILL

This optional fire pit grill fits securely into both the round or square firepit designs.

RIVERCREST' FIRE PIT KIT



This fire pit kit is built with the Rivercrest Wall.



COASTAL SLATE BUFF





FIRE PIT GRILLFire pit grill is included and fits securely into the firepit.


Stones & Bundling	Stones per Course	Stones per Pallet	Diameter Outside of Stone	Diameter Inside of Stone	Diameter Pit Insert	Lbs./ Pallet	Kits / Pallet
Sunset Fire Pit - Square	16	48	56"	40"	38"	1,525	1
Sunset Fire Pit - Round	18	54	52"	36"	34"	1,125	1
Rivercrest Fire Pit Kit	4	12	54"	35"	34.5"	1,512	1

Notes: All measurements are nominal. Contact Unilock for more information.


LAYING PATTERNS



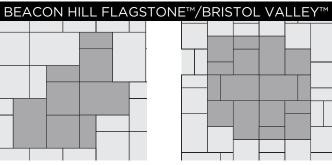
Artline A - 100% Random



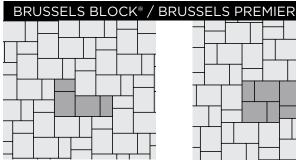
Avante Ashlar A - 38% Unit A, 25% Unit B, 12% Unit C, 25% Unit D




Beacon Hill Flagstone/Bristol Valley A 40% Lg Rect, 40% Sq. 20% Sm Rect.




Beacon Hill Flagstone/Bristol Valley B - 40% Lg Rect, 40% Sq, 20% Sm Rect.



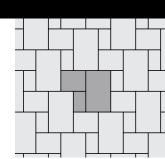
Brussels P - 67% Standard, 33% Half



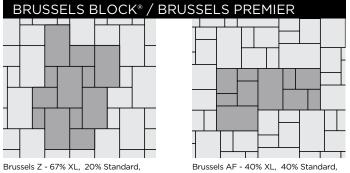
Brussels O - 67% Standard, 33% Half




Brussels X - 57% XL, 29% Standard, 14% Half



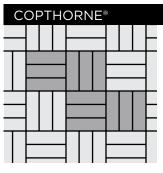
Brussels Y - 57% XL, 29% Standard, 14% Half




Brussels Z - 67% XL, 20% Standard, 13% Half



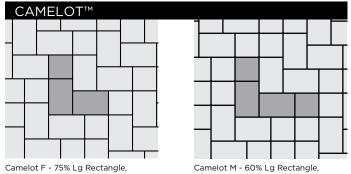
20% Half



Copthorne A - 100% Standard




Copthorne B - 100% Standard



40% Square

Hollandstone D - 100% 4"x8"


Camelot F - 75% Lg Rectangle,



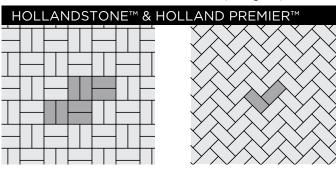
Courtstone A - 16% Sq., 18% Sm. Rec., 19% Rec., 22% Lg. Rec., 25% XL Rec.



Eco-Priora E - 100% Rectangle




50% Rectangle

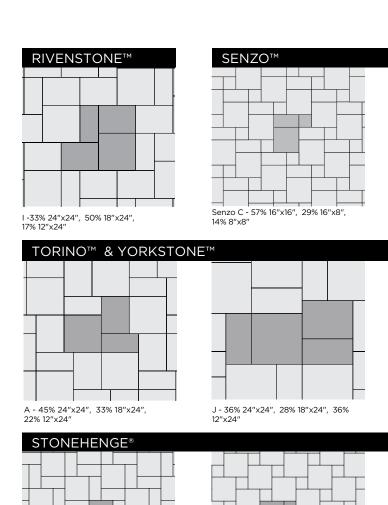


Hollandstone C - 100% 4"x8"




II Campo AB - 58% 12"x12", 29% 6"x12", 13% 4"x8"



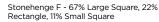





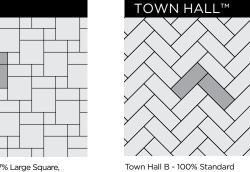
Senzo D - 67% 16"x16," 22% 16"x8", 11%



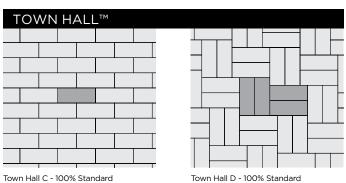
Senzo E - 54% 16"x16", 37% 8"x16",

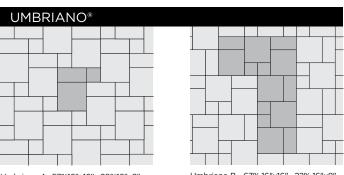






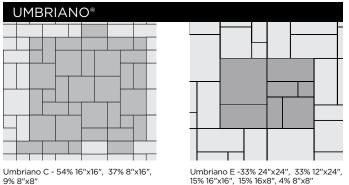
Stonehenge G - 57% Large Square, 29% Rectangle, 14% Small Square






Umbriano A -57%16"x16", 29%16"x8", 14% 8"x8"







WESTPORT

Umbriano Random A - 40% Large Rect.., 40% Square, 20% Small Rect.

Tuscany Collection**



Tuscany Fireplace Sandstone with Copthorne*



Tuscany Fireplace Sierra with Copthorne*

Element Product Codes

Tuscany Collection

	Sandstone	Sierra
Fireplace Top	RS-ELE074-1	RS-ELE095-2
Fireplace Bottom	RS-ELE088-1	RS-ELE096-2
Wood box Set	RS-ELE028-1	RS-ELE027-1
Arched Hearth	RS-ELE016-1	RS-ELE017-1

WEIGHTS Tuscany Fireplace Top 2705 lbs Fireplace Bottom 3995 lbs Wood Boxes 3986 lbs Arched Hearth 1060lbs

Special Order



Tuscany Prairie with Copthorne*



Tuscany River with II Campo*



Tuscany Sandstone with Umbriano*



Tuscany Sierra with Richcliff*



Tuscany Sierra with Courtstone*

Barcelona Collection**



River with Richcliff* Discontinued with limited stock.

Barcelona Fireplace Sierra with Umbriano®

Element Product Codes

Barcelona Collection

River Sierra Fireplace RS-ELE206 RS-ELE214 Wood box Set RS-ELE205 RS-ELE213 RS-ELE204 RS-ELE212 Arched Hearth

WEIGHTS Barcelona Fireplace Top 2605 lbs Fireplace Bottom 4026 lbs Wood Boxes 3900 lbs Arched Hearth 1100lbs

Special Order



Barcelona Prairie with II Campo



Barcelona Sandstone with Unigranite*



Barcelona Sandstone with Copthorne*

**Units and measurements may not be exactly as shown.

NEW FOR 2016



Bella

The Bella pre-built fireplace is constructed from Rivercrest* Wall (page 36).

Please call for availability.

WEIGHTS Bella Fireplace Top 1,685 lbs Fireplace Bottom 3,155 lbs



The Ventana pre-built fireplace is constructed with Lineo™ Dimensional Stone (page 33).

SPECIAL ORDER

WEIGHTS Ventana Fireplace 3,610 lbs



The Moda pre-built fireplace is constructed from Lineo Dimensional Stone (page 33) and Series 3000* (page 20) accent.

Please call for availability.

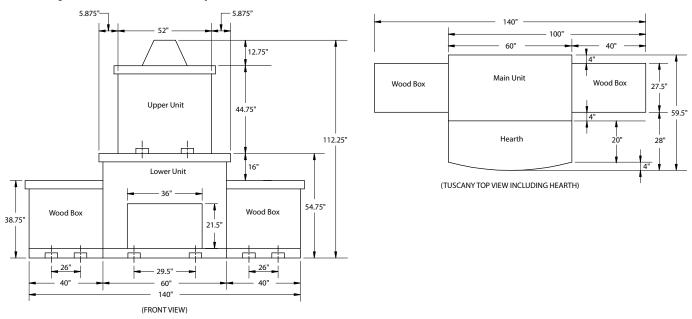
WEIGHTS Moda Fireplace Top 1,685 lbs Fireplace Bottom 3,155 lbs

Element Product Codes

Bella RS-ELE318 Moda RS-ELE317 Ventana RS-ELE319

Typical Cross Section for Concrete Pad Installation ELEMENTS ARE TO BE 4" BELOW FINISHED GRADE 1" OF TORPEDO SAND CONCRETE PAD SHOULD HARMONY BE 4 - 6" THICK LAY PAVERS UP NEXT TO ELEMENTS \ 6" - 8" OF COMPACTED AND LEVEL GRAVEL BASE ALSO BELOW CONCRETE COMPACTED SUB BASE (REMOVE TOP SOIL) CONCRETE PYLONS DOWN BELOW FROST LINE WITH REBAR

Tuscany & Barcelona Fireplace



Guarantee

The standard Unilock guarantee applies to the units used to construct Unilock Elements. (See Unilock literature for details.) Third party grills and fireboxes carry their respective manufacturer's warranty, and may change without notice.

Note: Unilock reserves the right to change model designs, accessories and colors without notice. Unilock will not be responsible for improper use or handling that results in property damage. Some models may not be exactly as shown. Fireplaces come complete with UL- approved stainless steel fireboxes. Check local building codes and regulations prior to ordering and installing Unilock Elements.

CLEANING PRODUCTS



TECHNISEAL® PROFESSIONAL GRADE OIL & GREASE REMOVER

RS-CLN001

Professional Grade Oil and Grease Remover is an industrial strength petroleum-based product. It lifts and absorbs embedded oil and grease stains as it dries from a liquid to a powder. Specially formulated for concrete pavers, slabs walls, natural stone, poured or stamped concrete, etc. Works without damaging or discoloring material and is easy to use. • 100 cases per skid (600 qts) • 1 quart container • 6 per case

Note: Carefully read all instructions and safety information on product label prior to application. For additional safety information, see SDS.



TECHNISEAL PAVER PRIMER & EFFLORESCENCE REMOVER

RS-CLN002

Paver Primer is specially formulated to dissolve efflorescence (whitish salt deposit) and remove ground-in dirt on paving stones and concrete, without discoloring or damaging surfaces. It cleans evenly, and enables the sealant to better penetrate the material to be treated.

 Box of 4 x 1 US gallon • 45 cases per skid (180 gallons) • 150 sq ft approx. coverage Packaging: • 1 gallon Note: Carefully read all instructions and safety information on product label prior to application. For additional safety information, see SDS.



TECHNISEAL RUST REMOVER

RS-CLN012

Paver Cleaner cleans rust from paving stones and concrete without discoloring the surface.

• 6 per case • 120 cases per skid (720 qts) Packaging: • 1 quart container

Note: Carefully read all instructions and safety information on product label prior to application. For additional safety information, see SDS.



TECHNISEAL PAINT, TAR & RUBBER REMOVER

RS-CLN007

Description: Paver Cleaner thoroughly dissolves paint, tar or bitumen, rubber and chewing gum, from paving stones, concrete, and masonry.

Packaging: • 1 liter container (1US qt) 6 per case 120 cases per skid (720 x 1 liter/720 x 1 US at) Note: Carefully read all instructions and safety information on product label prior to application. For additional safety information, see SDS.



TECHNISEAL PAVER RESTORER

RS-CLN044 (1 gal) / RS-CLN019 (5 gal)

Description: Paver Restorer's concentrated formula removes cement slurry and jointing haze, as well as stains generated by pavers and slabs cuts. Unlike muriatic acid, Paver Restorer has very little odor and is environmentally friendly.

Packaging: •1 gallon / 4 per case • Cleans up to 200 square feet • Coverage depends on surface porosity and severity of haze. Note: Carefully read all instructions and safety information on product label prior to application. For additional safety information, see SDS.

ADHESIVES & CAULKS



SB-10 ADHESIVE

RS-ADH009-1 (10 oz) / RS-ADH015-1 (28 oz)

(Conforms to UN-STD. 1804, ASTM 2339-70& FHA UM-60) Color: light tan

Surebond SB-10 adhesive SB-10 Paver Bond is a fast set up, quick curing, superior strength, structural grade hardscape adhesive. Adheres well in extreme conditions such as temperatures ranging from 0° to 100° F, frozen and/or damp substrates. Superior durability to withstand extreme wear and tear including heavy vehicular traffic. Helps to level and shim. Applies easily with a caulking gun.

• Low odor • VOC compliant • 10 oz. Tube: 12/case & 140 cases/skid • 28 oz Tube: 12/case & 60 cases/skid • 900 psi Note: Carefully read all instructions and safety information on product label prior to application. For additional safety information, see SDS.



XP GATOR BLOCK ADHESIVE NEW FOR 2016

RS-ADH039 (10.3 oz) / RS-ADH040 (28 oz)

Gator Block Bond Adhesive is one of the strongest polyurethane adhesives on the market, specially formulated for bonding concrete, natural stone, blocks, bricks and pavers and can be used on dry or damp surfaces. It bonds permanently in 24 hours.

• Low odor • VOC compliant • 10.3 oz. Tube: 12/case & 90 cases/skid • 28 oz Tube: 12/case & 60 cases/skid • 850 psi in 24 hours/1000 psi in 7 days

Note: Carefully read all instructions and safety information on product label prior to application. For additional safety information, see SDS. Product is sold by case/skid only.



3006 ULTRA ALL PURPOSE ELASTOMERIC SEALANT

RS-TOOL202 Grey

3006 Ultra is a premium sealant featuring outstanding flexibility and adhesion to surfaces. 10.5 oz. Tube / 12 per case

- 40% more flexible than
- Paintable
- standard latex caulking
- Water clean-up
- Dries non-tacky
- Interior and exterior use

Exceeds requirements for Federal Specification TT-S-00230C Type II Class A and meets performance requirements of ASTM C-920 Class 35. For additional safety information, see SDS.

ADHESIVES & CAULKS



SHERWIN WILLIAMS POWERHOUSE - ALL PURPOSE ELASTOMERIC SEALANT

RS-TOOL201 Tan

Sherwin Williams Powerhouse is a premium sealant that provides excellent flexibility and performance.

• 10 oz. Tube / 12 per case • Crack proof seal • Water/Weatherproof seal

Note: Carefully read all instructions and safety information on product label prior to application. For additional safety information, see SDS.

SEALING PRODUCTS



SUREBOND 8700 WET LOOK JOINT STABILIZING SEALER

RS-SEAL151 (1 gal) / RS-SEAL152 (5 gal)

Surebond 8700 is an advanced premium acrylic sealer with a gloss finish that repels water within 90 minutes and stabilizes joint sand. SUREBOND 8700 is specially formulated with antifungal agents designed to help inhibit the growth of mold, fungi and moss on horizontal pavement surfaces. This breathable sealer can be applied immediately to new installations and will not trap naturally occurring efflorescence. Note: Carefully read all instructions and safety information on product label prior to application. For additional safety information, see SDS. Packaging: 4 1-gallons/case • Approximate coverage 80-120 sq.ft. per gallon • Due to HAZMAT regulations, 28 cases per skid or 22-5 gallons per skid/truckload • Due to HAZMAT Regulations, no more than 1000 lbs. may be picked up at one time.



SUREBOND JOINT STABILIZING SEALER

RS-SEAL037 (1 gal) / RS-SEAL036 (5 gal) / RS-SEAL-38 (55 gal)

Surbond 1300 is an epoxy modified, single-component VOC, EPA, and OSHA compliant, solvent-free, penetrating sealer that provides protection to interlocking paving stone installations against salt spray, acid rain, food and beverage stains, and other oxidizers. This matte finish sealer binds joint sand together to ensure the integrity of the pavement by forming a homogeneous, flexible pavement that stops erosion or joint sand failures in large paver installations. This sealer is also used to seal retaining walls and for concrete and aggregate and split-face stone to protect against staining, salt spray, and acid rain damage and discoloration for architectural, industrial, and residential installations. Packaging: 6 1-gallons/case • 27 cases per skid • 36 5-gallon pails/skid • Approximate coverage 100-150 sq.ft. per gallon



WL4 TECHNISEAL PROSERIES WET LOOK WATER REPELLANT

RS-SEAL001 (1gal) / RS-SEAL073 (5 gal) / RS-SEAL003 (55 gal)

Made of acrylic and plasticizers, Wet-Look Paver Protector (WL4) is a wet-look, gloss-finish and microporous transparent coating that protects pavers made of concrete while enhancing their original color. It reduces oil and dirt penetration, and makes cleaning easier. Easy to apply, it penetrates the surface for maximum adhesion and durability. It will not peel or discolor. It resists the elements (freeze-thaw cycles, sun, rain, etc.), as well as calcium and salt. It also resists hot tire pick-up. Note: Carefully read all instructions and safety information on product label prior to application. For additional safety information, see SDS. For outdoor use only. Packaging: 4 1-gallons per case • Approximate coverage 100-150 sq.ft. per gallon • Due to HAZMAT Regulations, 22 cases per skid or 19-5 gallon pails per skid/truckload. • **Due to HAZMAT Regulations**, no more than 1000 lbs. may be picked up at one time.



WL5 TECHNISEAL PROSERIES WET LOOK RECOATER PAVER PROTECTOR

RS-SEAL113 (1gal) / RS-SEAL096 (5 gal)

Wet Look Recoater (WL5) is specially formulated for surfaces previously sealed with the WL4 or WLWR Protectors. This easy to apply sealer, adds a rich satin and glossy appearance to pavers. Consisting of acrylic and plasticizers, the Wet Look Recoater (WL5) can be used to effectively protect and enhance hardscape installations. The sealer has optimum oil repellency and resists the assaults of weather (freeze-thaw cycles, sun, rain, etc.) as well as calcium and salt. Note: Carefully read all instructions and safety information on product label prior to application. For additional safety information, see SDS. For outdoor use only. Packaging: 41-gallons per case • Approximate coverage 100-150 sq.ft. per gallon • Due to HAZMAT regulations, 22 cases per skid or 19-5 gallons per skid/truckload • Due to HAZMAT Regulations, no more than 1000 lbs. may be picked up at one time.



BP PRO WET LOOK JOINT STABILIZING SEALER

RS-SEAL078 (1 gal) / RS-SEAL079 (5 gal) / RS-SEAL080 (55 gal)

Designed specifically for use on block paving to seal the paver surface and fuse the joint sand. It is a solvent-based single component polymer that creates a semi-gloss finish. It has the consistency of a light oil and is clear in appearance. It has a strong odor when in its liquid state and dries to a transparent semi-gloss finish with a darkened wet look. It can be used outdoors on new and existing projects because it is UV stable. WetLook Stabilizing Sealer can be applied immediately because it is breathable and does not trap moisture and it has outstanding coverage. The product is easy to install and offers great stain and environment protection. Cured product is heat and freeze resistant. Packaging: 41-gallons per case • 50-125 sq.ft. coverage per gallon (approx.) • Due to HAZMAT regulations, 27 cases per skid or 25-5 gallons per skid/truckload • Due to HAZMAT Regulations, no more than 1000 lbs. may be picked up at one time.

SEALING PRODUCTS



BP PRO ENHANCED JOINT STABILIZING SEALER

RS-SEAL042 (1 gal) / RS-SEAL043 (5 gal) / RS-SEAL044 (55 gal)

BP Pro Enhanced Joint Stabilizing Sealer is designed specifically for use on block paving to stabilize joint sand and seal the paver surface. It is a water-based, single-component polymer that penetrates into the pores and seals the surface with a coating that creates a semi-gloss finish. Enhanced Joint Stabilizing Sealer is a green product that is solvent free and environmentally friendly. It is VOC, EPA, OSHA, and FDA compliant. It is non-hazardous and non-toxic. Stabilized joint sand will significantly reduce weeds and insect infestations. It is a dual-purposed surface and joint sand stabilizer. Packaging: 4 1-gallons per case • 36 cases per skid • 36 5-gallons per skid • 4 55-gallon container per skid • 80-100 sq.ft. coverage per gallon (approx.)



TECHNISEAL* SUREFOOT ANTI-SLIP GRIT RS-SEAL166 (Solvent-based) / RS-SEAL167 (Water-based)

Techniseal SureFoot Anti-slip grit mixes easily with sealer to reduce the slipperiness of pavers without changing the sealer's original appearance. It provides a uniform coat and a safer, more slip-resistant surface where slips and falls are likely to occur; such as pool decks, access ramps, etc. Two separate formulas are available to mix well with either water or solvent based sealers. Directions: 5 Scoops mix into 1 Gallon of Sealer / One Can mixes into 5 Gallons of Sealer. Packaging: 6 cans/case Note: Carefully read all instructions and safety information on product label prior to application. For additional safety information, see SDS.

SANDS



JOINTING SAND

RS-SAND001-1 - Tan 50 lb/bag 56 bags/skid

Kiln dried and angular shaped in order to flow easily and stay in place.



SEK POLYSWEEP SAND

RS-SAND045 - Tan / RS-SAND046 - Grey

50 lb/bag 56 bags/skid

For concrete paver, cast stone pavements, slabs and natural stone joints up to 3/4". PolySweep polymeric sand is a blend of native sands and high quality synthetic polymers specially formulated to allow the joints to expand and contract with elements such as extreme heat, extreme cold and freeze/thaw cycles.

Also available in limited stock - X-treme Wide PolySweep for joints up to 4" RS-SAND111 - Russett Brown / RS-SAND117 - Grey



POLYMERIC PLUS (RG+) SAND

RS-SAND028 - Tan / RS-SAND030 - Grey

For Standard Joints - 50 lb/bag, 56 bags/skid (2860 lbs/skid)

A special mix of graded sand and binder specifically formulated for achieving optimum lock-up of pavers or slabs by filling the joints between them. Unlike regular sweeping jointing sand, Polymeric Sand resists insect penetration, weed growth, and erosion. New formulation with half hour setting time. Coverage: Approx. 75 sq. ft./bag Coverage will vary depending on the type/size of stone used. Note: This product is recommended with extra care for use with Copthorne*, Courtstone*, Richcliff*, Town Hall** and Umbriano* products. Umbriano must have the surface cleaned with a foam squeegee post installation. This product is not suitable for use with Il Campo*, Series 3000* and Unigranite*.



TECHNISEAL® HP NEXTGEL POLYMERIC SAND NEW FOR 2016

RS-SAND065 Prairie - Tan / RS-SAND064 - Prairie Grey

For Large Joints - 50 lb/bag, 56 bags/skid (2860 lbs/skid)

Designed for paver joints up to a maximum of 1 inch. This paver sand is a high-performance polymer sand - it is the ideal product for heavy traffic and wet areas. Weeds and insects in paver joints is part of the past with this high-end product. This polymer sand is a mixture of graded sand (ASTM C144) and binder. It penetrates easily into joints, ensuring a fast and efficient jointing solution. This easy to use jointing sand will start to harden in minutes after water activation, and it quickly becomes resistant to erosion caused by water (rain, sprinklers and spray). Coverage: 65-85 sq.ft. coverage per bag for narrow joints, larger joints will require more sand.

SANDS



EASY-PRO™

RS-SAND066-1 - Tan / RS-SAND068-1 - Black / RS-SAND069-1 - Grey

50 lb container - premixed

Ultimate Paving Stone Joint Compound. Designed for installation in light rain or sun with a surface temperature above 32°F, this pre-mixed epoxy resin product is ideal for residential driveways, patios, pool decks and walkways. It is also permeable. Features: Vacuum packed, pre-mixed and ready to use, eco-friendly (60% renewable products), no haze formulation, for joint widths starting from 1/4" wide and 11/4" deep.

Colors: Tan, Black, Grey

Coverage: Approximately 75 sq. ft./container. Coverage will vary depending on the type/size of stone used.

STORAGE: Open product good for 30 day when covered with water.

Note: This product is <u>not</u> suitable for use with Umbriano*, Il Campo*, Series 3000*, Unigranite*. Artline**, Bristol Valley** and Torino**



GATOR HP SAND BOND

RS-SAND078 - Beige / RS-SAND079 - Ivory / RS-SAND080 - Slate Grey / RS-SAND114 - Diamond Black 50lb. bags (56 bags/skid)

Wetcast & Natural Stone Joints up to 1"

Supersand Bond is a unique mixture of polymer binders and calibrated sand available in Beige, Slate Grey, Ivory and Diamond Black. The installation of Super Sand Bond is almost identical to using regular paver joint sand, except for the application of water. Once Super Sand Bond sets, it becomes very firm and locks between the paver joints. This firm bond maintains pavers securely in place, being equally effective on both horizontal and sloped surfaces.



GATOR MAXX BOND

RS-SAND074 - Beige / RS-SAND075 - Slate Grey / RS-SAND108 - Ivory / RS-SAND115 Diamond Black 50lb. bag (56 bags/skid)

For Concrete Paver, Wetcast & Natural Stone Joints up to 1"

Gator Maxx Sand is the first polymeric sand specifically designed for drainage and non-drainage base systems. It can be used with concrete pavers, wetcast and natural stones. It is recommended for a variety of uses, including pool sides, patios, foot paths, driveways, parking spaces, pavements etc. This complete multi-purpose sand is available in four colors: Beige, Slate Grey, Ivory and Diamond Black. It sets above the freezing temperature (32°F / 0°C) and can be used for joints up to a maximum of 1 inch.



EUROSTONE BOND

RS-SAND097 - Beige / RS-SAND095 - Slate Grey / RS-SAND116 Diamond Black

50lb. bag (56 bags/skid)

For Driveway Aprons Application & Cobblestone Joints up to 3.5cm / 1"

Eurostone Bond is the first polymeric sand specifically designed for drainage and non-drainage base systems. It can be used with natural stones and cobblestone. It is recommended for a variety of uses, including streets, plazas (pedestrian and vehicular traffic) paths, sloping areas, around pools, etc. This complete multi-purpose sand is available in three colors: Beige, Slate Grey and Diamond Black. It sets above the freezing temperature (0°C / 32°F) and can be used for joints up to a maximum of 3.5 cm/1".



GATOR DUST BOND

RS-SAND072 - Beige / RS-SAND073 - Slate Grey

50lb. bag (56 bags/skid)

For Stone Joints 1/2" to 4"

Gator Dust is a unique mixture of polymer binders and calibrated crushed stone available in Sahara Beige or Stone Grey. Once Gator Dust sets, it becomes very firm and locks between the stone joints. This firm bond maintains the stones securely in place equally effectively on both horizontal and sloped surfaces.



GATOR AQUA ROCK

RS-AGG032 - 50lb. bag (56 bags/skid) / RS-AGG033 (2200 lb. SuperSak)

50lb. bags (56 bags/skid)

For Permeable Paver Joints Graded ASTM NO.9 Granite Stone

Gator Aqua Rock is manufactured to meet ASTM No.9 requirements for permeable paver joint units. The calibrated gradation obtained from the fractured high-strength granite makes it the ideal product for the bedding course & jointing material to collect surface water run-off and help stabilize interlocking paver surfaces.



SEK PERMEABLE CHIPS

RS-AGG035 - Eclipse Black / RS-AGG036 - Eclipse Black 2500 lb / RS-AGG034 - Sunset Red / RS-AGG037 - Saturn Tan / RS-AGG040 - Stormy Grey

50lb. bags (56 bags/skid)

The high strength crushed and washed granite meets ASTM No. 9 Stone Specifications for permeable joint filler. Ensure surface infiltration performance- SEK PermChip is the perfect choice for permeable paving stone installations, both as a bedding course and as a joint filler. SEK PermChip is an extremely hard material, easily withstanding the rigors of freeze/thaw cycles. It will not break down, helping to control the runoff for years to come. The right choice for both residential and commercial applications, including driveways, patios, walkways and parking lots. SEK PermChip comes in four colors: Eclipse Black, Sunset Red, Saturn Tan and Stormy Grey.

PAVER PULLER



EZ Puller

RS-TOOL178

- E-Z Puller removes pavers up to 16 inches with the E-Z 16
- No damage to surrounding pavers
- Sealed pavers or Polymeric Sand no problem, pavers pop right out
- E-Z one man operation, saving time and money
- Great for engraved paver installations

BASE/DRAINAGE SYSTEMS

Gator Tile System NEW FOR 2016

Contact Unilock for more information.







Wall Drain Pro NEW FOR 2016

RS-ACC086

12 unites/case, 63 cases/pallet

Wall Drain Pro is a simpler, more effective wall drain than you've ever used before.

- Easy Installation
- · Aesthetically Pleasing
- Integral Component of Wall Construction
- Customizable Height
- Works with Block or Timber Walls

EDGE RESTRAINTS

SnapEdge - One-Piece Edging That Does It All! RS-EDG001

- Only one part required for straight runs or curved installations.
- Built-in connector fastens one piece to the next convenient 96" size, makes them easy to transport.
- Unique 'Snip and Flex' feature speeds installations of curves and corners without pre-planning.
- The open design allows a root system to grow through SnapEdge, further reinforcing the installation.
- Engineered to provide a strong, easy-to-install edge restraint for concrete/clay pavers.
- Nail hole bosses are full-length cylinders. Hammer blows will not fracture or force nail heads through edging.

Product Information: 8' (96") length pcs. Sidewall: 1⁷/8"

Pieces per Pallet: 672 (5,376 ln. ft.) Pallet Size: 98" l x 48"w x 50" h

Pieces per Bundle: 24 (192 In. ft.) Bundles per Pallet: 28 Pallet Weight: 1395 lbs.

PermEdge Permeable Paver Edging

RS-EDG033

- Designed specifically for permeable pavement with open graded base material.
- · Holds pavement edges securely in place.
- Does straight and curved edges.



Product Information: 8' (96") length pcs. Weight per Unit: 2.5 lbs. Pieces per Pallet: 64 (72 ln. ft.)

Freight Class: 300 Pallet Weight: 210 lbs.

Pallet Size: 98" I x 48"w x 50" h

ACCESSORY QUICK REFERENCE GUIDE

CLEANERS RS-CLN002 UNICARE EFFLORESENCE REMOVER - 1 GAL RS-CLN007 UNICARE PAINT, TAR & RUBBER REMOVER - 1 QUART. RS-CLN012 UNICARE RUST REMOVER PAVER CLEANER - 1 QUART. RS-CLN016 TECHNISEAL PRO REMOVER FOR SOLVENT BASED SEALERS (PTR 5 GAL/ STRIPPER) - Special Order RS-CLN043 BP PRO ECO-NEW CONCENTRATE CLEANER - 1 GAL. - Special Order RS-CLN044 TECHNISEAL PROSERIES PAVER RESTORER - 1 GAL.

WET LOOK SOLVENT BASED SEALERS

WL4 TECHNISEAL WET LOOK - PAVER PROTECTOR GLOSS FINISHERS

1 GAL.: RS-SEAL001 (4 /CASE) - 5 GAL.: RS-SEAL073 (51 LBS/PAIL) - 55 GAL.: RS-SEAL003 (520 LBS/DRUM)

BP PRO WETLOOK STABILIZING

1 GAL.: RS-SEAL078 (4/CASE) - 5 GAL.: RS-SEAL079 (40LBS/PAIL) - 55 GAL.: RS-SEAL080 (418LBS/DRUM)

WL5 TECHNISEAL PROSERIES WETLOOK RECOATER PAVER PROTECTOR GLOSS FINISH

1 GAL.: RS-SEAL113 (4/CASE) - 5 GAL.: RS-SEAL096 (51LBS/PAIL) - 55 GAL.: RS-SEAL003 (548 LBS/DRUM)

SUREBOND SB-8700 WET-LOOK JOINT STABILIZING SEALER WITH ANTI-FUNGAL

1 GAL.: RS-SEAL151 (4/CASE) - 5 GAL.: RS-SEAL152

WATERBASED SEALERS AND ACCESSORIES

BP PRO NATURAL JOINT STABILIZING SEALER 1 GAL.: RS-SEAL045 — 5 GAL.: RS-SEAL046

BP PRO PAVER ENHANCER STABILIZING SEALER

1 GAL.: RS-SEAL042 - 5 GAL.: RS-SEAL043 - 55 GAL.: RS-SEAL044

SUREBOND SB-1300 JOINT SAND STABILIZER SEALER

- 5 GAL.: RS-SEAL036 -55 GAL.: RS-SEAL038

ADHESIVE & CAULK

RS-ADH009-1	SB-10 ADHESIVE 100Z. (12/CASE - 140C./SKID)
RS-ADH015-1	SB-10 ADHESIVE 28OZ. (12/CASE - 60C./SKID)
RS-ADH039	XP GATOR BLOCK ADHESIVE 10.3 OZ. (12/CASE - 90C./SKID) *SOLD BY CASES ONLY*
RS-ADH040	XP GATOR BLOCK ADHESIVE 28 OZ. (12/CASE - 60C./SKID) *SOLD BY CASES ONLY*
RS-TOOL201	SHERWIN WILLIAMS POWERHOUSE - TAN (12/CASE)
RS-TOOL202	WL ULTRA 3006 CAULK 10 PZ GREY (12/CASE)

SANDS

SEK JOINTING SAND 50# BAGS (56 BAGS/SKID)

RS SAND001 - 1

TECHNISEAL RG+ - POLYMERIC SAND - 50# BAGS (56 BAGS/SKID)

PRAIRIE TAN: RS-SAND028 - PRAIRIE GREY: RS-SAND030

TECHNISEAL HP NEXTGEL - POLYMERIC SAND - 50# BAGS (56 BAGS/SKID)

PRAIRIE GREY: RS-SAND130 - PRAIRIE TAN: RS-SAND131

SEK - POLYSWEEP SAND 50# BAGS (56 BAGS/SKID)

TAN: RS-SAND045 - GRAY: RS-SAND046

SEK - X-TREME WIDE JOINT SAND (56 BAGS/SKID)

GREY: RS-SAND117 - Special Order RUSSET BROWN: RS-SAND111

ALLIANCE - SUPERSAND HP 50# BAGS (56 BAGS/SKID)

IVORY: RS-SAND079 - BEIGE: RS-SAND078 - SLATE GREY: RS-SAND080 - BLACK DIAMOND: RS-SAND114

ALLIANCE - GATOR DUST BOND (56 BAGS/SKID)

SAHARA BEIGE: RS-SAND072 - STONE GREY: RS-SAND073

ALLIANCE - GATOR MAXX BOND 50# BAGS (56 BAGS/SKID)

IVORY: RS-SAND108 - BEIGE: RS-SAND074 SLATE GREY: RS-SAND075 - BLACK DIAMOND: RS-SAND115

ALLIANCE - EUROSTONE BOND (56 BAGS/SKID)

IVORY: RS-SAND132 — BEIGE: RS-SAND097 — SLATE GREY: RS-SAND095 — BLACK DIAMOND: RS-SAND116

UNILOCK EASY PRO PREMIXED JOINT STABILIZING COMPOUND 50# CONTAINER (36 PAILS/SKID)

TAN: RS-SAND066-1 - BLACK: RS-SAND068-1 - GREY: RS-SAND069-1

PERMEABLE GRANITE CHIPS - ASTM NO. 9 (2-5mm)

SEK PERM CHIPS - 50# BAGS

ECLIPSE BLACK: RS-AGG035 - SUNSET RED: RS-AGG034 - SATURN TAN: RS-AGG037 - STORMY GREY: RS-AGG040 - Special Order

SEK PERM CHIPS - 2500# SUPERSAK

ECLIPSE BLACK: RS-AGG036 SUNSET RED: RS-AGG038 — SATURN TAN: RS-AGG039 — STORMY GREY: RS-AGG041 - Special Order

ALLIANCE GATOR AQUA ROCK - GRANITE GREY

50#: RS-AGG032 - 2200# BAG: FS-RS-AGG033

BASE & DRAINAGE SYSTEMS

RS-ACC0086 WALL DRAIN PRO (12/CASE - 63C./SKID)

EDGING & SPIKES

RS-EDGE001 SEK - SNAP EDGE - 8 FT PCS. (24PCS/Bnd 28Bnd/SKID)

RS-EDGE033 SEK - SNAP EDGE - PERMEABLE 8FT PCS.

RS-EDGE014 10" SPIKES (APPROX, 150/BOX)

NOTE: Red bold Italics are all Special Order.

CALCULATIONS

AREA OF A CIRCLE

Radius (in.)	18	21	24	27	30	33	36	39	42	45	48	51	54	57
Radius (ft.)	1.50	1.75	2.00	2.25	2.50	2.75	3.00	3.25	3.50	3.75	4.00	4.235	4.50	4.75
Square Feet	7.07	9.62	12.56	15.90	19.63	23.75	28.26	33.17	38.47	44.16	50.24	56.72	63.59	70.85
Circumference (in.)	113.04	131.88	150.72	169.56	188.40	207.24	226.08	244.92	263.76	282.60	301.44	320.28	399.12	357.96
Circumference (Ft.)	9.42	10.99	12.56	14.13	15.70	17.27	18.84	20.41	21.98	23.55	25.12	26.69	28.26	29.83
Area of a circle = 3.14 x Radius x Radius														

Circumference = 6.28 x Radius

AREA CONVERSION CHART

Square Feet	1	2	3	4	5	6	7	8	9	10	11	12	13	14
Square Meter	0.09	0.19	0.28	0.39	0.46	0.56	0.65	0.74	0.84	0.93	1.02	1.11	1.21	1.30
Square Meter	1	2	3	4	5	6	7	8	9	10	11	12	13	14
Square Feet	10.76	21.53	32.29	43.06	53.82	64.58	75.35	86.11	96.88	107.64	118.40	129.17	139.93	150.69
Cubic Yard	1	2	3	4	5	6	7	8	9	10	11	12	13	14
Cubic Feet	27	54	81	108	135	162	189	216	243	270	297	324	351	378

Area Square = Length x Width

Area Triangle = 1/2 Base x Height

Calculation charts and formulas are provided as a service by Unilock for estimating material requirements. Unilock will not be held responsible in any way for resulting product overage or shortage.

SEALER BEST PRACTICES

- The paver surface should be **clean** and free from oil, dirt, dust and any loose material. This ensures a uniform result and allows the sealer to better penetrate the surface.
- The pavers should be free of any visible efflorescence.
- If pavers have been sealed before, make sure to reseal with compatible product.
- Surface must be dry (48 hours without precipitation) and warm to the touch (morning).
- Joint sand must also be dry.
- Make sure lawn sprinklers are shut off.
- Best air temperature is between 50 degrees to 80 degrees with no rain forecasted for the next 24 hours.
- · It is best to apply product under constant weather conditions and use the same application method from start to finish.
- The paver joints should be completely filled with dry correctly-graded joint sand. The top level should not exceed the bottom of the chamfer or 1/8" below the surface on the non-beveled or tumbled paver surface.
- Always test the product on a small hidden area to ensure the results will meet your expectations.
- Always show homeowners samples to ensure expectations.

At this point read all sealer instructions and determine the best sealer for your desired goal. Do you want to retain the original look, enhance the color, or stabilize the sand joint?

- · Read application information as each sealer can be applied differently.
- Make sure you have the correct equipment based on type of sealer. Solvent based sealers need solvent resistant sprayers,
 watering cans or paint trays. Water base sealers can be generally applied using plastic equipment. Example: solvent based sealers come in metal containers and water based sealers come in plastic containers.
- Care should be taken that no excess sealer material is pooled on the surface during application always back roll. When using solvent based sealers make sure roller is solvent resistant or for all paints. Foam rollers work best and are less likely to pull sand from the joints.
- Stabilizing sealers are generally sprayed or flood coated with a watering can, then back rolled.
- Acrylic non-stabilizing sealers can be sprayed, then back rolled or rolled on using a metal paint tray.
- Send your most experienced worker to do sealing projects.

Easy-Pro™ BEST PRACTICES

- Ensure installed pavers or stone slabs meet ¼" joint width requirement and 1¼ depth requirement
- Ensure that paver surface has **proper drainage runoff** (Min 1" over 8'). Finished paver height should always be higher than grade to allow proper surface runoff.
- Do not set pavers in bedding course of Limestone screenings. This product holds moisture, and does not meet the gradation, drainage qualities or strength of coarse concrete sand or permeable chips.
- Easy-Pro should not be used on non-drainable bases. Example: pavers directly over concrete. Paver installations consisting of bases made of local road mix (CA6) and coarse sand bedding are considered drainable bases and are OK.
- Easy-Pro however installs and works best on permeable bases. Permeable bases for residential pedestrian use generally consist of a base layer of 0.75" crushed, angular, open-graded base material (CA-7) with a bedding course of 0.25" crushed, angular, chip stone (CA-16), instead of sand.
- · Before using Easy-Pro for any residential driveway applications, consult your Unilock Territory Manager.
- Compact pavers first into setting bed to create proper interlock.
- Read and review all Easy Pro manufacturer methods of application. (Read Directions)
- Make sure pavers are **clean of all construction dust**. Residual construction dust will haze pavers. A power washer or Unilock cleaners can be used to clean the surface. Make sure construction boots are clean of dirt and dust. Tracking dirt and dust over the installation will embed dirt and dust in the products resin residue during the install.
- Paver surface must be **pre wet before application** of Easy-Pro. Not pre wetting surface could cause spotting or blotching and will slow down the speed of installation.
- · Distribute pails of Easy-Pro over paver area. Stage pails in areas of coverage. Example: one pail for every 50 square feet.
- 1st coat application; cut sealed bag, spread sand evenly in small amounts. Use rubber squeegee to distribute material. Fill up only half of joint depth.
- Rinse material into joint. Water should be used to compress the Easy-Pro in the joint.
- 2nd coat application; spread sand evenly in small amounts. Use rubber squeegee and water to distribute and compress material into joints
- Joints must be filled up to the bottom of the paver chamfer, or approximately 1/8" below the top of the pavers.
- Remove any excess sand from the paver surface with a fine bristle push broom.
- Excess sand can be saved and reused. Just place sand in plastic bail and cover with water. The water level should be 1" over the surface of the sand so air can't get to the Easy Pro.
- Follow up using a fine bristle whisk broom removing any small excess sand particles from the paver surface.
- Rope off area and let cure for 24 hours.
- Do not seal Easy-Pro installs until all resin has worn off the surface naturally. It is important to remember the resin is a natural protector of the surface and waiting to seal should not be a concern. If sealing is a must it should be done prior to the Easy-Pro install and 100 % cured before applying the Easy-Pro sand.

POLYSAND BEST PRACTICES

- Ensure that paver surface has **proper drainage runoff** (Min 1" over 8'). Finished paver height should always be higher than grade to allow proper surface drainage.
- Do not set pavers in limestone screenings. This product holds moisture and does not meet the gradation, drainage qualities or strength of coarse concrete sand.
- Make sure pavers are clean of all construction dust. Residual construction dust will haze pavers!
- Compact pavers into setting bed to create proper interlock.
- · Read and review all polysand manufactures methods of application. (Read Directions)
- Don't rush polysand installation.
- · Paver area must be completely dry.
- · Lay bags of polysand over paver area. Stage bags in areas of coverage. Example: one bag for 60 square feet.
- Do not over sweep sand. Sweep sand back and forth within coverage area to fill paver joints.
- Compact sand into joints. This is a must in achieving proper density of the sand joint (repeat 3 times). Compaction is critical to assuring sand strength.
- Do not fill sand above the chamfer of paver. Sand should sit 1/8" below bottom of chamfer.
- Using a fine-bristle broom remove any excess sand from the paver surface.
- Using a leaf blower remove any sand or binder residue.
- Stop
- Review all watering directions (Each manufacture has different watering instructions.) This is VERY IMPORTANT!
- Always start watering at the bottom of the slope.
- Always start watering in **controlled areas** per manufacturers recommendations. Example: complete watering in 200 sq. ft. area then move on to the next 200 sq. ft. and repeat.
- During final watering of poly sand, **clean surface by removing excess water** with leaf blower or squeegee depending on paver surface texture. This will remove any leftover binder residue or sand.
- Final thoughts Always be aware of the weather when installing poly sand. (Temperature and setting time ratings differ between products.)
- Refer to all manufactures websites for installation videos.

TERMS AND CONDITIONS OF SALE

- 1. All orders are accepted subject to prevailing state or other taxes, and subject to the cost of freight applying at the time of shipment.
- 2. The acceptance by the seller of an order shall constitute a binding contract of purchase and sale, in accordance with the terms set out in this agreement.
- 3. These terms and conditions together with the purchase order form the complete contract, and there are no representations, warranties, or conditions expressed or implied affecting this contract, other than as contained herein.
- 4. All sales are made in accordance with the seller's samples, which the purchaser has seen and approved. No guarantee of exact color shades is made.
- 5. Delays incurred on delivery in excess of one hour will be billed to the purchaser at \$80 per hour or fraction thereof. Similarly, delays incurred on partial delivery (1-7 bundles) in excess of one half hour, will be billed to the purchaser at the same rate.
- 6. Use of any delivered materials by or on behalf of the purchaser shall be deemed to constitute acceptance of the materials by the purchaser.
- 7. Excessive defective material picked up or delivered to the purchaser will be replaced free of charge if a claim is made within five days. Free replacement will be the extent of the seller's warranty. Any such claim will not constitute a reason for delaying payment. All other claims must be submitted within 30 days of purchase.
- 8. Unsuitable or unsatisfactory materials must be available for inspection by the seller, to entitle the purchaser to any adjustment or credit.
- No materials may be returned for credit except with the written consent of the seller, whether such materials were ordered in excess of the purchaser's requirement, by mistake, or otherwise. ACCESSORIES, SECTIONS AND OPENED MATERIAL ARE NON-RETURNABLE FOR ANY REASON.
- 10. Where the seller agrees to accept the return of goods, these goods are subject to freight charges and a restocking charge of 20% of their value plus delivery.
- 11. ****Effective January 1st, 2016**** All custom produced product must be shipped within 30 days of the receipt of the order. After 30 days, all custom produced material will be subject to a storage fee of \$5.00 per pallet per month. Please contact your Territory Manager for more information.
- 12. Seller does not accept responsibility for delays in deliveries due to fire, flood, strikes, or any other condition or contingencies beyond its control.
- 13. The purchaser is responsible for installation of the materials on the job site, and the seller has no responsibilities in this regard.
- 14. All C.O.D. orders must be paid by certified check, cash, or prior approved check.
- 15. All approved credit accounts are payable within thirty days from the date of invoice. After 30 days, interest will be charged at 1.5% per month (A.P.R. 19.65%), calculated monthly on the balance owing at the beginning of the period. If purchaser defaults in the payment of any portion of amounts due on this account, the entire remaining unpaid balance shall, at the option of the seller, immediately become due and payable.
- 16. Skid deposits are non-refundable with 2 or more broken top boards or one main stringer board. If you should have skids loaded onto your vehicle or receive a delivery with skids in this condition, you must have the Unilock representative (loader or truck driver) note the quantity on the shipping document paperwork.
- 17. Title and ownership of the goods shall not pass to the purchaser until the entire amount owing; including interest is paid in full.

ADDITIONAL INFORMATION

- 1. All prices are F.O.B. Aurora, Illinois (make reference to freight price sheet).
- 2. Phone shipping desk for schedules, rates, and conditions.
- 3. Configurations may vary from time to time due to mold design changes.
- 4. Sectioning charge is \$20.00 per bundle.
- 5. There is a \$16.00 charge per standard and LTD shipping skids, \$15.00 of which is refundable when returned in good condition (\$1.00 usage fee).
- 6. There is a \$25.00 charge for all Stonemark™ and Ledgestone™ product pallets, \$24.00 of which is refundable when returned in good condition (\$1.00 usage fee). Stonemark products include Rivenstone™, Torino™ & Yorkstone™.

CONFIRM PRICES, AS THEY ARE SUBJECT TO CHANGE.

2016 FREIGHT RATES

# of Bundles	Boom	Princeton
1 to 7	\$295.00	\$330.00
8	\$325.00	\$355.00
9	\$345.00	\$400.00
10	\$405.00	\$445.00
11 to 14	\$415.00	\$460.00

Rates are based on a 0-50 mile radius (around each location). Please contact the shipping department for questions concerning delivery, including rates outside of the 50 mile radius. Approximately 14 bundles or 43,000 pounds per truckload. Delays incurred on delivery in excess of one hour will be billed to the purchaser at \$80 per hour or a fraction thereof. Partial load deliveries in excess of one-half hour will be billed to the purchaser at the same rate.

Based on the US National Average for the Midwest Rates

Cost of Fuel	Flat Surcharge			
\$2.30 to \$2.79	\$27.00			
\$2.80 to \$3.29	\$42.00			
\$3.30 to \$3.79	\$51.00			
\$3.80 to \$4.29	\$64.00			
\$4.30 to \$4.79	\$78 .00			
\$4.80 to \$5.29	\$93.00			
\$5.30 to \$5.79	\$106.00			

At Least	Less Than	Fuel Surcharge
2.30	2.79	5%
2.80	3.29	10%
3.30	3.79	15%
3.80	4.29	20%
4.30	4.79	25%
4.80	5.29	30%
5.30	5.79	35%

conditions and are subject to fuel surcharges, which will be based on the U.S. National Average Midwest rate of diesel fuel, calculated weekly. When the average price of fuel rises (or drops), the surcharge will take effect the following Monday. These rates can be located at www. tonto.eia.doe.gov/oog/info/wohdp/diesel.asp.

NOTE: Rates are based on current economic

Fuel Surcharge for 0-50 miles only

Fuel Surcharge for deliveries over 50 miles

IMPORTANT NOTES

UNILOCK PAVER PATTERNS

This Product Data Guide contains an extensive reference to patterns and designs. The purpose of these pattern swatches is to help the designer plan unique and exceptional designs. The percentages of products shown are based on the pattern and not on bundle configurations. In fact, there may be situations in which a pattern has been created with one particular size of stone, but that stone only comes packaged with two other sizes. This means that the designer will have to plan how the other components are used in the overall plan. This is usually accomplished by adding a border or an accent. As a result, overages or shortages may occur in certain patterns. The designer and/or installer of Unilock products accepts all responsibility for design and all associated costs incurred as a result of applying any of Unilock's suggested design patterns in a project. Please plan your project and review your order carefully prior to ordering.

TRANSFERABLE LIFETIME GUARANTEE

Unilock provides a Transferable Lifetime Guarantee* on the structural integrity of our paving stones, slabs and retaining wall units to the original purchaser of the product for residential use. Any materials installed and maintained to our guidelines, and subject to normal wear, that prove defective, will be replaced without cost. Color matching cannot be guaranteed and replacement labor is not included. Proof of purchase is required.

Excessive defective material (over the industry accepted normal of 2% for non-tumbled unit pavers) delivered to the purchaser will be replaced free of charge if a written claim is made within 5 days of delivery from the manufacturer. Such claims will not constitute reason for delaying payment. All goods shall be deemed accepted if completely installed. Inspect concrete products prior to opening bundle packaging to ensure that shape and color are as ordered. Unsatisfactory material must be available for inspection by Unilock to entitle the purchaser to any adjustment or credit. Inspect all concrete units during installation and set aside any which are chipped or cracked to use for any cut pieces required. The color of concrete products may vary significantly between production lots. Always install concrete units from several bundles simultaneously to ensure proper distribution of color. Prior to final compaction, inspect installed pavers for good color distribution. Relocate certain pavers, if necessary, to achieve desired color blend.

*Transferable Lifetime Guarantee: Register your project within 60 days of your dated proof of purchase to ensure your Unilock Guarantee is fully transferable! Simply go online at unilock.com and follow instructions. Once processed, you will receive an original Transferable Warranty Certificate for your records.

PRODUCT HANDLING WARNING

Bundle Straps Under Tension - Use extreme caution when removing or handling straps. Always wear gloves, goggles, safety footwear, and protective clothing when removing or handling straps. Failure to do so may result in serious bodily injury or loss of sight. Cut all concrete products only in well ventilated areas. Inhalation of dust is a serious health risk. A "NIOSH" (US) or a "CSA" (CDN) approved respirator, safety goggles, hearing protectors, and gloves must be worn at all times. Always "wet-cut" or "wet grind" concrete products to minimize dust.

Do not stack bundled concrete products higher than 2 bundles high. Contents of the bundle may be unstable and subject to topple when stacked. Always use extreme caution and appropriate equipment when transporting or storing bundled concrete products. Failure to do so may result in serious bodily injury or death. Always obey gross vehicle weight (GVW) loading limitations and regulations.

Hazard Rating: Fire 0, Health 1, Reactivity 0. See SDS Concrete Masonry (Pavers). Contact Unilock for complete sheet or view safety information at www.unilock.com

Unilock assumes no liability or responsibility for loss or damage, resulting from the improper use or handling of our products, or from failure to follow instructions, warnings, and/or advisories on the product label, and on the SDS sheet.

Umbriano* is a trademark of Metten Stein + Design GmbH & Co KG used under license by Unilock.

By permission of Ceramiche Caesar S.p.A., Via Canaletto 49, 41040 Spezzano di Fiorano (MO), Italy, which is the sole proprietor of the trademark and some images in this catalog. Fairstone $^{\text{M}}$ is a trademark of Marshalls PLC.

Unilock Ltd. and Hengestone Holdings, Inc. are the owners or authorized users of all trademarks used in this publication unless otherwise specified.

Measurements throughout this portfolio are nominal.

*Colors shown in this catalog should be used only as a guide. Colors should always be chosen from actual samples. Contact your local Unilock representative for color availability in your area.

Not all products shown are available at all Unilock locations. Log on to www.unilock.com for availability.

© 2016 Hengestone Holdings, Inc. 1-800-UNILOCK www.unilock.com

IMPORTANT NOTICE

IMPORTANT NOTICE

1. **DO NOT USE** Polymeric Jointing Sand on the following products:

Series 3000° Il Campo° Unigranite°

If joint stabilization is required, use ordinary jointing sand and apply a stabilizing sealer. Contact your local Unilock office for recommended sealants and application specifics.

2. EXTRA CARE must be exercised when using Polymeric Sand on the following products:

Courtstone® Copthorne® Richcliff® Richcliff® XL Senzo® Town Hall® Umbriano®

Unilock's Polymeric Jointing Sand can be used on these products but the fine polymers and binders in Unilock Polymeric Jointing Sand have a natural tendency to adhere to the surface and therefore extra diligence must be taken to pre-clean the surface prior to "wetting the sand in" and squeegee off the surface post application. Failure to do so will result in a "whitish haze" on the surface that is difficult to remove.

3. <u>IMPORTANT COMPACTION NOTICE</u>: Always pre-compact the pavers WITHOUT SAND IN THE JOINTS. This will facilitate proper leveling. Polymeric sand can then be swept into the joints. *Always use a compactor with a protective membrane attached to the bottom of the plate.*

Unilock Polymeric Jointing Sand, cleaners and sealers, <u>must</u> always be applied by a trained and experienced professional. Contact your local Unilock office for training and the most up-to-date best practices.

NOTICE: Unilock does not accept any responsibility for damage to the surface caused by the improper application and use of Unilock polymeric sand, sealers or cleaners.

COLOR BLEND DESCRIPTIONS

COLOR NAME	DESCRIPTION	COLOR NAME	DESCRIPTION
Almond Grove	Tan, Natural and Charcoal	Honey Gold	Gold with Brown Veining
Alpine Grey	Natural, Buff and Charcoal	Limestone	Light Grey, Charcoal and Natural
Autumn Red	Red, Buff and Charcoal	Iron River	White and Grey with Rust Veining
Autumn Sunset	Salmon with Brown Flake	Midnight Sky	Charcoal with Black Flake
Basalt	Blue-Black	Mineral Ice Grey	Fine Black and White Granite
Bavarian Blend	Brown, Cream and Charcoal	Mocha Brown	Brown and Red Granite
Belgian Blue	Blue-Grey	Nevada	Chamois and Natural
Bluestone	Blue with Black and Brown Veining	Nuvola	Dark Charcoal and Light Grey
Burgundy Red	Plum with Red	Oakwood	Dark Brown, Light Brown and Buff
Burnt Clay	Brown with Red	Old Oak	Rust with Red
Canyon	Plum, Yellow-Brown	Onyx Black	Dark Charcoal with Black Granite
Castano	Dark Brown and Burnt Brown Blend	Pebble Taupe	Tan and Brown
Charleston	Plum, Charcoal and Sand	Prairie	Lt. Brown, Lt. Buff and Lt. Salmon
Coastal Slate	Grey and Tan	River	Buff, Natural and Charcoal
Coffee Creek	Yellow, Rose and Charcoal	Rustic Red	Red and Charcoal
Copper Ridge	Copper and Buff	Sahara	Cream and Light Buff
Cremo	Cream and Buff	Sandalwood	Brown and Buff
Dawn Mist	Grey and Tan	Shadow Creek	Burgundy, Grey and Buff
Fieldstone	Dark Gold, Buff & Charcoal	Sierra	Brown, Sandstone and Charcoal
Golden Tan	Dark Brown, Light Brown with White Granite	Steel Mountain	Grey and Cream
Granite	Charcoal and Natural	Summer Wheat	Cream White with Yellow and Light Grey Flake
Heritage Brown	Dark Brown and Salmon	Sycamore	Brown, Buff and Charcoal
Heritage Clay	Burnt Clay and Basalt	Winter Marvel	White with Black Flake
Heritage Red	Burgundy Red and Basalt		

PRODUCT DIRECTORY

Unit Pavers

Product	Page	Finish	Pedestrian	Residential Vehicular	Commercial Vehicular	Environmental	For Borders & Accents
Ada Paver™	2	S	~				
Anchorlock*	2	S			•		
Artline™	3	М	~	•			
Avante Ashlar™	4	F	✓	•			
Beacon Hill Flagstone™	4	F	✓				
Bristol Valley™	5	F	•				
Brussels Block*	6	W	✓	•			•
Brussels Premier™	6	W	•	~			~
Camelot™	7	S	✓	•			~
Copthorne*	7	Т	✓	~			•
Courtstone*	8	С	✓	•			•
Eco-Line®	9	S	•	•	•	•	•
Eco-Optiloc™	9	S	✓	•	•	✓	
Eco-Priora™	10	М	✓	•	•	•	
Eco-Promenade™	11	М	✓	•	•	✓	
Holland Premier [™]	12	S	✓	•	•		•
Hollandstone™	12	S	✓	•	•		•
Il Campo*	13	В	✓	•	•		•
Natural Stone	14	SM	✓				
Olde Greenwich Cobble*	15	D	✓	•	•		•
Optiloc*	15	S	✓	~	•		
Porcelain	16	SM	✓				
Promenade Paver™	17	М	~	•	•		•
Richcliff*	17	F	✓	~			•
Richcliff XL	18	F	~	~			
Rivenstone™	18	F	✓				
Senzo™	19	SZ	✓	•	•		•
Series 3000°	20	WS	✓	•	•		•
Stonehenge*	21	DW	✓	•			•
Thornbury™	21	F	✓	•	•	•	
Torino™	22	F	~				
Town Hall™	22	Т	✓	•	•	✓	~
Trevia™	23	F	~				
Turfstone™	23	S		•		✓	
Umbriano* 6cm	24	SZ	~	•			•
Umbriano* 7cm	24	SZ	~	•	•		•
Unigranite*	25	SP	~	<u> </u>			•
Yorkstone™	25	F	· •				
Westport™	26	Т	~	J			•

Retaining Walls

	Treatming Trails											
Product	Page	Finish	Gardens	Retaining Walls	Steps	Seat walls	Pillars					
Belmuro Wall™	27	SM	~	•	~	•	•					
Brussels Dimensional Stone*	28	W	✓	✓	•	✓	✓					
DuraHold*	30	S		•								
Estate Wall*	31	SP/W	✓	✓	✓	✓	✓					
Lineo [™] Dimensional Stone	33	SM	✓		•	✓	✓					
Olde Quarry [*]	34	W	✓	✓	✓	✓	✓					
Pisa2*	35	SP	✓	✓	✓	✓	✓					
Rivercrest* Wall	36	F	✓		✓	✓	✓					
SienaStone*	38	SP		•	•							

Finishes: B=Brushed; C=Cobblestone; D=Dimpled; DW=Dimpled and Weathered; F=Flagstone; S=Standard; SM=Smooth; SZ=Smooth Zero Bevel; SP=Split;

SP/W=Split and Weathered; T=Timeworn; W=Weathered; WS=Washed; M=Multiple Finishes available
This application chart should only be used as a guide. Site conditions, base materials, pattern, and frequency of use may vary the performance of various types and styles of products.



UNILOCK.COM | 1-800-UNILOCK

BOSTON (508) 278-4536

CLEVELAND NEW YORK (330) 927-4000 (845) 07-CLEVELAND

(845) 278-6700

BUFFALO (716) 822-6074

DETROIT (248) 437-7037 TORONTO (416) 646-9000

CHICAGO (630) 892-9191

MILWAUKEE (262) 742-3890