

## **Product Selection Guide**




BROOKFIELD BUFF | LEDGE



BLACK FOREST | LEDGE



BEAVER CREEK LEDGE | LEDGE



AUBURN LEDGE | LEDGE



CHARCOAL LEDGE | LEDGE



**CASCADE** | LEDGE





CHILTON LEDGE | LEDGE



CHARCOAL WEATHEREDGE | LEDGE

CHILTON COBBLEFIELD | LEDGE





CHILTON IVORY | LEDGE



BROOKFIELD GREY | LEDGE



BROOKFIELD FULL COLOR | LEDGE




FOND DU LAC COBBLEFIELD | LEDGE



CHILTON RED | LEDGE



CHILTON FULL COLOR | LEDGE



CHILTON BROWN | LEDGE



MAPLE RIDGE | LEDGE



FOREST | LEDGE



FOND DU LAC RUSTIC | LEDGE



FOND DU LAC LEDGE | LEDGE



SILVERLEDGE | LEDGE





MAYVILLE | LEDGE

MESQUITE | LEDGE

SANDHILL | LEDGE



TUMBLED BROOKFIELD | LEDGE



WINNEBAGO | LEDGE



TAMARACK | LEDGE



SYCAMORE | LEDGE



TUMBLED CHILTON IVORY | LEDGE



TUMBLED CHILTON LEDGE | LEDGE





Note: All stone swatches in this catalog are shown with no joint due to size limitation with the panels. Please consult with your architect and designer for best grout for each blend.






TUMBLED CHILTON COBBLEFIELD | LEDGE








CHALET GREY MOSAIC | MOSAIC



CHILTON WEBWALL | MOSAIC



CHALET BUFF MOSAIC | MOSAIC



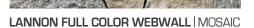
FOND DU LAC SILVER WEBWALL | MOSAIC



KOHLER | MOSAIC



LANNON BUFF WEBWALL | MOSAIC



LANNON GREY WEBWALL | MOSAIC



PLUM CREEK MOSAIC | MOSAIC





FOND DU LAC WEBWALL | MOSAIC





STOCKBRIDGE | MOSAIC



VICTORIA | MOSAIC



**Note:** All stone swatches in this catalog are shown with no joint due to size limitation with the panels. Please consult with your architect and designer for best grout for each blend.





CHILTON RUSTIC | STAKLEDGE



CHILTON | STAKLEDGE



CHARCOAL | STAKLEDGE



BEAVER CREEK MARSH | STAKLEDGE



FOND DU LAC SILVER | STAKLEDGE



FOND DU LAC BUFF | STAKLEDGE



**COPENHAGEN** | LEDGE



COHO | STAKLEDGE



RICHMOND LEDGE | STAKLEDGE



LANNON GREY | STAKLEDGE



LANNON BUFF | STAKLEDGE



KODIAK | STAKLEDGE






WILSEY BAY | STAKLEDGE



VICKSBURG | STAKLEDGE



**STEELHEAD** | STAKLEDGE





LISBON | BOULDER



FIELDSTONE COBBLES | BOULDER



BIRCHWOOD COBBLES | BOULDER



BEAVER CREEK COBBLES | BOULDER



SPLIT FIELDSTONE | BOULDER



NIAGARA BOULDERS | BOULDER




LISBON CHARCOAL | BOULDER



BEAVER CREEK MARSH | BLEND









LISBON BUFF | BOULDER



GENEVA | BLEND



CAMBRIDGE | BLEND



CALUMET | BLEND



BEAVER CREEK PRAIRIE | BLEND



ROCHESTER | BLEND




MANCHESTER | BLEND



KINGSTON | BLEND



KENSINGTON | BLEND



TREVINO | BLEND



STERLING GREY | BLEND



RUSTIC STRIP | BLEND



**CARBONDALE** | CASTLE



BILTMORE | CASTLE



BEAVER CREEK DIMENSIONAL | CASTLE



BEAVER CREEK CASTLE | CASTLE



**COPENHAGEN** | CASTLE



CONCORD | CASTLE



**COLONIAL** | CASTLE



CHATEAU | CASTLE



HAMILTON BUFF | CASTLE



GREY/BUFF CHATEAU | CASTLE



DIMENSIONAL CHALET GREY | CASTLE



DIMENSIONAL CHALET BUFF | CASTLE



IDEAL | CASTLE



KODIAK CASTLE | CASTLE



HAND ROCKFACED LANNON | CASTLE



HAMILTON GREY | CASTLE



MAYFAIR BUFF | CASTLE



LONG ISLAND | CASTLE




LANDMARK | CASTLE



IDEAL BUFF | CASTLE



MIDDLETON | CASTLE



MAYFAIR GREY | CASTLE



MAYFAIR FULL COLOR | CASTLE





RUBICON | CASTLE



REGAL | CASTLE



**PRINCETON** | CASTLE



PLUM CREEK DIMENSIONAL | CASTLE



SUSSEX BUFF | CASTLE



SONOMA | CASTLE



SMOKEY MOUNTAIN | CASTLE



**SEVILLE** | CASTLE



TUMBLED COPENHAGEN | CASTLE







TUMBLED BILTMORE | CASTLE




SUSSEX GREY | CASTLE



WAUKESHA BROWN | CASTLE



VANDERBILT | CASTLE



TUMBLED SONOMA | CASTLE



TUMBLED GREY/BUFF CHATEAU | CASTLE






WAUKESHA BUFF | CASTLE



**Note:** All stone swatches in this catalog are shown with no joint due to size limitation with the panels. Please consult with your architect and designer for best grout for each blend.

## ARCHITECTURAL CUT STONE | TILE FLOORING




Ask a sales representative for available tile flooring finishes.

THERMAL

BUSHHAMMERED

SANDBLASTED

## JUST A SAMPLE OF OUR OTHER FINE PRODUCTS



Because natural stone is made from nature, variations should and can be expected. Even though colors in this brochure are as close to the actual blend as possible, photographic and printing techniques - and actual viewing conditions - can alter percention of color