

product index

wet cast Barn Plank Landscape Tiles24 pavers Barrington Paver34 Colonial Paver46 Protect Your Investment (sands and sealers)50 retaining walls StoneHedge 6 Wall 67

outdoor living kits

	Colonial Fireplace	84
	Compact Bar	91
	Compact Fireplace	84
	Contemporary Fireplace	83
	Dining and Pub Tables	90
	Grand Fire Ring	87
	Grand Fireplace	82
	Grand Gas Fire Ring	86
	Grand Island Bar Series	88
	Necessories Outdoor Living Kits	80
	Outdoor Oven	91
	Pillars and Seat Walls	93
	The Kitchen Cabinet Kits	68
	Victorian Fire Pit	86
	Victorian Fireplace	85
	Waterfalls	92


accessories

Bullnose and Coping	0
Edgers	2
Caps and Tops	8
Steps and Treads9	6
Stepping Stones10	3

Please note: Our products are made from solid color concrete for lasting appearance and durability. Photographs contained herein are for representation only. Refer to actual product samples when making color selection. Product dimensions given are nominal. See 2017 Hardscapes Product Guide for pallet configurations, product specifications, patterns, detailed descriptions, warranties and color definitions.

The information presented here has been prepared for the benefit of customers interested in Rochester Concrete Products, it was reviewed carefully prior to publication. Rochester Concrete Products assumes no liability for its accuracy or completeness. Final determination of the suitability of any information or material for the use contemplated, or for its manner of use, is the sole responsibility of the user. Not all products available in all areas.





welcome to the backyard

...and welcome to Rochester Concrete Products.

We are the preferred manufacturer and distributor of distinctive hardscape materials and supplies.

For nearly a century, Rochester Concrete Products[™] and its sister companies have been refining the art and science of interlocking concrete products. RCP is recognized throughout the Midwest for creating landscape products rich in texture, full of character and manufactured with the highest quality at an affordable price. For these reasons, Rochester Concrete Products is the professional's first choice.

There are many landscape materials in the marketplace to choose from, and only RCP delivers the peace of mind you can trust. Our products are rare in that they combine beauty, durability and affordability.

RCP manufactures and distributes world leading brands: Necessories kits for outdoor living, Silver Creek Stoneworks landscape tiles, steps, caps and tops, Rockwood Retaining Walls, Interlock Concrete Products pavers, Rosetta Wall Systems, Keystone Retaining Wall Systems, Techniseal and Alliance Gator polymeric sands, sealers and cleaners and many more landscape accessories and components.

Whether looking for an outdoor room complete with fireplace and dining table or a retaining wall to expand and support a landscape, this comprehensive catalog is a design gallery. There aren't enough pages to tell our entire story, so we invite you to visit www.rochestercp.com, or scan the QR tag to view more inspirational and award winning landscapes.

Welcome to the backyard...







The real benefits of landscaping...

Curb appeal – it's the best way to make a good first impression. Most homeowners agree, spending over \$45 billion on professional lawn and landscape services. Gardening has become America's #1 pastime, with over 80% of all households participating.

What does this mean to you?

A well designed landscape does more than bring increased value to your home, it brings energy savings as well. More importantly, quality landscaping brings you endless days of enjoyment.

So follow the number one trend in the country and bring the indoors out by adding a raised patio, fire pit or an outdoor kitchen. Regardless of what you do, the enjoyment of the outdoors will reduce your stress and add real value to your home.

Just follow these five simple planning steps:

- 1) Do your homework
- 2) Make a list
- 3) Make a budget
- 4) Sketch your design
- 5) Hire a qualified landscape contractor

1) Do your homework

Visit us online to see backyard patio plans, photos, ideas and MORE! Stop by your local book store or library for books and magazines on landscape designs. You can get ideas for hardscape materials, plants, accents, furniture – everything to help make your planning complete.

2) Make a list

Make a list of things you like and dislike. If mowing the lawn or weeding a flower garden isn't for you, make note of it. Do you prefer rocks vs. mulch? Do you love flowers, but dread replanting every year? Highlight your interests below and share them with your landscape pro.

	Like	Dislike
Modern		
Natural		
Relaxation / Quiet		
Maintenance-free		
Entertaining / Active		
Matches Homes Architecture		
Open and Spacious		
Privacy and Shade		
Eco-friendly / Energy Saving		
Outdoor Kitchen / Living Room		
Accent Lighting		
Fire Pit / Fireplace		
Flower Garden		
Water Feature / Pond		
Paver Patio and Walkway		
Sound System		

3) Make a budget

When budgeting for landscaping renovation, plan to invest about 10% of your home's value, according to the American Society of Landscape Architects (ASLA). A more elaborate backyard sanctuary may require 15 to 20%. Much of what you will spend depends on how long you plan to stay in your home. If you plan to stay for more than ten years, 15 to 20% will give you the enjoyment you desire for years to come.

Homes	Value \$	X	%
=		(Your landscaping	budget)

4) Sketch your design

Take out a pencil and paper and start at the beginning. Sketching will help you discover your likes and dislikes and make your landscaping process much easier.

5) Hire a qualified landscape contractor

If you're not quite the weekend warrior to tackle your own landscape construction, start talking to the professionals. Landscape pros are invaluable assets for their design expertise, product knowledge and construction methods.



Before planning your landscape project, check with your local zoning commission for building restrictions and required construction permits. Always call 811 before you dig.

lets get started

When it's time to choose a product, be sure you ask your landscaping professional for samples. There's no better way to select material than to see and touch the real thing.

There are countless pavers, slabs and landscape tiles to choose from, the same goes for retaining wall blocks. Knowing what products are best suited for a particular landscape application is crucial. For example, pavers that are designed for heavy vehicle traffic are not necessarily good choices for small patios or walkways. And with retaining walls, a heavy-duty wall system probably isn't the right product for use as a small garden wall. Your landscape professional will know what products are designed to meet the demands of any application.

Pick the style that best suits your landscape design.

Once you have an idea of what your landscape project is, it's time to consider colors and styles. Picking out product can sometimes be overwhelming. Have your landscape professional show you the products they've chosen or want you to consider. If you can't visit a dealer showroom where outdoor living products are displayed, ask them to provides samples.

Need samples now?

If you aren't able to find the hardscape products you need to help make your final color and style selections, you can request them online. Visit our web page for details on how to have samples delivered to your address.

All of our hardscape products come with a limited lifetime warranty.

Rochester Concrete Products provides a Lifetime Warranty on the structural integrity of its products to the original purchaser of the product for residential use.

For complete warranty information, visit us online at **www.rochestercp.com.**

Our products have to live in, and up to, the demands of the backyard.

Our manufacturing process centers around quality production and delivering hardscape products meant to last, and outlast all others. There are many competitors in the marketplace to choose from but only Rochester Concrete Products delivers the level of quality and service you can trust

Our beauty isn't just skin deep, it's Kolor-Last deep.

The rich colors in our pavers, landscape tiles and retaining wall products come from years of experience, trial and error, process improvement and the commitment to creating products you'll appreciate long after they're installed. We make concrete with locally sourced aggregates, high percentage cement content and a Kolor-Last™ pigment process that gives our products their rich color − all the way through. Unlike many surface-only color processes, Silver Creek Stoneworks, Interlock and Rockwood Retaining Wall products have color that goes below the surface.

We exceed all manufacturing standards.

Our quality control and evaluation processes assure we manufacture products that exceed the industry standards for strength, durability and resistance to freeze-thaw. Unless you're an engineer, you might not appreciate the following, but rest assured, these testing results are as important to you as they are to us.

Paver Testing Results:

- Compression: 11,800+ psi average
- · Absorption: 3.9%
- Freeze-thaw (ASTM 939-09): 0.2%

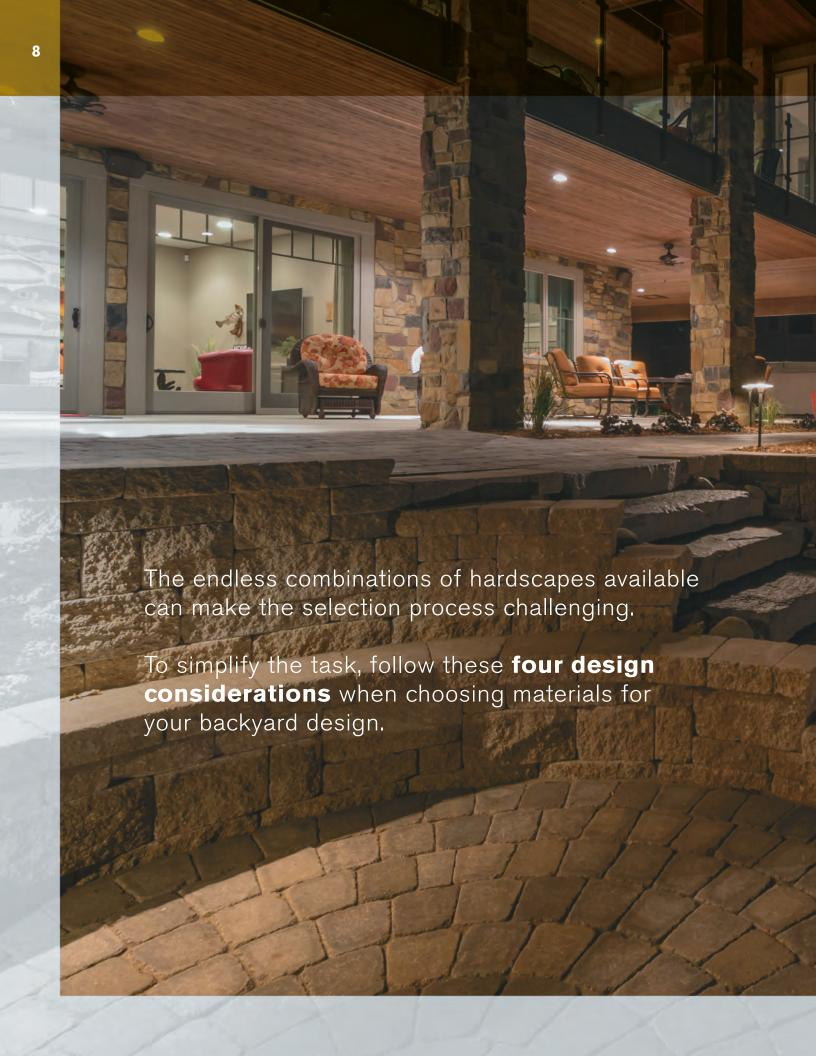
Silver Creek Testing Results:

- Compression: 8,000+ psi
- Resistance to Scaling: Pass
- Flexural Strength: 1,000+ psi
- Point Load: 1,000+ psi
- Solar Reflectance: Certified lab results by color
- Coefficient to Friction: 0.73

Rockwood Retaining Walls Testing Results:

- Compression: 5,480 psi
- Absorption: 4.9%
- Block to Block Sheer: 5,000+ psi (data available)





product considerations

1. choose products for performance and style

Style includes the shape, size and surface detail of a paver, slab, tile or wall. Choose a style that best suits the application and complements your surrounding architecture and expresses your personal flair.

2. pick your colors

Whether you prefer a solid color, a blend or a combination of styles, shapes and colors, find one that complements or contrasts your roofing, siding or stonework. Also consider what furniture & decor, plantings and sealers will do to create the colors you'll always appreciate.

3. pick some patterns


Start by finding examples of landscapes and patterns you like, and share them with your landscape professional. An experienced pro can help you with your design process, budget, product selection, construction and maintenence.

4. add the details

Nothing completes a hardscape area like adding beautiful accents of inlays, caps/tops and borders. Use combinations of contrasting styles, color or patterning to create lasting flair for your outdoor living space.



www.rochestercp.com



drives and entrances
















pools and patios














paths and patios

















outdoor living

















retaining walls







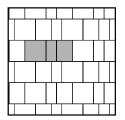








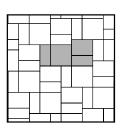
antique travertine

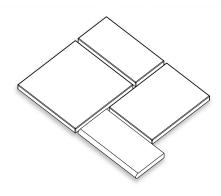
Patterns













Features:

- Three sizes w/eighteen unique faces
- Honed surfaces with detail on all sides
- Soft radius edges
- No spacers, gap or no-gap installation
- For paths, patios, pools and overlays
- Matching step block
- Matching pool/tread coping

Sizes/packaging:

- 24" W x 12" D x 2" H
- 24" W x 18" D x 2" H
- 24" W x 24" D x 2" H
- 24" W x 12" D x 2" H (coping)
- Available by pallet or piece







graphite dark gray

ivory white cement





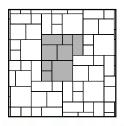



Refer to actual product samples when making color selection.

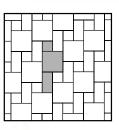
bluestone charcoal/light charcoal/gray


slate landscape tile


Patterns














Features:

- Detailed slate top, chiseled edge
- No spacers, easily gapped
- Lays quickly, patterned or random
- For paths, patios, pools and overlays
- Suitable for capping applications
- 24" x 36" slab is unlike any other

Sizes/packaging:

- 12" W x 12" D x 1.5" H
- 18" W x 18" D x 1.5" H
- 24" W x 12" D x 1.5" H
- 24" W x 24" D x 1.5" H
- 24" W x 36" D x 1.5" H (Slate XL)
- 14" W x 14" D x 1.5" H (coping)
- Available by pallet or piece









western buff sandstone/brown





cream white/sandstone





barn plank landscape tiles


Patterns





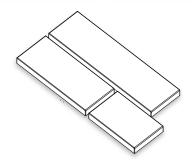












Features:

- Three pieces, sold separately
- Deep splits and detailed grain top and sides
- Will never rot or warp
- Ages like real wood (unless sealed)
- For paths, patios, pools and overlays
- Matching step block

Sizes/packaging:

- 15.5" W x 9.75" D x 2" H (small) 1.05 sq./ft. 40 units per pallet
- 23.375" W x 9.75" D x 2" H (medium) 1.59 sq./ft. 20 units per pallet
- 35" W x 9.75" D x 2" H (large) 2.375 sq./ft. 20 units per pallet
- Available by pallet or piece



cedar tan/brown

espresso brown/charcoal



patio decking




Strong and affordable patio and rooftop decking with the look of natural stone

Silver Creek landscape tiles are the newest material choice for patio decking. Property owners will not only enjoy the look and feel of natural stone on their raised patio, they'll never have to scrape, paint, or stain a conventional wood deck again.

Aside from creating valuable and attractive outdoor spaces, rooftop pedestal decks have many benefits. These unique systems can promote energy efficiency, protect membrane roofing, help reduce noise, hide drainage and utilities, and allow easy access to what's below.

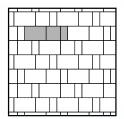
Always consult a structural engineer for proper deck design.

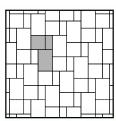


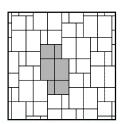


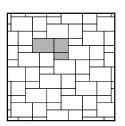
minnetonka paver/slab

Patterns

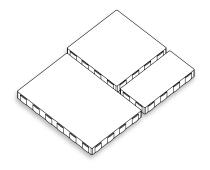












Features:

- Three-piece, one-pallet system
- Slate surface detail
- Chamfered edges, radius edge
- Auto spacers, 1/8" joint
- Lays quickly, patterned or random
- Suitable for paths, patios, pool decks
- Antique copper available Spring 2017

Sizes/packaging:

- 8" W x 16 D" x 2.375" H
- 16" W x 16 D" x 2.375" H
- 16" W x 24 D" x 2.375" H
- Available by pallet or layer



beechwood brown/charcoal/buff



cascade gray/charcoal




santa fe gray/sandstone/brown







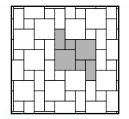


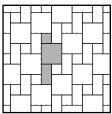



sierra gray charcoal/desert buff


mezzano paver

Patterns

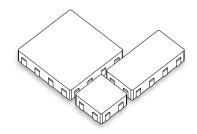












Features:

- Three-piece, one-pallet system
- Slate surface detail
- Chamfered edges, radius corners
- Auto spacers, 1/8" joint
- Lays quickly, patterned or random
- Suitable for vehicular applications
- NEW 5.75" W x 11.5" D matching accent
- Bluestone available Spring 2017

Sizes/packaging:

- 5.75" W x 5.75" D x 2.375" H
- 5.75" W x 11.5" D x 2.375" H
- 11.5" W x 11.5" D x 2.375" H
- · Available by pallet or layer




antique brown brown/charcoal/desert buff



santa fe gray/sandstone/brown



cascade gray/charcoal










beechwood brown/charcoal/buff

navarro paver

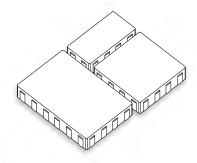
Patterns











Features:

- Three-piece one-pallet system
- Slate surface detail
- Chamfered edges, radius corners
- Auto spacers, 1/8" joint
- Lays quickly, patterned or random
- Suitable for vehicular applications

Sizes/packaging:

- 12" W x 6" D x 3.125" H
- 12" W x 12" D x 3.125" H
- 12" W x 18" D x 3.125" H
- Available by pallet or layer



antique brown brown/charcoal/desert buff



santa fe gray/sandstone/brown



sierra gray charcoal/desert buff

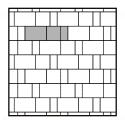


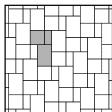


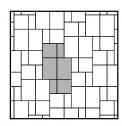


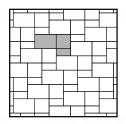
barrington paver/slab

Patterns

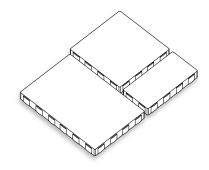












Features:

- Three-piece one-pallet system
- Smooth surface detail
- Chamfered edges, irregular edge
- Auto spacers, 1/8" joint
- Lays quickly, patterned or random
- Suitable for paths, patios, pool decks
- Antique copper available Spring 2017

Sizes/packaging:

- 8" W x 16" D x 2.375" H
- 16" W x 16" D x 2.375" H
- 16" W x 24" D x 2.375" H
- Available by pallet or layer



beechwood brown/charcoal/buff



cascade gray/charcoal




santa fe gray/sandstone/brown







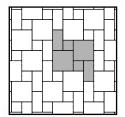





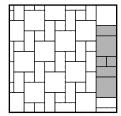
bluestone gray/brown/charcoal


serano paver

Patterns

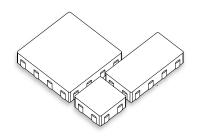












Features:

- Three-piece, one-pallet system
- Smooth top, contemporary style
- Chamfered edges, radius corners
- Auto spacers, wider joint
- Lays quickly, patterned or random
- Suitable for vehicular applications
- NEW 5.75" W x 11.5" D matching accent

Sizes/packaging:

- 5.75" W x 5.75" D x 2.375" H
- 5.75" W x 11.5" D x 2.375" H
- 11.5" W x 11.5" D x 2.375" H
- 10 layers, 6 ea. per layer
- · Available by pallet or layer



antique brown brown/charcoal/desert buff

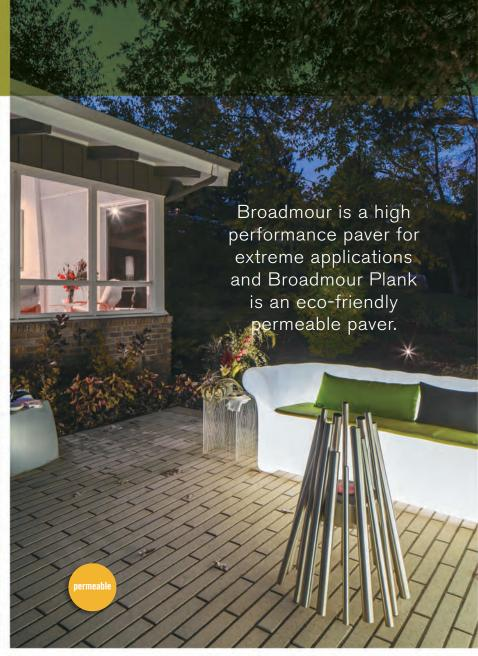


santa fe gray/sandstone/brown



cascade gray/charcoal













beechwood brown/charcoal/buff


sierra gray charcoal/desert buff


broadmour pavers


Patterns

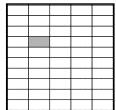




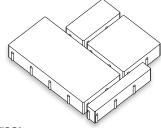












Features:

- Smooth top, contemporary style
- Chamfered edges
- Auto spacers, narrow joint
- Lays quickly, patterned or random
- Suitable for vehicular applications
- Broadmour Plank is permeable and ideal for inset/accenting


Sizes/packaging:

- 6" W x 12" D x 4" H
- 12" W x 12" D x 4" H
- 12" W x 24" D x 4" H
- 18" W x 3" D x 4" H (Plank)
- Palletized by size, available by pallet or layer







cascade gray/charcoal





lamont paver


Patterns

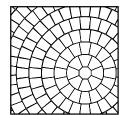




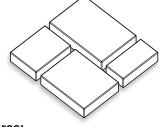












Features:

- Four-piece tumbled system
- No auto spacers, zero joint
- Suitable for vehicular applications
- Extremely versatile endless designs
- 4" x 8" and 4" x 6" available in Brown or Onyx for accenting

Sizes/packaging:

- 4" W x 8" D x 2.375" H
- 6" W x 8" D x 2.375" H
- 10" W x 8" D x 2.375" H
- 12" W x 8" D x 2.375" H
- Available by pallet or band




desert buff light buff




sierra gray charcoal/desert buff





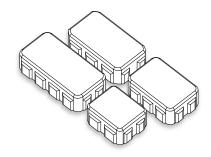




moonlight gray charcoal/natural

cobble stone paver





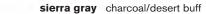
Features:

- Four-piece, one-pallet system
- Designed for driveways, pathways, and accenting applications
- Lays in a running bond
- Subtle texture top with soft edge detail
- Wide joint; permeable or non-permeable
- Ideal companion to Navarro paver

Sizes/packaging:


- 7.125" W x 5.875" D x 3.125" H
- 8.875" W x 5.875" D x 3.125" H
- 10.375" W x 5.875" D x 3.125" H
- 11.875" W x 5.875" D x 3.125" H
- 6 layers per pallet, 8 sets per layer
- Available by pallet or layer







beechwood brown/charcoal/buff



flagstone paver





Features:

- One shape, six unique slate faces
- Deep/wide false join
- Simple running bond installation
- Suitable for pedestrian applications
- 2.375" H, 1.58 sq. ft. each
- Available by pallet or layer






antique brown brown/charcoal/desert buff



santa fe gray/sandstone/brown



sierra gray charcoal/desert buff










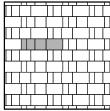
desert terra cotta/brown/buff


beechwood brown/charcoal/buff


colonial paver

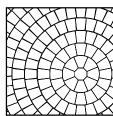
Patterns
















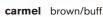
Features:

- Four-piece system
- Dimpled top, radius edge
- Auto spacers, 1/16" joint
- Suitable for vehicular applications
- 6cm rectangle and 3/4 square available in Brown, Buff, Charcoal, Santa Fe, Onyx
- 8cm 3/4 square and rectangle available in Brown, Buff, Onyx
- Circle kits available

Sizes/packaging:

- 6.3" W x 3.15" D x 2.375" H
- 6.3" W x 4.65" D x 2.375" H
- 6.3" W x 6.3" D x 2.375" H**
- 6.3" W x 9.45" D x 2.375" H**
- Available by pallet or band
- ** Also available in 8cm





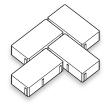


moonlight gray charcoal/natural



antique copper red/charcoal/buff

48 holland pavers



Features:

- Larger than typical hollands
- Smooth top, beveled edge
- · Small auto-spacer
- For patios, paths, pools and drives
- 6cm also available in Buff, Brown or Charcoal
- 8cm only available in Buff or Charcoal

Sizes/packaging:

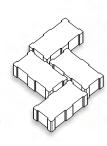
- 8.5" W x 4.25" D x 2.375" H
- 8.5" W x 4.25" D x 3.125" H
- · Available by pallet or band
- 9.75" W x 4.875" D x 3.125" H (Eco)
- 4.875" W x 4.875" D x 3.125" H (Eco)
- Eco Holland available in Carmel or Beechwood, by pallet or layer (machine-layable)



rosewood red/charcoal



antique copper red/charcoal/buff





Available in 6 and 8cm





carmel brown/buff



beechwood brown/charcoal/buff



desert terra cotta/brown/buff





moonlight gray charcoal/natural





victorian paver


Patterns

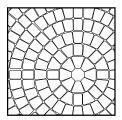






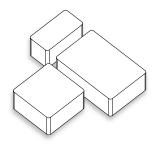












Features:

- Three-piece system
- Smooth top, radius edge
- No auto spacers, zero joint
- Suitable for vehicular applications
- Extremely versatile endless designs
- Circle kits available

Sizes/packaging:

- 4.62" W x 2.31" D x 2.375" H
- 4.62" W x 4.62" D x 2.375" H
- 7" W x 4.62" D x 2.375" H
- Available by pallet or band

Refer to actual product samples when making color selection.





beechwood brown/charcoal/buff





rosewood red/charcoal

antique copper red/charcoal/buff



Natural-look sealers help keep pavers looking like the day they were installed. Wet-look sealers dramatically enhance the color and look of pavers and landscape tiles.

protect your investment

Professional grade sands, cleaners and sealers help maintain your patio, pathway or drive's beauty indefinitely.





Choose a joint sand that stands up to the damaging effects of freeze-thaw, erosion, weeds and insects.

Choose the right joint sand the first time

Your paver project represents an investment in your home and the time you spend outdoors. Choose a high-quality polymeric joint sand to protect your investment and minimize your time spent on maintenance. Unlike conventional sands, polymeric sand remains in place, resisting erosion caused by repeated sweeping, wind, rain and even power washing.

Eliminate grass and weeds

Weeds and grasses will take root anywhere they can, including your new patio if not sanded properly. Polymeric sand creates an impenetrable sand joint and represents the best defense available against unwanted vegetation.

Insect protection

Without the proper protection, ants will take up residence in the spaces between pavers. Like weed prevention, polymeric sand forms an impenetrable barrier against ant and insect tunneling.

Like any decorative exterior surface, pavers and landscape tiles aren't immune to the effects of time and use.

Keep your investment clean and beautiful

BBQ grease, motor oil, suntan lotion, fertilizer granules, bird droppings, leaf stains, paint and tire marks conspire to dull the beauty of decorative pavement. Sealing products are the optimal prevention against discoloration caused by weathering, UV rays and salt. Over time, the corrosive forces of nature can take a toll on pavers. Applying a protectant slows the march of time.

Make surfaces easier to clean


The time and effort required for regular cleaning or preparing to entertain is dramatically reduced if your pavement is protected. Sealers are the ultimate protection against oil and other stains.

Choose your look

You can choose the look of your patio, path or drive by the product used to protect its surface. A wet-look or semi-gloss sealer enhances color while matte or natural-look sealers preserve its original appearance. No matter what look you choose, sealing is the essential final step in your project.









vintage 6 wall

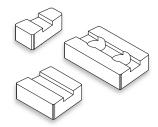
Features:

- Three-piece system (set)
- Tumbled/aged appearance
- Vertical freestanding or retaining walls
- · Builds 8' radius without cutting
- Matching cap, end and corner blocks
- Bluestone available Spring 2017

Refer to actual product samples when making color selection.

Sizes/packaging:

- 6" W x 10" D x 6" H (small)
- 12" W x 10" D x 6" H (medium)
- 18" W x 10" D x 6" H (large)
- Small + medium + large = set (1.5 sq. ft.)
- 4 layers per pallet, 4 sets per layer












santa fe gray/sandstone/brown




desert buff light buff





vintage 4 and 8 walls



Features:

- · Three-piece system, build separately or together
- Tumbled/aged appearance
- Vertical freestanding or retaining walls
- Builds 8' radius without cutting
- Matching cap, end and corner blocks

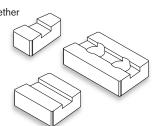
Sizes/packaging:

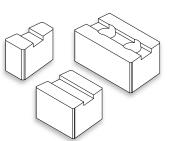
Vintage 4: (small + medium = set)

- 6" W x 10" D x 8" H (small)
- 12" W x 10" D x 8" H (medium)
- 18" W x 10" D x 8" H (large)
- 0.5 sq. ft. per set, 0.5 sq. ft. per large

Vintage 8: (small + medium = set)

- 6" W x 10" D x 4" H (small)
- 12" W x 10" D x 4" H (medium)
- 18" W x 10" D x 4" H (large)
- 1.0 sq. ft. per set, 1.0 sq. ft. per large









bluestone gray/brown/charcoal



desert sandstone/blush/brown



santa fe gray/sandstone/brown





Refer to actual product samples when making color selection.

lakeland and riverland walls

Features:

- Tumbled/aged appearance
- Vertical, freestanding or retaining walls and features
- Extremely versatile 3 block system
- · Lakeland builds straight walls,
- Riverland builds 8' radius without cutting
- · Available by pallet

Sizes/packaging:

Lakeland:

- 4" W x 8" D x 4" H (small)
- 8" W x 8" D x 4" H (medium)
- 12" W x 8" D x 4" H (large)
- Small + Med. = 0.33 sq. ft./set, 4 layers, 20 sets per layer
- Large = 0.33 sq. ft., 4 layers,
 20 units per layer (Onyx available non-tumbled)

Riverland:

- 8" W x 8" D x 4" H (small)
- 12" W x 8" D x 4" H (medium)
- 16" W x 8" D x 4" H (large)
- 1.0 sq. ft./set
- 6 layers, 5 sets per layer



Lakeland builds straight freestanding walls











onyx dark/charcoal



santa fe gray/sandstone/brown



bluestone gray/brown/charcoal



desert sandstone/blush/brown





Refer to actual product samples when making color selection.

classic 8 chiseled face wall

Features:

- The look of handcrafted stone
- Efficient to build, one-unit system
- Lowest unit weight per sq. ft.
- Strong and versatile
- Matching base and corner blocks
- 0.5" setback/course

Sizes/packaging:

- 18" W x 12" D x 8" H
- 1.0 sq. ft., 80 lbs. ea.
- 2 layers, 12 units per layer
- · Available by pallet








bluestone gray/brown/charcoal



santa fe gray/sandstone/brown







classic colonial 6 and 8 walls

Features:

- Multi-unit appearance, rustic face
- Efficient to build
- Lowest unit weight per sq. ft.
- Strong and versatile
- Matching base, corner and half blocks


Sizes/packaging:

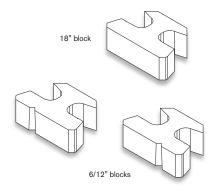
Classic Colonial 6:

- 18" W x 12" D x 8" H
- 0.75 sq. ft., 60 lbs. ea.
- 0.75" set back
- 3 layers, 12 units per layer
- Available by pallet or layer
- 18" and 6/12" on separate pallets

Classic Colonial 8:

- 18" W x 12" D x 8" H
- 1.0 sq. ft., 80 lbs. ea.
- 1.0" set back
- 2 layers, 12 units per layer
- In Sandstone/Brown only







bluestone gray/brown/charcoal



santa fe gray/sandstone/brown





sandstone/brown

4" Universal Cap Block


- Split face two sides
- 4" H x 18" W x 10.5" D
- Trapezoid design
- 0.5 sq. ft., 54 lbs. ea.
- 4 layers, 9 units per layer
- In colors shown on right
- Available by pallet or layer







classic 6 and 8 walls





brown



santa fe gray/sandstone/brown



sandstone



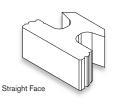
bluestone gray/brown/charcoal

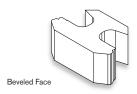


charcoal



sandstone brown sandstone/brown





Features:

- Straight or beveled face options
- Efficient to build, one-unit system
- Lowest unit weight per sq. ft.
- · Strong and versatile
- Matching base, corner and half blocks
- Matching split face cap block
- Available by pallet

Sizes/packaging:

Classic 6:

- 18" W x 12" D x 6" H
- 0.75 sq. ft., 60 lbs. ea.
- 0.75" set back
- 3 layers, 12 units per layer
- In colors shown except Brown

Classic 8:

- 18" W x 12" D x 6" H
- 1.0 sq. ft., 80 lbs. ea.
- 1.0" set back
- 2 layers, 12 units per layer
- In Sandstone/Brown, Brown, Gray, and Sandstone



gray

64 country manor wall

Features:

- Three-piece, vertical system
- Trapiziodal design
- Split face/tumbled
- Drystack/pin connection method
- Strong and versatile
- Use Vintage or Lakeland for cap

Sizes/packaging

- 6" H x 6" W x 10" D
- 6" H x 12" W x 10" D
- 6" H x 16" W x 10" D
- 3" H x 12" W x 11" D (cap)
- Available by pallet (24 sets)






beechwood brown/charcoal/buff



santa fe gray/sandstone/brown



bluestone gray/brown/charcoal





Refer to actual product samples when making color selection

stonegate country manor



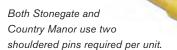


Features:

- Three-piece, vertical system
- Smooth/tumbled
- Trapiziodal design
- Drystack/pin connection method
- Strong and versatile
- Use Vintage or Lakeland for cap

Sizes/packaging

- 6" H x 6" W x 10" D
- 6" H x 12" W x 10" D
- 6" H x 16" W x 10" D
- 3" H x 12" W x 11" D (cap)
- Available by pallet (24 sets)





beechwood brown/charcoal/buff



santa fe gray/sandstone/brown



bluestone gray/brown/charcoal

66 compac and standard walls

Features:

- Strong, structural retaining wall system
- · Compac and Standard available in split face, Compac also available in Hewnstone molded face option (special order)
- Drystack/pin connection method
- Use Rockwood Universal cap

Sizes/packaging

- 8" H x 18" W x 12" D
- 78 lbs.
- 8" H x 18" W x 9" D (corner)
- 100 lbs.
- · Available by pallet





brown (not available in Standard)



sandstone










recon wall




Recon walls recreate the look, size and durability of massive natural stone and the long-term performance of a fully engineered structural wall.

Features and sizes:

- 16" H x 48" W face
- 24" to 84" depths
- 50 unique blocks
- Tongue-and-groove connection Two face texture choices
- Matching cap and corner blocks
- Color stain is applied after construction







weathered edge face



le sueur county limestone face





The kitchen is a collection of granite-topped cabinets for backyard baking, grilling, dining and entertaining. Elegant, functional and affordable, these quality components and cabinets are ready to assemble in any configuration you can imagine.

necessories outdoor living kits





Affordable luxury

The Kitchen by Necessories is beautiful and functional, turning backyards into attractive and enjoyable outdoor living spaces. These cabinets come ready to assemble making them easier to install and more affordable than typical masonry structures.

Easy to build

The Kitchen is a series of individual cabinet kits that come complete with everything needed to build, including precut block and granite tops sized to fit, reinforcements, adhesive, and easy-to-read, step-by-step instructions. Depending on the complexity, most kitchens can be built in a day or less.

Expand anytime

Build your Kitchen all at once or add new features over time. Because of its modularity, expanding your outdoor cooking and entertaining space is easy to do at any time.

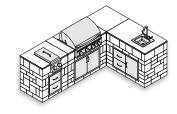
Standard features

- Easy-to-read, step-by-step instructions
- Rockwood's multi-piece tumbled Lakeland block
- Premium stainless steel grills and components
- High-grade 3cm granite tops
- Concrete precut and reinforcements sized to fit
- · VOC-compliant adhesive and gloves

Earthy colors

The Kitchen features Rockwood Retaining Walls' multi-piece, tumbled Lakeland wall block. Its linear design and aged appearance fit well in landscapes of any style or decor.

www.outdoorlivingkits.com





Beautiful, solid granite tops...


Granite is an igneous rock formed billions of years ago when magma cooled deep beneath the earth's crust. Nearly as durable as diamond, granite owes its density and hardness to its origins – solidified under extreme pressure deep within the earth. Granite is as durable as it is beautiful; it's not affected by extremes in temperature and under normal conditions, resists etching by knives, household acids and kitchenware.

Besides its beauty, granite is...

- Sanitary when sealed, granite does not harbor bacteria
- Highly resistant to burning or charring from hot pans, appliances, utensils etc.
- 100% natural and non-toxic
- Easily cleaned

Earthy, natural cabinet colors...

The Kitchen features Rockwood Retaining Walls' multi-piece, tumbled Lakeland and Riverland wall systems. Their earthy color variations and aged appearance enhance the architectural style of any home. All Kitchen cabinets are available in four color choices.



viscon white granite



black pearl granite



beechwood brown/charcoal/buff



desert sandstone/blush/brown



bluestone gray/brown/charcoal



santa fe gray/sandstone/brown

necessories outdoor living kits





Premium grills, ovens and kitchen components...

The Kitchen features Summerset Professional Grills and stainless steel components. Their commitment to quality is reflected in the craftsmanship of their products that are backed by the strongest warranty in the industry.

Made with crazy-good stainless steel...

The Kitchen grills and cabinet components are subject to constant use, and the damaging effects of time and Mother Nature. For these reasons, Kitchen grills and components use high-grade stainless steel for reliability and durability. These professional series grills are designed and built with performance, ease of use and total customer satisfaction in mind. With proper care and maintenance, they can last indefinitely.

The real strength comes from #443 stainless steel. Grade #443 stainless steel is an alloy high in titanium and chromium (making it magnetic), yet very low in carbon. High quality stainless steel was formally perceived as non-magnetic, but since the origin of #443 that is no longer true. Compared to other grades of stainless steel, #443 expands less when heated - meaning less stress, warping and corrosion - making it the choice for use throughout the Summerset Professional Grill Series.

Grade #304 is one of the most widely used grades of stainless steel. Its durability and beauty make it the preferred grade in the market. #304 is a non-magnetic alloy high in chromium and nickel with some carbon. It is used in the drawers, doors and sinks, along with the cooking grids and racks, because it will last like no other.

There are stainless steels you won't find in any of our products...

Grades #201 and #202 stainless steel are comprised of nickel with magnesium or nitrogen. These alloys were created to reduce costs; they are not magnetic, nor stand up to the elements as well as grades #304 or #443. Commonly used in grills and appliances of lesser quality, #201 and #202 are more likely to experience corrosion when subject to high temperatures.

Backed by some serious warranties...

Grills

Limited lifetime warranty on construction and manufacturer defects. Limited lifetime warranty on frame and housing. Limited lifetime warranty on cooking grates, burners and valves. One year warranty on all other parts, components, and electrical.

Components

Limited lifetime warranty on construction, workmanship and materials for all stainless steel components, including doors, drawers, ice chests, beverage centers, sinks and grill liners.

Granite/Concrete


All Kitchen cabinets come with a limited lifetime warranty on the granite and concrete against material defect.

Note: Summerset warranty does not cover commercial or rental applications. It does not cover discoloration, surface rust, corrosion, or oxidation, which may occur due to harsh environments, chemicals or overheating. Warranty does not cover damage resulting from improper installation, abuse, alterations, misuse, or improper care. All warranties are subject to manufacturer review. Warranty covers replacement parts only. It does not cover labor or labor related charges. Registration form for appliances must be submitted within 30 days of purchase date to validate the above warranty. For complete warranties, visit us online at www.outdoorlivingkits.com










- #443 stainless steel construction
- Push-to-turn knob ignition
- 12,000 Btu/hr #304 stainless steel burners
- 15,000 Btu/hr infrared back burner
- Double-lined hood assures optimal airflow
- 8mm cooking grates won't warp or rust
- Easy-clean briquette system for even heat
- 30" double stainless doors
- Choice of granite and cabinet color
- Deluxe Rotisserie (optional) #304 stainless steel, heavy-duty motor and 25 lb. capacity

40" Sizzler Grill Cabinet Kit

- 5 main burners
- 875 sq. in. cooking surface

32" Sizzler Grill Cabinet Kit

- 4 main burners
- 740 sq. in. cooking surface





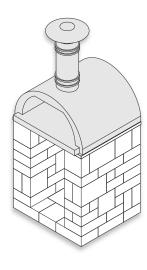
This beautiful stand-alone wood-fired outdoor oven is sure to be enjoyed for its ease of use and ability to bake delicious entrees, breads, desserts and pizzas in minutes.

Outdoor Oven

- 32" W x 30" D x 40" H
- 24" x 24" cooking surface
- · Handcrafted in Sicily
- #304 stainless steel construction
- Reinforced, stainless steel chimney pipe
- · Stainless steel wood caddy
- Stainless steel door & beechwood handle
- Thermometer
- Color: Hammered copper

Woodbox/Stand Kit

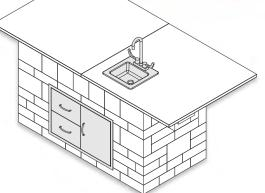
- 16" W x 16" D x 32" H opening
- · Choice of granite and cabinet color





The **Island Cabinet Kit** is the centerpiece of your outdoor kitchen. It's large enough to seat six adults and has over 28 square feet of surface for prep, dining and entertaining. The center storage area comes with two stainless steel drawers and a single door.

- Two easy-glide stainless steel drawers and magnetic close door
- Choice of granite and cabinet color
- Optional 15" stainless sink and faucet





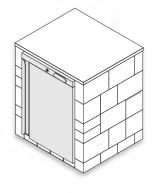


Refrigerator Cabinet Kit

- 24" W x 24" D x 36" H opening
- · Choice of granite and cabinet color

Refrigerator (optional)

- UL Certified for outdoor use
- #304 stainless steel construction
- 5.5 cu. ft. capacity
- Reversible door with lock and key
- · Digital temperature display





Standard features


- Easy-to-read, step-by-step instructions
- Rockwood's multipiece Lakeland/Riverland block
- Solid granite tops in two color choices
- Concrete precut and sized to fit
- VOC-compliant adhesive and gloves



Side Burner Cabinet Kit


Combine the comfort of an indoor kitchen range with all the benefits of being outside. Specially designed for performance and function, Summerset's double side burner is the perfect addition to your outdoor kitchen.

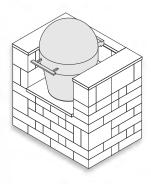
- #304 stainless steel construction
- Push-to-turn knob ignition
- Two easy-glide stainless steel drawers
- 30,000 Btu/hr solid brass burners
- 19.5" x 10.5" cooking surface
- Choice of granite and cabinet color





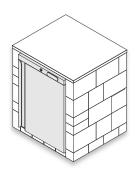






Smoker Cabinet Kit

- 24" W x 24" D opening for your smoker
- · Choice of granite and cabinet color
- Smoker not included or available

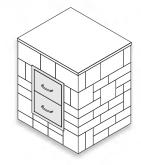


Trash Drawer Cabinet Kit

- #304 stainless steel construction
- Easy-glide pullout drawer
- Accommodates a 12 gallon trash can
- Choice of granite and cabinet color

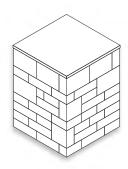
Storage Cabinet Kit

• Two easy-glide stainless steel drawers



Corner Cabinet Kit

• Creates L-shaped kitchen designs

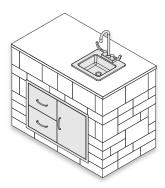




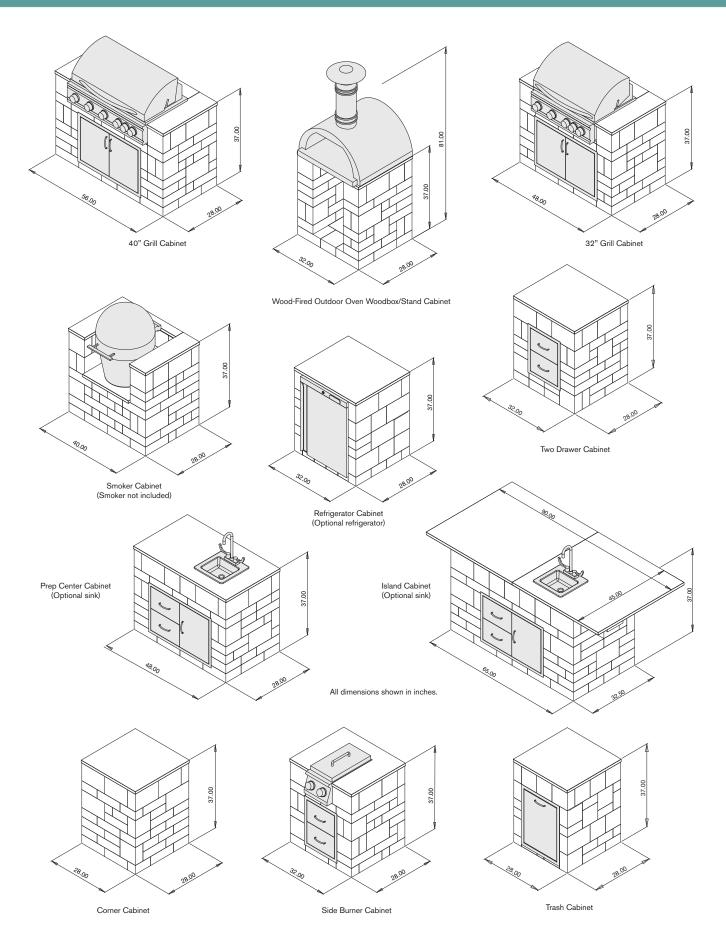
Prep Center Cabinet Kit

With over 9 sq. ft. of surface, the Prep Center Cabinet will be appreciated for its generous workspace. Build it with the optional sink, and it will make your outdoor kitchen truly complete.

- Two easy-glide stainless steel drawers and magnetic close door
- Choice of granite and cabinet color
- Optional 15" stainless sink and faucet









Affordable luxury

Necessories are both beautiful and functional, turning backyards into attractive and enjoyable outdoor living spaces. Also, Necessories come ready-to-assemble with everything needed to build, making them easier to install and more affordable than typical masonry structures.

Easy to build

Each Necessories Outdoor Living Kit comes complete with everything you need to build, including precut block sized to fit, reinforcements, adhesive, and easy-to-read, step-by-step instructions. Most kits can be built by two people in an afternoon, or less.

Expand anytime

You can build your project all at once or add new features over time. Because of Necessories' modularity, expanding your outdoor living space is easy to do whenever you are ready.

Earthy colors

Necessories kits feature Rockwood Retaining Walls' multi-piece, tumbled Lakeland and Riverland wall systems and are available in Beechwood, Bluestone, Desert, and Santa Fe colors. Necessories mantels, tops and caps are cast from Indiana limestone originals and have smooth, honed surfaces with hand-chiseled edges.



beechwood brown/charcoal/buff



santa fe gray/sandstone/brown



bluestone gray/brown/charcoal



desert sandstone/blush/brown







www.outdoorlivingkits.com



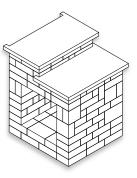
grand fireplace kit



The **Grand Fireplace Kit** is the perfect centerpiece for your outdoor living room. Its appeal comes from its large profile, universal design and aged appearance. Includes Fmi's Tuscan 36" stainless steel, wood-burning insert, log rack and spark curtain. Adaptable for natural or LP gas.

Features:

- 4' stainless stovepipe chimney
- Spark suppressor cap
- Gas burner log set (optional)
- Optional Grand Wood Box Kit available left or right side
- Optional Grand Hearth Kit





The clean lines and simple profile of the **Contemporary Fireplace Kit** create a backyard centerpiece perfect for homes with sophisticated style. The ventless, stainless steel insert features electronic ignition, glass wind screen and glass bead fire bed.

Features:

- · FireGear stainless steel gas insert
- 43,000+ Btu/hr, natural gas or LP
- Electronic ignition
- · Stainless steel access door
- Optional Hearth Kit

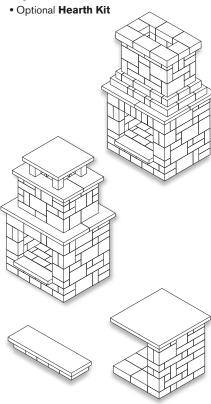


The **Compact** and **Colonial Fireplace Kits** are ideal for smaller backyards and patios. Each kit comes complete with 2.25" thick firebrick, ensuring durability and enhancing the overall appearance.

Popular for their affordability and smaller footprints, these fireplaces will generate warm accolades from family and guests for years to come.

Features:

- 2.25" fire brick
- Optional Woodbox Kit available left or right side

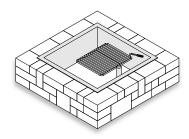












No matter the locale, there will be cool evenings to enjoy the warmth of a backyard fire. A Necessories **Fire Ring** adds charm to any backyard design. Because they're built with high-quality Rockwood block and a U.S. Park Service grade steel insert, they will last indefinitely.

Victorian Fire Pit Kit:

- Four-piece, heavy gauge, solid steel insert protects block
- Optional Swivel Cooking Grate




Designed for slab, paver or gravel bases, the **Grand Gas Fire Ring Kit** has both style and convenience. Because it's smokeless and ashless, it's an ideal alternative for properties with open burning considerations and restrictions.

Grand Gas Fire Ring Kit:

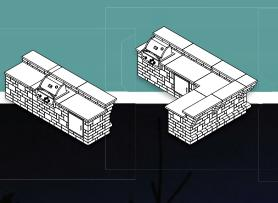
- 65,000 max Btu/hr
- Natural gas or LP
- #304 stainless steel construction
- All connections and fittings
- 50 lbs. lava rock
- Optional Indiana Limestone colored cap
- Optional Grand Canyon gas log set

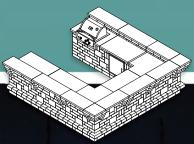












The Grand Island Bar Series is modular, making it easy to design and build large kitchen and entertainment areas.



Includes Summerset Sizzler 32" natural gas or LP grill





For outdoor living enthusiasts who love cooking and entertaining, the **Grand Island Bar/Grill Series** is a wonderful addition to your home's backyard.

a) Grand Island Bar 8' Kit

b) Grand Island Bar/Grill with Storage Kit

- Summerset Sizzler 32" grill
- · Stainless steel door

c) Grand Island Bar/Grill with Refrigerator Opening Kit

- Summerset Sizzler 32" grill
- · Stainless steel door

d) Grill Surround Kit

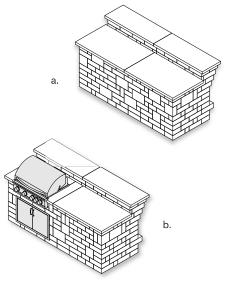
- · For standing grills
- 60" opening

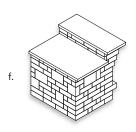
e) Corner Return Kit

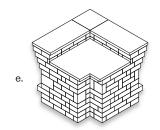
• Makes L-shaped bar/grill

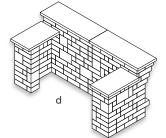
f) Bar Section 4' Kit

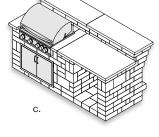
· Left or right facing









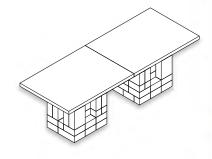


Every outdoor dining and living room should include functional and attractive furniture.

The Necessories **Dining Table** is easy to maintain, will never blow away in a storm and will outlast all others. The Necessories table fits easily into any outdoor dining room design.

Dining Table Kit

- 36" W x 96" D (top)
- 30" tall, dining chair height
- Seats eight easily



No patio is complete without a place for guests to enjoy tasty hors d'oeuvres, cool drinks, and conversation.

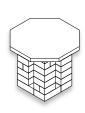
These stylish **Pub and Bistro Tables** are the perfect size for enjoying a cold drink and summertime snacks. The hand-chiseled 36" octagon top adds a distinctive look to any outdoor living room.

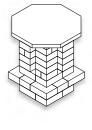
Bistro Table Kit

• 30" height

Pub Table Kit

• 42" height





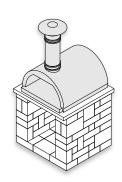




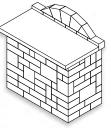


This beautiful stand-alone wood-fired **Outdoor Oven** is sure to be enjoyed for its ease-of-use and ability to bake delicious entrées, desserts and pizzas in minutes.

- 24" x 24" cooking surface
- · Handcrafted in Sicily
- #304 stainless steel construction
- Color: Hammered Copper
- Optional Woodbox/Stand Kit









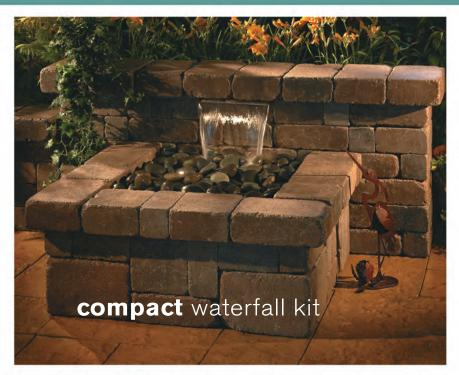
Waterfall kits are easy to build and essentially maintenance-free. These above-ground designs are ideal when in-ground ponds and waterfalls are not suitable. Waterfall kits include all plumbing/connections. Catch basin stones not included.

Grand Waterfall Kit

- 1,350 gph mag drive pump
- 48" half-round basin
- 23" stainless steel spillway
- Optional LED light kit

Compact Waterfall Kit

- 850 gph mag drive pump
- 26" square basin
- 11" stainless steel spillway
- Optional LED light kit









Pillars can be added to **Seat Walls** or built as a freestanding landscape feature, such as a property marker or light base.

a. 20" Pillar Kit

• 2.25" H chiseled cap (optional 3.5" H cap)

b. 20" Pillar with Glass Kit (lights not included)

- Pittsburgh Corning Premiere 8" glass block
- 2.25" H chiseled cap (optional 3.5" H cap)

c. 24" Pillar Kit

• 2.25" H chiseled cap (optional 3.5" H cap)


d. Lakeland Seat Wall Kit

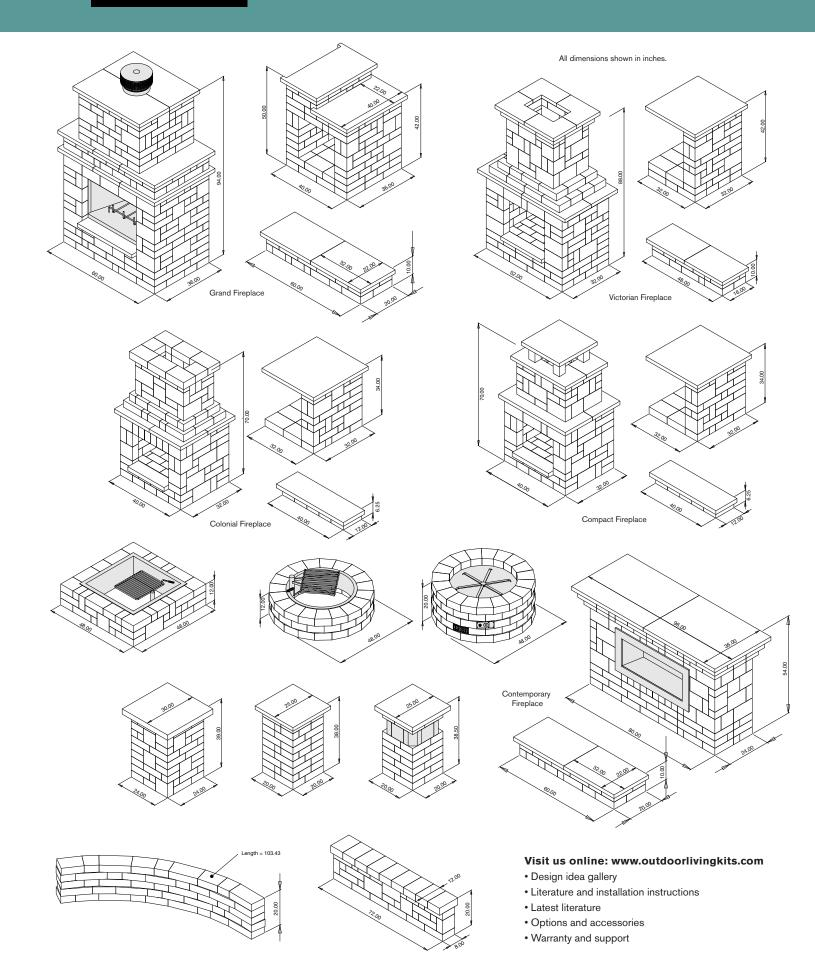
- Creates a 6' straight wall
- Optional chiseled cap

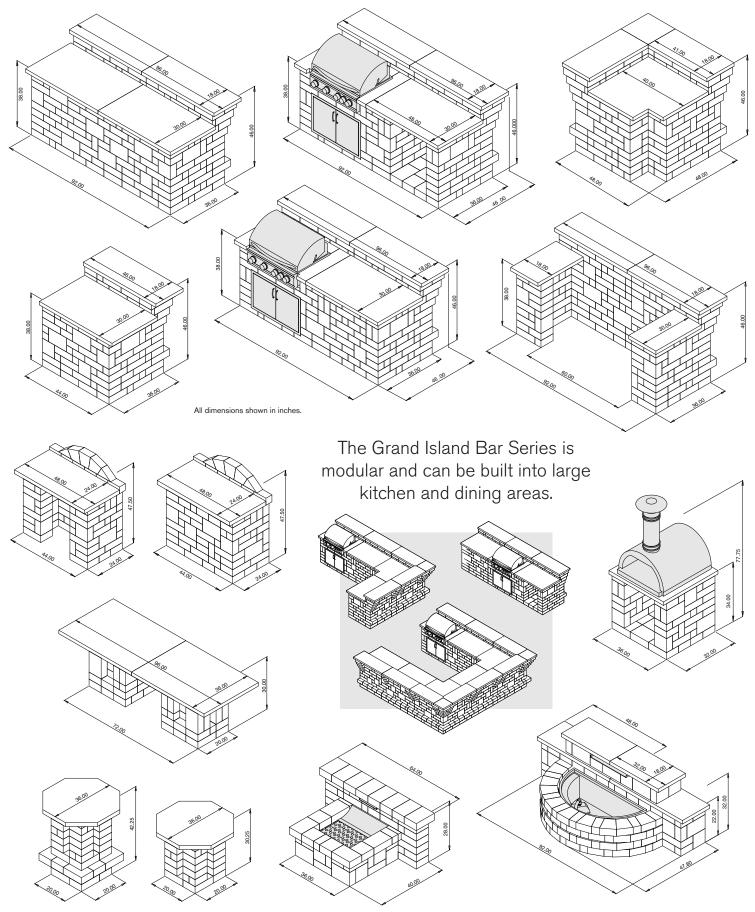
e. Riverland Seat Wall Kit

- Creates an 8' radius wall
- Optional chiseled cap













Features:

- Deep splits and detailed grain top and sides
- Ages like real wood but never rots or warps
- In Espresso, Cedar

Sizes/packaging:

- 5.75" H x 48" W x 18" D
- 450 lbs., 4 per pallet





steps and treads




Features:

- The look of handcrafted limestone
- Two styles; chiseled face/smooth top or chiseled three sides/rough top

Sizes/packaging:

- 5.75" H x 48" W x 18" D
- 450 lbs., 4 per pallet





Features:

- Split face, smooth top and sides
- Available in Bluestone, Sandstone, Sandstone/Brown, Santa Fe, Gray

Sizes/packaging:

- 6" H x 16" W x 16" D
- 4 layers per pallet, 6 per layer







caps and tops







indiana limestone

bluestone



Features:

- The look of handcrafted limestone
- Hewn top and chiseled sides
- Designed for pillars, seat/retaining walls

Sizes/packaging:

Pillar Caps:

- 25" W x 25" D x 2.25" H
- 25" W x 25" D x 3.5" H
- 30" W x 30" D x 2.25" H
- 30" W x 30" D x 3.5" H
- Chiseled four sides
- 6 per pallet

Straight Seat Wall Caps:

- 24" W x 12" D x 2.25" H
- 24" W x 14" D x 2.25" H
- · Chiseled front/back or three sides
- 15 per pallet

Radius Seat Wall Caps:

- 18.75" W x 12" D x 2.25" H
- 19" W x 14" D x 2.25" H
- 8' radius, chiseled front/back
- 15 per pallet

Refer to actual product samples when making color selection.








Features:

- Strong, wet cast reproductions of handcrafted slate or travertine originals
- Full radius front, detailed top

Sizes/packaging:

- 14" W x 14" D x 1.5" H (Slate)
- 25 lbs., 24 per pallet
- 12" W x 24" D x 2" H (Travertine)
- 43 lbs., 20 per pallet





bullnose and coping





Features:

- Designed for treads, coping, seat walls and accents
- Full radius front, smooth top/sides
- Available in colors shown plus Brown, Charcoal, Onyx (NEW)
- Available tumbled

Sizes/packaging:

- 2.375" H x 6" W x 12" D
- 13 lbs.
- 3 layers per pallet, 48 per layer
- Available by pallet or layer

Refer to actual product samples when making color selection.



sierra gray

desert buff







antique brown beechwood

edgers

Tumbled Granite Edger

- 12" W x 4" D x 4" H
- 16 lbs., available by pallet (160)

Classic Edge®

- T-lock design helps to prevent frost heave
- 10" W x 2.75" D x 4" H
- 9 lbs., available by pallet (192)

Bullet Edger

- 12.25" W H x 4" D x 4" H
- 14 lbs., available by pallet (180)







Bullet Edgers

charcoal

carmel

buff

beechwood

rosewood

brown




brown


sandstone

gray

charcoal


red/black







stepping stones











Stepping Stones:

- Strong, wet cast reproductions of handcrafted limestone originals
- 1.75" H, average 3.75 sq. ft. ea.
- Four unique shapes, chiseled edge
- Available by pallet (5 sets of 4)





Corporate Office:

7200 Broadway Ave N Rochester, MN 55906 Phone: 507-288-8850 Fax: 507-288-3810

W6558 Hwy 33 Juneau, WI 53039 Phone: 920-386-3333

N14665 Dickerson Ave. Thorp, WI 54771 Phone: 715-669-5552

3535 Bluff Drive Jordan, MN 55352 Phone: 952-492-3636

www.rochestercp.com

©Copyright 2017. All Rights Reserved. All trademarks and registered trademarks are the property of their respective owners. Rockwood Retaining Walls products are made worldwide under license from Rockwood Retaining Walls, Inc. US and international patents issued and pending. The information presented here has been prepared for the benefit of customers interested in Rochester Concrete Products, it was reviewed carefully prior to publication. Rochester Concrete Products assumes no liability for its accuracy or completeness. Final determination of the suitability of any information or material for the use contemplated, or for its manner of use, is the sole responsibility of the user. PROPOSITION 65 WARNINGS: These Products, the fuel used in this Products and other wood and charcoal burning appliances, and the combustion products of such fuels contain chemicals known to the State of California to cause cancer, or birth defects or other reproductive harm. 117











